

Learning Beyond Walls

District Mission:

LCSD Challenges students to reach their fullest potential through personal, engaged and rigorous learning in the classroom and beyond.

Board Priorities:

Ensure all students stay on or above grade level each year and graduate prepared to successfully implement a plan for college or career.

Every day, we are college or career ready.

Provide all students with engaging learning opportunities.

Rigor and engagement are everywhere.

Create a space that is safe, inclusive and welcoming for all.

Diversity and culture make us better.

Plan and execute the capital and human capital investments that will make our district better.

We plan for the future.

Lake County School District Board of Education Sept. 23, 2024 5:30 pm Special Meeting Location: District Office-Room 11 & via Zoom

- 1. 5:30 Call to order
- 2. 5:31 Pledge of Allegiance
- 3. 5:32 Roll Call
- 4. 5:33 Preview Agenda
- 5. 5:34 Public Participation

Members of the public who wish to address the board on non-agenda items are welcome to do so at this time. Please sign up with board secretary. We ask you to please observe the following guidelines:

- Confine your comments to matters that are germane to the business of the School District.
- Recognize that students often attend or view our meetings. Speaker's remarks, therefore, should be suitable for an audience that includes kindergarten through twelfth grade students.
- Understand that the board cannot discuss specific personnel matters or specific students in a public forum.
- 6. 5:40 Action Item
 - a. Appointment of School Board Members-Kerry Charles and Melissa Earley
 - i. Oath of Office
 - ii. Confidentiality Affidavit
 - b. Election of board officers as needed
 - c. Appointment of District Accountability and Finance Committee members
- 7. 6:00 Discussion Items
 - a. Head Start and Early Head Start Base Application Reduction to Enrollment
 - b. Seal of Climate Literacy-Nicci Condon and Mona Cloys
 - c. Environmental Field Trip-Nicci Condon
 - d. Board committee appointments
 - e. Old District Office-Homeless Shelter
- 8. 6:45 Fiscal Updates
- 9. 7:00 Oversight Calendar
 - a. Safety Update
 - b. State Assessments/SPF's/Accreditation of School/District
- 10. 7:30 Action Item
 - a. Resolution NO. 25-09 Accreditation of School/District
- 11. Agenda Planning
- 12. The Board will vote to convene in executive session as follows:
 - a. Pursuant to C.R.S. 24-6-402(4)(a) for the purpose of discussing the sale of real property that has been declared surplus and in which no member of the board has a personal interest;
 - b. pursuant to C.R.S. 24-6-402(4)(b) for the purpose of conferencing with the board's attorney to receive legal advice regarding the board's rights and obligations for the sale of district property;
 - c. pursuant to C.R.S. 24-6-402(4)(e)(I) for the purpose of determining positions relative to matters that may be subject to negotiations, developing strategy for negotiations, and instructing negotiators in connection with the potential sale of district property.
- 13. Resume Special Meeting
- 14. Informational Item
 - a. Head Start Report
- 15. Adjourn

A few welcoming notes:

The board's meeting time is dedicated to its strategic mission and top priorities. • The "consent agenda" has items which have either been discussed prior or are highly routine. By not discussing these issues, we are able to spend time on our most important priorities. • "Public participation" is an opportunity to present brief comments or pose questions to the board for consideration or follow-up. Time limits are 3 minutes for individual speakers if fewer than 20 individuals have signed up to speak; 2 minutes' limit and 5 minutes for groups of 20 signed up; and 1 minute for individual and 3 minutes for groups if more than 30 have signed up to speak. Please see Board Policy GP-14 (Governance Process) for the full policy). The boundaries are designed to help keep the strategic meeting focused and in no way limits conversations beyond the board meeting. • Your insights are needed and welcomed and the board encourages you to request a meeting with any board member, should you have something to discuss. • If you are interested in helping the district's achievement effort, please talk with any member of the leadership team or call the district office at 719-486-6800. Opportunities abound. Your participation is highly desired.



Learning Beyond Walls

16. Upcoming meeting or event:

- a. Oct. 14, 2024 Regular Meeting @ 5:30 pm @ District Office/Zoom
- b. Oct. 24, 2024 Work Session/BOE Retreat @ 5:30 pm @ District Office/Zoom
- c. Oct. 25, 2024 Work Session/BOE Retreat @ 9:00 am @ District Office/Zoom
- d. Oct. 28, 2024 Work Session @ 5:30 pm @ District Office/Zoom
- e. Nov. 11, 2024 Regular Meeting @ :30 pm @ District Office/Zoom

Estimated duration of meeting is 2.5 to 3 hours **Updated 9/20/2024

A few welcoming notes:

The board's meeting time is dedicated to its strategic mission and top priorities. • The "consent agenda" has items which have either been discussed prior or are highly routine. By not discussing these issues, we are able to spend time on our most important priorities. • "Public participation" is an opportunity to present brief comments or pose questions to the board for consideration or follow-up. Time limits are 3 minutes for individual speakers if fewer than 20 individuals have signed up to speak; 2 minutes' limit and 5 minutes for groups of 20 signed up; and 1 minute for individual and 3 minutes for groups if more than 30 have signed up to speak. Please see Board Policy GP-14 (Governance Process) for the full policy). The boundaries are designed to help keep the strategic meeting focused and in no way limits conversations beyond the board meeting. • Your insights are needed and welcomed and the board encourages you to request a meeting with any board member, should you have something to discuss. • If you are interested in helping the district's achievement effort, please talk with any member of the leadership team or call the district office at 719-486-6800. Opportunities abound. Your participation is highly desired.



Learning Beyond Walls

Mision del Distrito:

LCSD desafía a los estudiantes a alcanzar su máximo potencial a través del aprendizaje personal, comprometido y riguroso en el aula y más allá.

Prioridades de la junta:

Asegúrese de que todos los estudiantes se mantengan en o por encima del nivel de grado cada año y se gradúen preparados para implementar con éxito un plan para la universidad o una carrera.

Todos los días estamos preparados para la universidad o una carrera.

Brindar a todos los estudiantes oportunidades de aprendizaje interesantes.

El rigor y el compromiso están en todas partes.

Crea un espacio seguro, inclusivo y acogedor para todos.

La diversidad y la cultura nos hacen mejores.

Planificar y ejecutar las inversiones de capital y capital humano que mejorarán nuestro distrito.

Planeamos para el futuro.

Junta de Educación del Distrito Escolar del Condado de Lake 23 de septiembre de 2024 5:30 pm reunión especial Ubicación: Oficina del distrito y via Zoom

- 1. 5:30 Llamada al orden
- 2. 5:31 Juramento a la bandera
- 3. 5:32 Pasar lista
- 4. 5:33 Vista previa de la agenda
- 5. 5:34 Participación pública

Los miembros del público que deseen dirigirse a la junta sobre temas que no estén en la agenda pueden hacerlo en este momento. Regístrese con el secretario de la junta . Le pedimos que observe las siguientes pautas:

- Limite sus comentarios a asuntos relacionados con los negocios del Distrito Escolar.
- Reconozca que los estudiantes a menudo asisten o ven nuestras reuniones. Por lo tanto, los comentarios del orador deben ser adecuados para una audiencia que incluya a estudiantes de jardín de infantes a duodécimo grado.
- Entender que la junta no puede discutir asuntos específicos de personal o estudiantes específicos en un foro público. 6. 5:40 Elemento de acción
 - a. Designación de miembros de la junta escolar: Kerry Charles y Melissa Earley
 - 1. Juramento del cargo
 - 2. Declaración jurada de confidencialidad
 - b. Elección de funcionarios de la junta según sea necesario
 - c. Designación de miembros del Comité de Finanzas y Responsabilidad del Distrito
- 7. 6:00 Puntos de discusión
 - a. Reducción de la inscripción en la solicitud base de Head Start y Early Head Start
 - b. Sello de alfabetización climática: Nicci Condon y Mona Cloys
 - c. Excursión ambiental: Nicci Condon
 - d. Nombramientos de los comités de la junta
 - e. Antigua oficina del distrito: refugio para personas sin hogar
- 8. 6:45 Actualizaciones fiscales
- 9. 7:00 Calendario de supervisión
 - a. Actualización de seguridad
- b. Evaluaciones estatales/SPF/Acreditación de la escuela/distrito
- 10. 7:30 Punto de acción
 - a. Resolución N.º 25-09 Acreditación de la escuela/distrito
- 11. Planificación de la agenda
- 12. La Junta votará para reunirse en sesión ejecutiva de la siguiente manera:

a. De conformidad con C.R.S. 24-6-402(4)(a) con el propósito de discutir la venta de bienes inmuebles que han sido declarados excedentes y en los que ningún miembro de la junta tiene un interés personal;

b. de conformidad con C.R.S. 24-6-402(4)(b) con el propósito de reunirse con el abogado de la junta para recibir asesoramiento legal sobre los derechos y obligaciones de la junta para la venta de la propiedad del distrito;

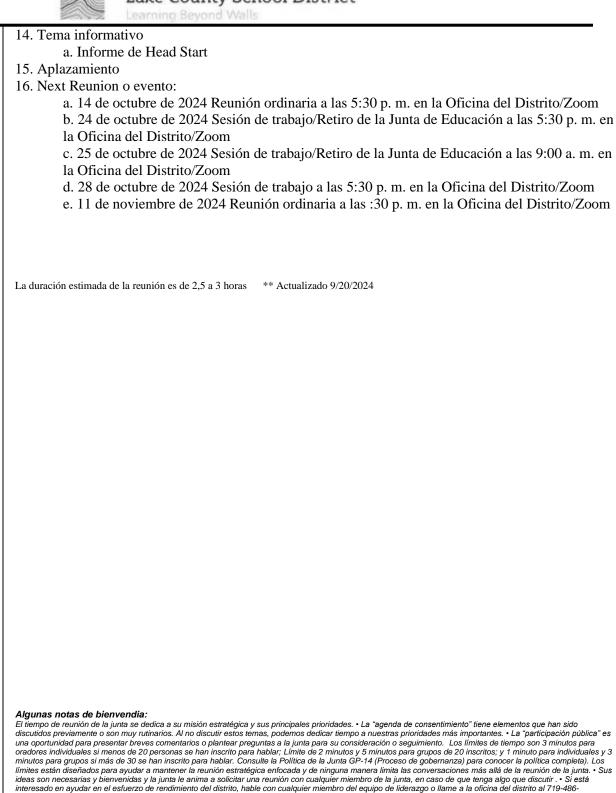
c. de conformidad con C.R.S. 24-6-402(4)(e)(I) con el propósito de determinar posiciones relativas a asuntos que pueden estar sujetos a negociaciones, desarrollar estrategias para las negociaciones e instruir a los negociadores en relación con la posible venta de la propiedad del distrito.

13. Reanudar la reunión especial

A few welcoming notes:

The board's meeting time is dedicated to its strategic mission and top priorities. • The "consent agenda" has items which have either been discussed prior or are highly routine. By not discussing these issues, we are able to spend time on our most important priorities. • "Public participation" is an opportunity to present brief comments or pose questions to the board for consideration or follow-up. Time limits are 3 minutes for individual speakers if fewer than 20 individuals have signed up to speak; 2 minutes' limit and 5 minutes for groups of 20 signed up; and 1 minute for individual and 3 minutes for groups if more than 30 have signed up to speak. Please see Board Policy GP-14 (Governance Process) for the full policy). The boundaries are designed to help keep the strategic meeting focused and in no way limits conversations beyond the board meeting. • Your insights are needed and welcomed and the board encourages you to request a meeting with any board member, should you have something to discuss. • If you are interested in helping the district's achievement effort, please talk with any member of the leadership team or call the district office at 719-486-6800. Opportunities abound. Your participation is highly desired.





A few welcoming notes:

The board's meeting time is dedicated to its strategic mission and top priorities. • The "consent agenda" has items which have either been discussed prior or are highly routine. By not discussing these issues, we are able to spend time on our most important priorities. • "Public participation" is an opportunity to present brief comments or pose questions to the board for consideration or follow-up. Time limits are 3 minutes for individual speakers if fewer than 20 individuals have signed up to speak; 2 minutes' limit and 5 minutes for groups of 20 signed up; and 1 minute for individual and 3 minutes for groups if more than 30 have signed up to speak. Please see Board Policy GP-14 (Governance Process) for the full policy). The boundaries are designed to help keep the strategic meeting focused and in no way limits conversations beyond the board meeting. • Your insights are needed and welcomed and the board encourages you to request a meeting with any board member, should you have something to discuss. • If you are interested in helping the district's achievement effort, please talk with any member of the leadership team or call the district office at 719-486-6800. Opportunities abound. Your participation is highly desired.

6800. Abundan las oportunidades. Su participación es muy deseada d.

OATH OF OFFICE School Board Director

On this 23rd day of September, 2024, I, Kerry Charles, having been duly appointed as a director of the Board of Education, Lake County School District, Colorado, do solemnly swear that I will faithfully perform the duties of the office of school director as required by law and will support the Constitution of the United States, the constitution of the State of Colorado, and the laws made pursuant thereto.

Kerry Charles

The foregoing oath was administered by me, an officer authorized to administer oaths, this 23rd day of September 2024.

Bunny Jean Taylor

<u>Notary Public</u> Title <u>1218 Harrison Dr., Leadville, CO 80461</u> Address

My Commission Expires: June 30, 2026 (Seal)

OATH OF OFFICE School Board Director

On this 23rd day of September, 2024, I, Melissa E. Earley, having been duly appointed as a director of the Board of Education, Lake County School District, Colorado, do solemnly swear that I will faithfully perform the duties of the office of school director as required by law and will support the Constitution of the United States, the constitution of the State of Colorado, and the laws made pursuant thereto.

Melissa E. Earley

The foregoing oath was administered by me, an officer authorized to administer oaths, this 23rd day of September 2024.

Bunny Jean Taylor <u>Notary Public</u> Title <u>1218 Harrison Dr., Leadville, CO 80461</u> Address My Commission Expires: June 30, 2026

<u>My Commission Expires: June 30, 2026</u> (Seal)

AFFIDAVIT

I, Kerry Charles, being first duly sworn, do state and affirm the following:

- 1. I am a member of the Board of Education of Lake County School District.
- 2. I am aware of and will comply with the confidentiality requirements and restrictions applicable to executive sessions of the Board, as described in C.R.S. § 24-6-402.
- 3. I will comply with these confidentiality requirements regardless of whether I participate in executive session in person or electronically in accordance with board policy adopted pursuant to C.R.S. § 22-32-108 (7).

By: _____(Name)

Subscribed and sworn to before me this 23rd day of September 2024, by Kerry Charles Witness my hand and official seal.

By: ______ Bunny Jean Taylor, Notary Public

My commission expires: June 30, 2026.

(Seal)

AFFIDAVIT

I, Melissa E. Earley, being first duly sworn, do state and affirm the following:

- 1. I am a member of the Board of Education of Lake County School District.
- 2. I am aware of and will comply with the confidentiality requirements and restrictions applicable to executive sessions of the Board, as described in C.R.S. § 24-6-402.
- 3. I will comply with these confidentiality requirements regardless of whether I participate in executive session in person or electronically in accordance with board policy adopted pursuant to C.R.S. § 22-32-108 (7).

By: _____(Name)

Subscribed and sworn to before me this 23rd day of September 2024, by Melissa E. Earley. Witness my hand and official seal.

By: ______ Bunny Jean Taylor, Notary Public

My commission expires: June 30, 2026.

(Seal)

Lake County School District 328 West 5th Street Leadville, Colorado 80461 www.lakecountyschools.net

AGENDA COVER MEMO

TO: Board of Education PRESENTER(S): Kate Bartlett & Jim Mulcey MEMO PREPARED BY: INVITED GUESTS: TIME ALLOTTED ON AGENDA: 5 minutes ATTACHMENTS: 0

RE: DAC and Finance Committee Appointments, Action Item

TOPIC SUMMARY

Background: We have been recruiting new members for our standing committees. Because both of these committees are advisory to the Board, we are bringing new member recommendations to the Board for approval.

Topic for Presentation:

District Accountability Committee

Paloma Hammond

Margarita Perea

Finance Committee

Stacy Contreras

Clara Feigelson

Ben Flores



The Center Early Childhood Programs Lake County School District R-1

Phone 719 486-6920 Fax 719 486-3421

Head Start, Colorado Preschool Program, Tuition-Based Preschool and School Age Programs, Services for Children with Special Needs

Head Start Discussion Item for Governing Board

Topic Presentation: Head Start and Early Head Start Base Application Reduction to Enrollment

Background:

The Lake County School District Head Start and Early Head Start baseline application is due November 1, 2024 for a new 5 year period. The baseline application outlines program goals and service and budgets. This application also outlines funded enrollment for both the Head Start and Early Head Start programs.

Topic for Presentation:

The Center would like to propose reducing our Head Start Enrollment from 40 to 30 and our Early Head Start Enrollment from 12 to 9 within this baseline application.

Notes:

- Current funded Head Start enrollment: 40 Head Start, 12 Early Head Start
- Head Start enrollment to date: 29 Head Start, 12 Early Head Start
- Proposed enrollment reduction within baseline application: Head Start 40 to 30; Early Head Start 12 to 9.
- Allows for full enrollment and alleviates burden of recruitment and service provision for EHS
- Guidance received that requested funding could remain the same with a plan of how and where these additional dollars will be used.
- Head Start recently released a new version of the Head Start Performance Standards, The Final Rule. These outline new regulations with regard to wage parity for Head Start staff, updated ERSEA rules, focus on mental health for children, families, and staff, and other updates.

Seal of Climate Literacy

Nicci Condon and Mona Cloys



Why It Matters

- **Preparing for the Future:** Climate change is impacting our community now. The Seal ensures our students are prepared for the green jobs of the future.
- **Building Resilience:** In pursuit of the Seal, students can be introduced to a wide range of green careers paths such as renewable energy, environmental conservation, skilled trades, advocacy, and agriculture.
- **Engaging Students:** Climate literacy helps our community and economy adapt and thrive in the face of environmental challenges. The Seal helps codify these learnings.
- Learning by Doing: The Seal encourages hands-on, real-world learning experiences that resonate with students and make education relevant.
- Leading the Way: By offering the Seal, districts demonstrate a commitment to environmental education and prepare students to be leaders.



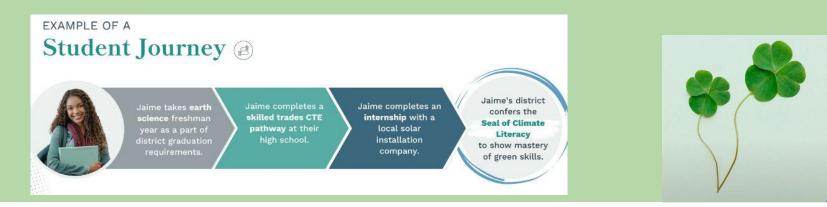
How the Seal Builds Critical Life Skills

- **Critical Thinking:** Students develop the problem-solving skills needed to address complex environmental issues.
- Leadership: The Seal fosters leadership and empowers students to advocate for a sustainable future.
- **College and Career Ready:** The Seal enhances resumes and college applications, signaling a student's commitment to making a difference.



CDE Eligibility Requirements

- **Coursework:** Students must complete two courses, including:
 - HS Science course
 - Climate Literacy course (could include science, civics, health, or art!)
- **Final Experiential Learning Project:** Students must also complete a culminating project that demonstrates their understanding of climate change and their ability to apply that knowledge in a real-world context.



CCHS Eligibility Requirements I Coursework

• Environmental Literacy:

- Demonstrate knowledge and understanding of the environment and the circumstances and conditions affecting it, particularly as relates to air, climate, land, food, energy, water and ecosystems
- Demonstrate knowledge and understanding of society's impact on the natural world
- Investigate and analyze environmental issues, and make accurate conclusions about effective solutions
- Take individual and collective action towards addressing environmental challenges

• Global Awareness:

- Using 21rst century skills to understand global issues
- Learning from and working collaboratively with individuals representing diverse cultures, religions and lifestyles in a spirit of mutual respect and open dialogue in personal, work and community context.
- Understanding other nations and cultures, including the use of non-English languages



CCHS Eligibility Requirements II Final Experiential Learning Projects

• Internship and/or Service Learning Project and/or WFBC CRT:

- Internships Cloud City Community Farm, Cloud City Conservation Center, Leadville Solar, Parkville Water
- Service Learning Projects Cell phone recycling drive, CCHS garden, Community Garden Soil Testing, Citizen Science
- Workforce BootCamp Career Road Trips CSU SPUR, Twin Lakes Dam, Colorado Fire Camp, Climax Molybdenum Mine

• Graduate Portfolio Presentation:

• All students must defend their portfolio of work in order to graduate from CCHS. Those who wish to receive the seal of climate literacy must demonstrate they have met the requirements for the Seal by adding a Seal of Climate Literacy page to their portfolio and presenting to a panel of their peers.



LCHS Eligibility Requirements I Coursework

- Environmental Science
 - NOAA Principle 3: Life on Earth depends on, is shaped by, and affects climate
 - NOAA Principle 6: Human activities are impacting climate systems
 - NOAA Principle 7: Climate change will have consequences on Earth and human lives
 - NGSS HS-LS2-7: Design, evaluate, and refine a solution for reducing the impact of human activities on the environment
 - ★ Take individual and collective action towards addressing environmental challenges
- Biology and/or Earth Science?
- Civics? Art? English?
- CMC Courses?

LCHS Eligibility Requirements II Final Experiential Learning Projects

- Environmental Club (FFROGS) projects:
 - Earth Day Event
 - CO Youth Summit
 - Great School Electrification Challenge
 - River Watch
 - And more! Based on student interest
- Internship Possibilities (work-based, service-based, research-based)
- ICAP Presentation

Thank you!

"You can not get through a single day without having an impact on the world around you. What you do makes a difference, and you have to decide what kind of difference you want to make." - Jane Goodall



Credits

21st Century Interdisciplinary Themes adapted from Partnership for 21st Century Learning, a Network of Battelle for Kids, 9/2019

"The Seal of Climate Literacy." *The Seal of Climate Literacy*, www.sealofclimateliteracy.org/. Accessed 16 Sep. 2024.

Ecology Project International: Baja Desert and Coastal Ecology

Inspire youth with nature and empower them with science, fostering tomorrow's leaders.

Trip Highlights

- Investigate desert ecology
- Explore the marine diversity of Baja's Gulf of Mexico
- Learn about green initiatives at EPI's sustainable campus







Possible Itinerary

Timing: 8-days in Late April 2025

Specific itineraries are crafted for each adventure to perfectly fit group!

Includes:

- Detailed description of all activities
- Daily activity-based packing list
- Fresh, multi-course meals
- Multiple hours of coursework, research, and service!

DAY 1: ARRIVE IN BAJA CALIFORNIA SUR

- Head north from the airport to La Paz, Baja California Sur
- Familiarize yourself with your instructors and discover EPI's campus

DAY 2: ENGAGE IN A CULTURAL EXCHANGE

- Meet with a local youth eco-club an exchange ideas on how to make communities more sustainable
- Enjoy a tour of La Paz and the Museum of Anthropology

DAY 3: EXPLORE A CORAL REEF

- Join local partners to learn about coral reef restoration
- Investigate sustainable pearl farming in La Paz

DAY 4-5: INVESTIGATE THE DESERT ECOSYSTEM

- Travel to Rancho Cacachilas to contribute to an ongoing reptile survey project
- Explore how life has adapted to living in the desert

DAYS 6: GIVE BACK TO THE COAST

- Explore hiking trails and learn about coastal ecosystems, from sand dunes to mangroves
- Investigate microplastics and contribute to conservation efforts by participating in a community beach clean up

DAY 7: SEARCH FOR MARINE LIFE

- Refine your snorkeling skills in the calm waters of the bay
- Learn tropical fish identification and conduct an underwater tropical fish survey

DAY 8: DEPART FOR THE CABO SAN LUCAS AIRPORT

Connection to Learning

Program focused on: **scientific literacy**, **environmental protection** and **cultural exchange**.

Beyond classroom learning, this experience will create motivated, informed, critical, creative citizens who understand and respect their role in nature!



Student-centered, inquiry-based, experiential, NGSS-based learning

Additional **Post-Secondary Exposure** through interaction and hands-on experience with real conservationist and environmentalist careers!

Who Will Attend?

<u>Requirements</u>

- Minimum 9 students (for every 9 students, 1 chaperone attends for FREE)
- Maximum 16 students (at 12 students, 2 chaperones attend for FREE)

Targeted Groups

High interest from:

- FFROGS (environmental club) and
- Environmental Science classes

Open opportunity to ALL 9-12th grade students with interest!

Costs and Supports

COST: \$3,295 (includes airfare)

Scholarships \$200-600 based on need

Access to "GoFundMe" account

Fundraising Events

- Bake sales
- Aid tent
- Documentary showing
- Athletic events
- Local support (Lyra, Legacy, Lions, Climax)

Includes:

All scheduled activities Private lodging Professional guides Private transportation Meals Special Equipment Priceless experiences!

Equity

Exposure to New Experiences

Over half of our students have never traveled outside of CO

Over $\frac{1}{3}$ of our students have never seen the ocean

Financial Support

<u>Climate Literacy</u>

Future change in enrollment in environmental science class and club trips as students are exposed to once-in-a-lifetime opportunities!

Important Information

- EPI Terms and Conditions
- EPI Safety and Risk Management Information
- EPI FAQ
- EPI Policies and Logistics
- EPI Chaperone Guidelines
- EPI Student Handbook
- EPI Roadmap
- Admin Materials

EPI is able to complete a standard **vendor request form** or **MOU**, depending on district policies



Lake County School District 328 West 5th Street Leadville, Colorado 80461 <u>www.lakecountyschools.net</u>

AGENDA COVER MEMO

TO: Board of Education PRESENTER(S): Jim Mulcey MEMO PREPARED BY: JIm Mulcey INVITED GUESTS: Tim Best TIME ALLOTTED ON AGENDA: 15 minutes ATTACHMENTS: None

RE: Use of old District Office and Homeless Shelter, Presentation

TOPIC SUMMARY

Background: The Advocates of Lake County approached LCSD about using our old district office as a homeless shelter. We (Advocates & LCSD) have talked Public Health and the Fire Marshall. Both had issues, but no showstoppers. We still need to talk with the Building Department and Sheriff. The Advocates would like to have this shelter up and running by 1 November, so this presentation would be to get a non-binding sense-of-the-BoE for if they would likely support this use of the facility. We will return on 14 October for a formal decision to approve/disapprove this activity.

Topic for Presentation:

- Concept of Operations (Advocates)
 - Need for this in Lake County
 - Preliminary standard operating procedures concept
- LCSD interests (Jim)
 - Logistics
 - Liability
 - Risk analysis
- Questions and Discussion (Board of Education)
- Non-binding Indication of Support (Board of Education)

ACCOUNT REFERENCE SHEET BY OBJECT

01's	All salaries
02's	Health, dental, life, vision insurances, PERA and Medicare benefits
03's	Legal, audit and consulting services
04's	Disposal, snow removal and repairs and maintenance services
05's	Student transportation, all insurances, telephone, postage, advertising, printing and binding, tuition, and travel and registration
06's	General supplies, natural gas and heating expenses, fuel, food, books and periodicals
07's	Equipment
08's	Dues and fees, interest and indirect costs, reserves
52-58	Transfers, allocations and leases

Run Date 09/12/24 11:46 PM	Lake County School Di	strict R1			Pag	e No l
For 08/01/24 - 08/31/24	Expenditure Summary	/ Report			FJE	XS01A
Periods 02 - 02	MONTHLY BUDGET STATUS	REPORT			BUDGET STAT	US(Copy)
	Adjusted	Y-T-D Encumb	Period Expended	Y-T-D	Available	Percent
Account No/Description	Budget		Expended	Expended	Balance	Used
10 GENERAL FUND						
01 SALARIES	7,427,879.00	.00	592,066.84	1,210,389.70	6,217,489.30	16.30
02 BENEFITS	2,962,879.00	.00	204,546.38	413,074.39	2,549,804.61	13.94
03 PROF/TECH SERVICES	745,420.00	32,532.15	68,065.06	150,140.78	562,747.07	24.51
04 PURCHASED SERVICES	155,073.00	7,804.16	8,064.17	27,069.97	120,198.87	22.49
05 OTHER SERVICES	919,989.00	.00	10,939.17	282,021.45	637,967.55	30.65
06 SUPPLIES	891,795.00	38,780.37	60,882.80	138,627.76	714,386.87	19.89
07 EQUIPMENT	18,900.00	77.76	438.06	438.06	18,384.18	2.73
08 OTHER OBJECTS	2,120,524.00	.00	7,801.07	18,947.02	2,101,576.98	.89
10 GENERAL FUND	15,242,459.00	79,194.44	952,803.55	2,240,709.13	12,922,555.43	15.22
19 COLO. PRESCHOOL PROGRAM						
01 SALARIES	255,900.00	.00	16,368.03	53,004.51	202,895.49	20.71
02 BENEFITS	60,900.00	.00	5,867.11	19,703.71	41,196.29	32.35
03 PROF/TECH SERVICES	.00	.00	-31.33	280.63	-280.63	.00
04 PURCHASED SERVICES	3,700.00	.00	-226.32	747.29	2,952.71	20.20
05 OTHER SERVICES	1,000.00	.00	.00	.00	1,000.00	.00
06 SUPPLIES	3,500.00	20.24	89.49	1,874.92	1,604.84	54.15
19 COLO. PRESCHOOL PROGRAM	325,000.00	20.24	22,066.98	75,611.06	249,368.70	23.27
21 FOOD SERVICE FUND						
01 SALARIES	398,320.00	.00	12,599.45	27,938.49	370,381.51	7.01
02 BENEFITS	168,945.00	.00	6,865.52	14,334.98	154,610.02	8.48
05 OTHER SERVICES	1,500.00	.00	.00	.00	1,500.00	.00
06 SUPPLIES	442,844.00	.00	37,432.70	38,650.76	404,193.24	8.73
21 FOOD SERVICE FUND	1,011,609.00	.00	56,897.67	80,924.23	930,684.77	8.00
22 DESIGNATED PURPOSE GRANTS						
01 SALARIES	1,080,258.00	10,709.26	67,120.54	151,662.23	917,886.51	15.03
02 BENEFITS	407,849.00	2,769.01	22,541.37	51,611.27	353,468.72	13.33
03 PROF/TECH SERVICES	415,829.00	16,800.00	10,500.00	11,500.00	387,529.00	6.81
04 PURCHASED SERVICES	.00	.00	379.67	379.67	-379.67	.00
05 OTHER SERVICES	61,573.00	19,439.24	132.64	63,100.00	-20,966.24	134.05
06 SUPPLIES	213,297.00	18,997.07	44,444.48	44,460.23	149,839.70	29.75
07 EQUIPMENT	40,695.00	.00	.00	.00	40,695.00	.00
22 DESIGNATED PURPOSE GRANTS	2,219,501.00	68,714.58	145,118.70	322,713.40	1,828,073.02	17.64
23 ATHLETIC/ACTIVITY FUND						
08 OTHER OBJECTS	332,054.00	.00	.00	.00	332,054.00	.00
23 ATHLETIC/ACTIVITY FUND	332,054.00	.00	.00	.00	332,054.00	.00
26 THE CENTER - CHILD CARE						
01 SALARIES	208,608.00	.00	12,402.71	12,835.94	195,772.06	6.15
02 BENEFITS	78,565.00	.00	4,742.54	4,915.86	73,649.14	6.26
03 PROF/TECH SERVICES	2,400.00	.00	224.51	224.51	2,175.49	9.35
05 OTHER SERVICES	36,000.00	.00	.00	.00	36,000.00	.00
06 SUPPLIES	46,533.00	8,878.22	3,107.25	3,120.77	34,534.01	25.79
08 OTHER OBJECTS	105,200.00	.00	6.78	1,163.71	104,036.29	1.11

Run Date 09/12/24 11:46 PM	Lake County School Di	strict R1			Page	e No 2
For 08/01/24 - 08/31/24	Expenditure Summary	Report			FJE:	XS01A
Periods 02 - 02	MONTHLY BUDGET STATUS	REPORT			BUDGET STAT	US(Copy)
Account No/Description	Adjusted Budget	Y-T-D Encumb	Period Expended	Y-T-D Expended	Available Balance	Percent Used
26 THE CENTER - CHILD CARE						
26 THE CENTER - CHILD CARE 27 HEAD START PROGRAM	477,306.00	8,878.22	20,483.79	22,260.79	446,166.99	6.52
01 SALARIES	521,960.00	.00	36,864.93	61,023.72	460,936.28	11.69
02 BENEFITS	145,984.00	.00	13,738.80	23,300.09	122,683.91	15.96
03 PROF/TECH SERVICES	58,911.00	.00	5,650.49	8,077.41	50,833.59	13.71
05 OTHER SERVICES	6,490.00	.00	-25.17	282.99	6,207.01	4.36
06 SUPPLIES	30,275.00	74.51	-974.79	4,795.07	25,405.42	16.08
08 OTHER OBJECTS	190,905.00	.00	.00	20.71	190,884.29	.01
27 HEAD START PROGRAM	954,525.00	74.51	55,254.26	97,499.99	856,950.50	10.22
31 BOND REDEMPTION FUND						
08 OTHER OBJECTS	3,903,718.00	.00	.00	.00	3,903,718.00	.00
09 OTHER USES OF FUNDS	1,169,453.00	.00	.00	.00	1,169,453.00	.00
31 BOND REDEMPTION FUND 43 CAPITAL PROJECTS FUND	5,073,171.00	.00	.00	.00	5,073,171.00	.00
07 EQUIPMENT	125,201.00	.00	192,455.76	192,455.76	-67,254.76	153.72
08 OTHER OBJECTS	437,050.00	.00	.00	.00	437,050.00	.00
43 CAPITAL PROJECTS FUND 64 HEALTH INSURANCE RESERVE	562,251.00	.00	192,455.76	192,455.76	369,795.24	34.23
05 OTHER SERVICES	2,569,366.00	.00	127,455.60	318,985.36	2,250,380.64	12.41
64 HEALTH INSURANCE RESERVE	2,569,366.00	.00	127,455.60	318,985.36	2,250,380.64	12.41

							EXPENDITURES					
										BUDGET		
						BUDGETED		PREVIOUS YR ACCRUED			YTD F	XP-PY AC
	TOTAL ALLOCATION	TABOR		% UNALLOCATED		EXPENDITURE	YTD ACTIVITY	SAL/BEN		BALANCE	<u>SAL</u>	
Jul-2024 Aug-2024		\$ 505,000.00 \$ 505,000.00		<u>10.4%</u> 10.4%	\$ \$	13,151,885.00 13,151,885.00				12,334,800.04 11,448,480.23		817,084.9 ,703,404.7
Sep-2024 Oct-2024					\$ \$	-						
Nov-2024 Dec-2024					\$ \$	-						
Jan-2025 Feb-2025					\$ \$	-						
Mar-2025 Apr-2025					\$	-						
May-2025					\$	-		¢				
Jun-2025					\$	-		\$-				
							EXPENDITURES			BUDGET		
						BUDGETED		PREVIOUS YR ACCRUED				XP-PY AC
Jul-2024	TOTAL ALLOCATION \$ 325,000.00	<u>TABOR</u>	UNALLOCATED	% UNALLOCATED	\$	EXPENDITURE 325,000.00	<u>YTD ACTIVITY</u> \$ 53,544.08	<u>SAL/BEN</u> \$ 45,567.78	\$	BALANCE 317,023.70	<u>SAL</u> \$	7,976.3
Aug-2024 Sep-2024					\$ \$	325,000.00				294,936.48		30,063.5
Oct-2024 Nov-2024					≎ \$ ¢	-						
Dec-2024					9 \$ ¢	-						
Jan-2025 Feb-2025					\$ \$	-						
Mar-2025 Apr-2025					\$ \$	-						
May-2025 Jun-2025					\$ \$	-		\$-				
							EXPENDITURES					
							EXPENditores			BUDGET		
	TOTAL ALLOCATION	TABOR	UNALLOCATED	% UNALLOCATED		BUDGETED EXPENDITURE	YTD ACTIVITY	PREVIOUS YR ACCRUED SAL/BEN		BALANCE	<u>YTD E</u> SAL	XP-PY AC
Jul-2024	\$ 1,011,609.00	TABOR	UTALLOUATLD	_	\$	1,011,609.00	\$ 25,946.56			994,954.76	\$	16,654.2
Aug-2024 Sep-2024	\$ 1,011,609.00				\$ \$	1,011,609.00 -	\$ 80,924.23	\$ 9,292.32	\$	939,977.09	\$	71,631.9
Oct-2024 Nov-2024					\$ \$	-						
Dec-2024 Jan-2025					\$ \$	-						
Feb-2025 Mar-2025					\$ \$	-						
Apr-2025 May-2025					\$ \$	-						
Jun-2025					\$	-		\$-				
							EXPENDITURES					
						BUDGETED		PREVIOUS YR ACCRUED		BUDGET	YTD E	XP-PY AC
	TOTAL ALLOCATION	TABOR	UNALLOCATED			EXPENDITURE	YTD ACTIVITY	SAL/BEN		BALANCE	<u>SAL</u>	
Jul-2024 Aug-2024					\$ \$	2,204,741.00 2,219,501.00			\$ \$	2,011,162.97 1,936,631.22		193,578.0 282,869.7
Sep-2024 Oct-2024					\$ \$	-						
Nov-2024 Dec-2024					\$ \$	-						
Jan-2025 Feb-2025					\$ \$	-						
Mar-2025 Apr-2025					\$ \$	-						
May-2025 Jun-2025					\$ \$	-		\$ -				
0011 2020					Ψ			Ψ				
							EXPENDITURES			BUDGET		
						BUDGETED		PREVIOUS YR ACCRUED SAL/BEN			<u>YTD E</u> SAL	XP-PY AC
Jul-2024	TOTAL ALLOCATION \$ 477,306.00	<u>TABOR</u>	UNALLOCATED	% UNALLOCATED	\$	EXPENDITURE 477,306.00	<u>YTD ACTIVITY</u> \$ 3,578.81		\$	BALANCE 474,333.74		2,972.2
Aug-2024 Sep-2024	\$ 477,306.00				\$ \$	477,306.00	\$ 31,139.01	\$ 606.55	\$	446,773.54	\$	30,532.4
Oct-2024 Nov-2024					\$ \$	-						
Dec-2024 Jan-2025					\$ \$	-						
Feb-2025 Mar-2025					\$ \$	-						
Apr-2025 May-2025					\$ \$	-						
Jun-2025					\$			\$ -				
							EXPENDITURES					
						BUDGETED		PREVIOUS YR ACCRUED		BUDGET		XP-PY AC
	TOTAL ALLOCATION	TABOR	UNALLOCATED	% UNALLOCATED		EXPENDITURE	YTD ACTIVITY	SAL/BEN		BALANCE	SAL	
Jul-2024 Aug-2024					\$ \$	954,525.00 954,525.00				938,110.14 882,820.34		16,414.8 71,704.6
Sep-2024 Oct-2024					\$ \$	-		,200.01		,		
Nov-2024 Dec-2024					\$ \$	-						
Jan-2025					9 \$ €	-						
Feb-2025 Mar-2025					э \$ ¢	-						
Apr-2025 May-2025					\$ \$ ¢	-		¢				
Jun-2025					\$	-		\$-				
							EXPENDITURES			BUDGET		
						BUDGETED		PREVIOUS YR ACCRUED				XP-PY AC
Jul-2024	TOTAL ALLOCATION \$ 5,073,171.00	<u>TABOR</u>	UNALLOCATED \$ 3,396,543.00	% UNALLOCATED 67%	\$	EXPENDITURE 1,676,628.00	<u>YTD ACTIVITY</u> \$-	<u>SAL/BEN</u>	\$	BALANCE 1,676,628.00	<u>SAL</u> \$	
-	. ,											

BUDGET	GENERAL FUND							REVENUE			
								MONTHLY REVENUE			
: <u>C</u>	<u>%</u>			TOTAL ALLOCATION	<u>BFB</u>		BUDGETED REVENUE	RECEIVED		D REVENUE	<u>%</u> RECEIVE
6 7		6.21% 12.95%	Jul-2024 Aug-2024	\$ 15,242,459.00	\$	2,162,397.00 2,162,397.00	\$ 13,080,062.00 \$ 13,080,062.00	\$ 118,222.13 \$ (96,602.87)		118,222.13 21,619.26	0.90 0.17
		12.90%	Sep-2024 Oct-2024	φ 13,242,435.00	Ψ	2,102,337.00	\$ 13,000,002.00 \$ - \$ -	\$ (30,002.07)	Ψ	21,019.20	0.1
			Nov-2024 Dec-2024				\$- ¢				
			Jan-2025 Feb-2025				\$ \$ \$				
			Mar-2025 Apr-2025				\$- \$-				
			May-2025 Jun-2025				\$- \$-				
	CPP/UPK FUND		0411 2020				*	REVENUE			
BUDGET										BUDGET	BUDGET
	<u>%</u>			BUDGET AMOUNT	<u>BFB</u>		BUDGETED REVENUE	MONTHLY REVENUE RECEIVED	<u>Y</u> T	DREVENUE	<u>%</u>
		2.45% 9.25%	Jul-2024 Aug-2024			-	\$ 325,000.00 \$ 325,000.00			34,744.50 14,981.65	10.69 4.6
			Sep-2024 Oct-2024				\$- \$-				
			Nov-2024 Dec-2024				\$- \$-				
			Jan-2025 Feb-2025				\$- \$-				
			Mar-2025 Apr-2025				\$- \$-				
			May-2025 Jun-2025				\$- \$-				
	FOOD SERVICE FUND							REVENUE			
BUDGET								MONTHLY REVENUE		BUDGET	BUDGET
	<u>%</u>	<mark>1.65%</mark>	Jul-2024	BUDGET AMOUNT \$ 1,011,609.00	<u>BFB</u>		BUDGETED REVENUE \$ 1,011,609.00	RECEIVED \$ 89,462.54		<u>D REVENUE</u> 89,462.54	<u>%</u> 8.8
		7.08%	Aug-2024 Sep-2024	\$ 1,011,609.00			\$ 1,011,609.00 \$ -	\$ (65,911.79)	\$	23,550.75	2.3
			Oct-2024 Nov-2024				\$- \$-				
			Dec-2024 Jan-2025				\$- \$-				
			Feb-2025 Mar-2025				\$- \$-				
			Apr-2025 May-2025				\$- \$-				
	GRANT FUND		Jun-2025				\$-				
BUDGET								REVENUE		BUDGET	BUDGET
<u>2</u>	<u>%</u>			BUDGET AMOUNT	<u>BFB</u>		BUDGETED REVENUE	MONTHLY REVENUE RECEIVED		DREVENUE	<u>%</u>
	_	8.78% 12.74%	Jul-2024 Aug-2024				\$ 2,204,741.00 \$ 2,219,501.00			119,322.08 223,695.53	5.4 10.00
			Sep-2024 Oct-2024	· _,_ · _ ,_ · · · · · ·			\$- \$-	•	Ŧ	,	
			Nov-2024 Dec-2024				\$- \$-				
			Jan-2025 Feb-2025				\$- \$-				
			Mar-2025 Apr-2025				\$ - \$ -				
			May-2025 Jun-2025				\$- \$-				
								REVENUE			
	CENTER FUND							REVENUE		BUDGET	BUDGET
BUDGET	CENTER FUND							MONTHLY REVENUE			
	CENTER FUND	0.62%	.lul-2024	BUDGET AMOUNT \$ 477 306 00	BFB \$	100 000 00	BUDGETED REVENUE	MONTHLY REVENUE	<u>үт</u>	D REVENUE 528.31	<u>%</u> 0.1
<u>.</u>		0.62% 6.40%	Jul-2024 Aug-2024 Sep-2024	\$ 477,306.00	\$	100,000.00 100,000.00	BUDGETED REVENUE \$ 377,306.00 \$ 377,306.00 \$ 377,306.00	MONTHLY REVENUE RECEIVED \$ 528.31	<u>т</u>	<u>D REVENUE</u> 528.31 74,611.74	0.14
<u>.</u>			Aug-2024 Sep-2024 Oct-2024	\$ 477,306.00	\$		\$ 377,306.00 \$ 377,306.00	MONTHLY REVENUE RECEIVED \$ 528.31	<u>т</u>	528.31	0.14
<u>.</u>			Aug-2024 Sep-2024	\$ 477,306.00	\$		\$ 377,306.00 \$ 377,306.00 \$ -	MONTHLY REVENUE RECEIVED \$ 528.31	<u>т</u>	528.31	<u>%</u> 0.14 19.77
<u>.</u>			Aug-2024 Sep-2024 Oct-2024 Nov-2024 Dec-2024	\$ 477,306.00	\$		\$ 377,306.00 \$ 377,306.00 \$ -	MONTHLY REVENUE RECEIVED \$ 528.31	<u>т</u>	528.31	0.14
			Aug-2024 Sep-2024 Oct-2024 Dec-2024 Jan-2025 Feb-2025 Mar-2025 Apr-2025 May-2025	\$ 477,306.00	\$		\$ 377,306.00 \$ 377,306.00 \$ -	MONTHLY REVENUE RECEIVED \$ 528.31	<u>т</u>	528.31	0.1
			Aug-2024 Sep-2024 Oct-2024 Nov-2024 Dec-2024 Jan-2025 Feb-2025 Mar-2025 Apr-2025	\$ 477,306.00	\$		\$ 377,306.00 \$ 377,306.00 \$ -	MONTHLY REVENUE RECEIVED \$ 528.31 \$ 74,083.43	<u>т</u>	528.31	0.14
	<u>%</u>		Aug-2024 Sep-2024 Oct-2024 Dec-2024 Jan-2025 Feb-2025 Mar-2025 Apr-2025 May-2025	\$ 477,306.00	\$		\$ 377,306.00 \$ 377,306.00 \$ - \$ - \$ - \$ - \$ - \$ - \$ - \$ -	MONTHLY REVENUE RECEIVED \$ 528.31	<u>Y</u> T \$	528.31	0.1 19.7
BUDGET	<u>%</u> HEADSTART FUND		Aug-2024 Sep-2024 Oct-2024 Dec-2024 Jan-2025 Feb-2025 Mar-2025 Apr-2025 May-2025	\$ 477,306.00	\$		\$ 377,306.00 \$ 377,306.00 \$ - \$ - \$ - \$ - \$ - \$ - \$ - \$ -	MONTHLY REVENUE RECEIVED \$ 528.31 \$ 74,083.43	<u>Y</u> T \$	528.31 74,611.74	0.1 19.7 BUDGE
BUDGET	<u>%</u>	6.40%	Aug-2024 Sep-2024 Oct-2024 Dec-2024 Jan-2025 Feb-2025 Mar-2025 May-2025 Jun-2025 Jun-2025	\$ 477,306.00 \$ 477,306.00 BUDGET AMOUNT \$ 954,525.00	\$		\$ 377,306.00 \$ 377,306.00 \$ - \$ - \$ - \$ - \$ - \$ - \$ - \$ - \$ - \$	MONTHLY REVENUE RECEIVED \$ 528.31 \$ 74,083.43 REVENUE MONTHLY REVENUE RECEIVED \$ 39,194.00	<u>YT</u> \$ \$ <u>YT</u>	528.31 74,611.74 BUDGET D REVENUE 39,194.00	0.1. 19.7 BUDGE1 <u>%</u> 4.1
BUDGET	<u>%</u> HEADSTART FUND	6.40%	Aug-2024 Sep-2024 Oct-2024 Dec-2024 Jan-2025 Feb-2025 Mar-2025 May-2025 Jun-2025 Jun-2025 Jun-2024 Aug-2024 Sep-2024	\$ 477,306.00 \$ 477,306.00 BUDGET AMOUNT \$ 954,525.00	\$		\$ 377,306.00 377,306.00 \$ 377,306.00 \$ - \$ - \$ - \$ - \$ - \$ - \$ - \$ - \$ - \$	MONTHLY REVENUE RECEIVED \$ 528.31 \$ 74,083.43 REVENUE MONTHLY REVENUE RECEIVED \$ 39,194.00	<u>YT</u> \$ \$ <u>YT</u>	528.31 74,611.74 BUDGET D REVENUE	0.14 19.77 BUDGET
	<u>%</u> HEADSTART FUND	6.40%	Aug-2024 Sep-2024 Oct-2024 Dec-2024 Jan-2025 Feb-2025 Mar-2025 May-2025 Jun-2025 Jun-2025 Jun-2024 Aug-2024 Sep-2024 Oct-2024 Nov-2024	\$ 477,306.00 \$ 477,306.00 BUDGET AMOUNT \$ 954,525.00	\$		\$ 377,306.00 377,306.00 \$ 377,306.00 \$ - \$ - \$ - \$ 5 - \$ - \$ - \$ - \$ - \$ - \$	MONTHLY REVENUE RECEIVED \$ 528.31 \$ 74,083.43 REVENUE MONTHLY REVENUE RECEIVED \$ 39,194.00	<u>YT</u> \$ \$ <u>YT</u>	528.31 74,611.74 BUDGET D REVENUE 39,194.00	0.1. 19.7 BUDGE1 <u>%</u> 4.1
BUDGET	<u>%</u> HEADSTART FUND	6.40%	Aug-2024 Sep-2024 Oct-2024 Dec-2024 Jan-2025 Feb-2025 Mar-2025 May-2025 Jun-2025 Jun-2025 Jun-2024 Aug-2024 Sep-2024 Oct-2024 Dec-2024 Jan-2025	\$ 477,306.00 \$ 477,306.00 BUDGET AMOUNT \$ 954,525.00	\$		\$ 377,306.00 377,306.00 \$ 377,306.00 \$ - \$ - \$ - \$ - \$ - \$ - \$ - \$ - \$ - \$	MONTHLY REVENUE RECEIVED \$ 528.31 \$ 74,083.43 REVENUE MONTHLY REVENUE RECEIVED \$ 39,194.00	<u>YT</u> \$ \$ <u>YT</u>	528.31 74,611.74 BUDGET D REVENUE 39,194.00	0.1 19.7 BUDGE <u>%</u> 4.1
BUDGET	<u>%</u> HEADSTART FUND	6.40%	Aug-2024 Sep-2024 Oct-2024 Dec-2024 Jan-2025 Feb-2025 Mar-2025 May-2025 Jun-2025 Jun-2025 Jun-2024 Aug-2024 Sep-2024 Oct-2024 Dec-2024 Jan-2025 Feb-2025 Mar-2025 Apr-2025	\$ 477,306.00 \$ 477,306.00 BUDGET AMOUNT \$ 954,525.00	\$		\$ 377,306.00 377,306.00 \$ 377,306.00 \$ - \$ - \$ - \$ - \$ - \$ - \$ - \$ - \$ - \$	MONTHLY REVENUE RECEIVED \$ 528.31 \$ 74,083.43 REVENUE MONTHLY REVENUE RECEIVED \$ 39,194.00	<u>YT</u> \$ \$ <u>YT</u>	528.31 74,611.74 BUDGET D REVENUE 39,194.00	0.1 19.7 BUDGE ⁻ <u>%</u> 4.1
BUDGET	ع HEADSTART FUND	6.40%	Aug-2024 Sep-2024 Oct-2024 Dec-2024 Jan-2025 Feb-2025 Mar-2025 May-2025 Jun-2025 Jun-2025 Jun-2024 Aug-2024 Sep-2024 Oct-2024 Dec-2024 Jan-2025 Feb-2025 Mar-2025	\$ 477,306.00 \$ 477,306.00 BUDGET AMOUNT \$ 954,525.00	\$		\$ 377,306.00 377,306.00 \$ 377,306.00 \$ - \$ - \$ - \$ - \$ - \$ - \$ - \$ - \$ - \$	MONTHLY REVENUE RECEIVED \$ 528.31 \$ 74,083.43 REVENUE MONTHLY REVENUE RECEIVED \$ 39,194.00	<u>YT</u> \$ \$ <u>YT</u>	528.31 74,611.74 BUDGET D REVENUE 39,194.00	0.1 19.7 BUDGE <u>%</u> 4.1
BUDGET	<u>%</u> HEADSTART FUND	6.40%	Aug-2024 Sep-2024 Oct-2024 Dec-2024 Jan-2025 Feb-2025 Mar-2025 May-2025 Jun-2025 Jun-2025 Jun-2024 Aug-2024 Sep-2024 Oct-2024 Dec-2024 Jan-2025 Feb-2025 Mar-2025 Mar-2025 Mar-2025	\$ 477,306.00 \$ 477,306.00 BUDGET AMOUNT \$ 954,525.00	\$		\$ 377,306.00 377,306.00 377,306.00 \$ - \$ - \$ - \$ - \$ - \$ - \$ - \$ - \$ - \$	MONTHLY REVENUE RECEIVED \$ 528.31 \$ 74,083.43 REVENUE MONTHLY REVENUE RECEIVED \$ 39,194.00	<u>YT</u> \$ \$ <u>YT</u>	528.31 74,611.74 BUDGET D REVENUE 39,194.00	0.1 19.7 BUDGE <u>%</u> 4.1
BUDGET	ع HEADSTART FUND	6.40%	Aug-2024 Sep-2024 Oct-2024 Dec-2024 Jan-2025 Feb-2025 Mar-2025 May-2025 Jun-2025 Jun-2025 Jun-2024 Aug-2024 Sep-2024 Oct-2024 Dec-2024 Jan-2025 Feb-2025 Mar-2025 Mar-2025 Mar-2025	\$ 477,306.00 \$ 477,306.00 BUDGET AMOUNT \$ 954,525.00	\$		\$ 377,306.00 377,306.00 377,306.00 \$ - \$ - \$ - \$ - \$ - \$ - \$ - \$ - \$ - \$	MONTHLY REVENUE RECEIVED \$ 528.31 \$ 74,083.43 REVENUE MONTHLY REVENUE RECEIVED \$ 39,194.00 \$ 829.00	<u>Y</u> T \$ \$	528.31 74,611.74 BUDGET D REVENUE 39,194.00	0.1 19.7 BUDGE ⁻ <u>%</u> 4.1

Aug-2024 \$	5,073,171.00		\$ 3,396,543.00	67%	\$ 1,676,628.00	¢		\$ 1,676,628.00	\$ -		0.00% Aug-2024 \$	E 072 171 00 \$	3,169,023.00 \$	1,904,148.00 \$	(198,319.66) \$	753.25	0.04%
Sep-2024 \$	5,075,171.00		φ 3,390,343.00	07 70	\$ 1,070,020.00 \$ -	φ -		φ 1,070,020.00	\$ -		Sep-2024	5,075,171.00 \$	3,109,023.00 \$	1,904,140.00 \$ -	(190,319.00) 👳	100.20	0.04 /8
Oct-2024					\$ -						Oct-2024		\$	-			
Nov-2024					\$ -						Nov-2024		\$	-			
Dec-2024					\$ -						Dec-2024		\$	-			
Jan-2025					\$ -						Jan-2025		\$	-			
Feb-2025					\$ -						Feb-2025		\$	-			
Mar-2025					\$ -						Mar-2025		\$	-			
Apr-2025					\$ -						Apr-2025		\$	-			
May-2025					\$ -						May-2025		\$	-			
Jun-2025					\$-						Jun-2025		\$	-			
										CAPITAL PROJECT FUN	ND						
						EXPENDITURES									REVENUE		
								BUDGET	BUDGET							BUDGET	BUDGET
					BUDGETED		PREVIOUS YR ACCRUED		YTD EXP-PY ACC					мс	NTHLY REVENUE		
то	TAL ALLOCATION RE	SERVES	UNALLOCATED	% UNALLOCATED	EXPENDITURE	YTD ACTIVITY	SAL/BEN	BALANCE	SAL	%	BL	JDGET AMOUNT BF	B BL	JDGETED REVENUE	RECEIVED	YTD REVENUE	%
Jul-2024 \$	562,251.00 \$			· <u>·····</u>	\$ 182,421.00		3	\$ (9,135.66)	\$ 191,556.66	<u> </u>		562,251.00 \$		169,001.00 \$	14,083.41 \$	14,083.41	<u>8.33%</u>
Aug-2024 \$	562,251.00 \$				\$ 182,421.00			\$ (10,034.76)			105.50% Aug-2024 \$	562,251.00 \$		169,001.00 \$	15,310.10 \$	29,393.51	17.39%
Sep-2024	002,201.00 φ	070,000.00			\$ -	φ 102,400.10		φ (10,004.70)	¢ 102,400.10		Sep-2024	002,201.00 φ	\$	-	10,010.10 👳	20,000.01	17.0070
Oct-2024					\$ -						Oct-2024		\$	-			
Nov-2024					\$ -						Nov-2024		\$	-			
Dec-2024					\$ -						Dec-2024		\$	-			
Jan-2025					\$ -						Jan-2025		\$	-			
Feb-2025					\$ -						Feb-2025		\$	-			
Mar-2025					\$ -						Mar-2025		\$	-			
Apr-2025					\$ -						Apr-2025		\$	-			
May-2025					\$ -						May-2025		\$	-			
Jun-2025					\$-						Jun-2025		\$	-			
										INSURANCE FUND							
						EXPENDITURES									REVENUE		
								BUDGET	BUDGET							BUDGET	BUDGET
					BUDGETED		PREVIOUS YR ACCRUED		YTD EXP-PY ACC					<u>_MC</u>	NTHLY REVENUE		
то	TAL ALLOCATION TA	BOR	UNALLOCATED	% UNALLOCATED	EXPENDITURE	YTD ACTIVITY	SAL/BEN	BALANCE	SAL .	%	BL	JDGET AMOUNT BF	B BL	JDGETED REVENUE	RECEIVED	YTD REVENUE	%
Jul-2024 \$	2,569,366.00		\$ -	0%	\$ 2,569,366.00		3	\$ 2,377,836.24	\$ 191,529.76	—	7.45% Jul-2024 \$	2,569,366.00 \$		2,569,366.00 \$	168,927.64 \$	168,927.64	6.57%
Aug-2024 \$	2,569,366.00		\$ -	0%	\$ 2,569,366.00			\$ 2,250,380.64			12.41% Aug-2024 \$	2,569,366.00	\$	2,569,366.00 \$	154,559.83 \$	323,487.47	12.59%
Sep-2024	_,,		Ŧ		\$ -	÷ • • • • • • • • • • • • • • • • • • •		,,,	,		Sep-2024	_,,	\$	-,,	· · · , · · · · · · · · · · · · · · · ·	,	
Oct-2024					\$ -						Oct-2024		\$	-			
Nov-2024					\$-						Nov-2024		\$	-			
Dec-2024					\$-						Dec-2024		\$	-			
Jan-2025					\$ -						Jan-2025		\$	-			
Feb-2025					\$ -						Feb-2025		\$	-			
Mar-2025					\$ -						Mar-2025		\$	-			
Apr-2025					\$ -						Apr-2025		\$	-			
May-2025					5 -						May-2025		\$	-			
Jun-2025					Ъ -						Jun-2025		\$	-		/	

O NM D Ja Fe M A A M D A M D Ju B H H S S C O N M D D Ja Fe M M A M M M M M M M M M M M M M M M M		\$	8,835.84 8,835.84	\$	-	\$	-	\$ \$ \$	ing Balance 8,835.84 8,835.84 -
907040 Ai Si O Ni D Ja Fe M Ai Pitts Elementary Library Fund Ju 344727 Ai 344727 Ai Si O Ni Si C C M M Ju B C C M M Ju Ju Si C C M M Ju Ju Si C C M M Ju Ju Si C C C M M Ju Si C C C M M Ju Si C C C C C C C C C C C C C C C C C C	August Geptember Dotober Iovember December anuary Gebruary March April May							\$ \$	8,835.84
907040 Ai Si O Ni Du Ja Fe M Pitts Elementary Library Fund Ju 344727 Ai 344727 Ai Si O Ni Si C C M M Ju Si Si C C M M Ju Si Si C C M M Ju Si Si C C M M Ju Si Si C C M M Ju Si C C M M Ju Si Si C C M Ju Si Si C C M Ju Si Si C C M M Ju Si Si C C M Ju Si Si Si C C M Ju Si Si Si C C M Ju Si Si Si C C M Si Si Si Si C C M Ju Si Si Si Si Si C C M Ju Si Si Si Si Si Si Si Si Si Si Si Si Si	August Geptember Dotober Iovember December anuary Gebruary March April May							\$ \$	8,835.84
Signature Signature Signature Signature Signature Pitts Elementary Library Fund Ju 344727 Au 344727 Au Signature	September October Iovember December anuary Sebruary March April May	D	0,033.04	φ	-	<u></u> Ф		\$	
O O N N O Ja D Ja Fe M A Pitts Elementary Library Fund Ju 344727 A Se O O N N D D Ja Fe M D Ja LCE Activity Fund Ju LCE Activity Fund Ju	October lovember oecember anuary ebruary March .pril May								-
Number Number Jain Jain Fee M Application Application Pitts Elementary Library Fund Juin Pitts Elementary Library Fund Juin Application Application	lovember December anuary ebruary March .pril May								
Di Ja Fre M Aq M Ju Pitts Elementary Library Fund Ju 344727 Aq 344727 Aq 344727 Aq 344727 Aq Se O O Ju Ju Ju Ju Ju Ju LCE Activity Fund Ju	December anuary Tebruary March April May							\$	-
Ja Fe M Ap M Ju Pitts Elementary Library Fund Ju 344727 Ap 344727 Ap 344727 Ap 344727 Ap Se O D Ja Fe M Ap Ju Ju Ju Ju Ju Ju Ju Ju Ju Ju	anuary ebruary Aarch pril Aay							\$	-
Fe M Aq Ju Pitts Elementary Library Fund Ju 344727 Ar 344727 Ar O O NA D D Ja Fe M Aq Aq Aq Aq Aq LCE Activity Fund Ju	ebruary Iarch pril Iay							\$	-
M A M Ju Pitts Elementary Library Fund Ju 344727 A Se O N D Ja Fe M A Ju LCE Activity Fund Ju	Iarch pril Iay							\$	-
Aı M Ju Pitts Elementary Library Fund 344727 Aı 344727 Aı 344727 Aı O Nu Du Ja Fe M Aı Ju LCE Activity Fund Ju	opril Nay							\$	-
M Ju Pitts Elementary Library Fund Ju 344727 Au 344727 Au Su O Nu Du Ja Fe M Au Au Ju LCE Activity Fund Ju	lay							\$	-
M Ju Pitts Elementary Library Fund Ju 344727 Au 344727 Au Su O Nu Du Ja Fe M Au Au Ju LCE Activity Fund Ju	lay							\$	-
Ju Pitts Elementary Library Fund Ju 344727 Au 344727 Au Su O O Nu Du Ja Fe M M Aj Du Ju Eake County Elementary LCE Activity Fund Ju								\$	-
344727 Ai 344727 Ai O Ni Di Ja Fe M Ai Ju LCE Activity Fund Ju		+						\$	-
344727 Ai 344727 Ai O Ni Di Ja Fe M Ai Ju LCE Activity Fund Ju						_			
Si O Ni Du Ja Fe M A A Ju Ju Ju LCE Activity Fund Ju		\$	389.14	\$	-	\$	-	\$	389.14
O N D Ja Fe M A A J U LCE Activity Fund Ju		\$	389.14	\$	-	\$	-	\$	389.1
Ni Di Ja Fe M Aj Ju Ju <u>-ake County Elementary</u> LCE Activity Fund Ju	September							\$	-
Du Ja Fre M Aq Ju Ju Ju <u>-ake County Elementary</u> LCE Activity Fund Ju	October							\$	-
Ja Fe M Aj Ju Ju <u>Ju</u> LCE Activity Fund Ju	lovember							\$	-
Ja Fe M Aj Ju Ju <u>Ju</u> LCE Activity Fund Ju	ecember							\$	-
Fe M Aı Ju Ju <u>Ju</u> LCE Activity Fund Ju	anuary							\$	-
M Aı Ju .ake County Elementary LCE Activity Fund Ju	ebruary							\$	-
Aı M Ju .ake County Elementary LCE Activity Fund Ju	larch							\$	-
M Ju .ake County Elementary LCE Activity Fund Ju	pril							\$	-
Ju .ake County Elementary LCE Activity Fund Ju						<u> </u>		\$	
.ake County Elementary LCE Activity Fund Ju						<u> </u>			
LCE Activity Fund Ju	une							\$	-
LCE Activity Fund Ju									
316064 A	uly	\$	14,482.62	\$	68.42	\$	610.57	\$	15,024.7
	Jugust	\$	15,024.77	\$	668.11	\$	2,275.69	\$	16,632.3
	September	+		÷		÷		\$	
	October					<u> </u>		φ \$	-
	lovember					<u> </u>		φ \$	
						<u> </u>			-
	ecember					<u> </u>		\$	-
Ja	anuary							\$	-
	ebruary							\$	-
	larch							\$	-
A	pril							\$	-
Μ	lay							\$	-
	une							\$	-
West Park PTN Ju	uly	\$	1.47	\$	-	\$	-	\$	1.4
344735 Au	ugust	\$	1.47	\$	-	\$	-	\$	1.4
	September							\$	-
	October							\$	-
	lovember							\$	-
	December							\$	-
	anuary					<u> </u>		э \$	
						├──			-
	ebruary					├──		\$	
	Narch					<u> </u>		\$	-
	.pril					<u> </u>		\$	-
	lay					<u> </u>		\$	-
Jı	une					<u> </u>		\$	-
						<u> </u>			
		1				1			

Lake County Intermediate								
<u>School</u>							^	
LCIS Activity Fund	July	\$ 83,836.66	\$	-	\$	3.56	\$	83,840.22
8299	August	\$ 83,840.22	\$	821.32	\$	3.53	\$	83,022.43
	September						\$	-
	October						\$	-
	November						\$	-
	December						\$	-
	January						\$	-
	February						\$	-
	March						\$	-
	April						\$	-
	Мау						\$	-
	June						\$	-
Lake County High School								
LCHS Activity Fund		\$ 139,969.06	\$	328.25	\$	465.94	\$	140,106.75
2102	August	\$ 140,106.75	\$	377.00	\$	20,537.07	\$	160,266.82
	September	· · · · · · · · · · · · · · · · · · ·					\$	-
	October						\$	-
	November						\$	-
	December						\$	-
	January						\$	-
	February						\$	-
	March						\$	-
	April						\$	-
	May						\$	-
	June						\$	-
Lake County Athletics								
LCSD Athletic Activity Fund	July	\$ 103,681.58	\$	15,043.12	\$	324.93	\$	88,963.39
2591636986	August	\$ 88,963.39	\$	2,091.80	\$	292.76	\$	87,164.35
	September						\$	-
	October						\$	-
	November						\$	-
	December						\$	-
	January						\$	-
	February						\$	-
	March						\$	-
	April						\$	-
	May						\$	-
	June						\$	-
Cloud City High School								
CCHS	July	\$ 10,469.44	\$	27.47	\$	40.44	\$	10,482.41
2578400962	August	\$ 10,482.41	\$	-	\$	155.45	\$	10,637.86
	September	-,	-		ŕ		\$	-
	October						\$	-
	November						\$	-
	December						\$	-
	January						\$	-
	February						\$	-
	March						\$	-
	April						\$	-
	Мау						\$	
	June						\$	-
	Julie						φ	-



Page 1 of 6

CONSOLIDATED BILLING CONTROL ACCOUNT STATEMENT

Prepared For	LAKE COUNTY SCHOOL RENA SANCHEZ	For Custom 800-231-551
Account Number	- ~	Inquiries or
Statement Closing Date	09/03/24	WF SBCS-A
Days in Billing Cycle	32	PO Box 294
Next Statement Date	10/03/24	Phoenix, AZ
Que dia Line	AFO 000	Payments:
Credit Line	\$50,000	Payment Re
Available Credit	\$42,229	Minneanolis

1-2

Payment Information

WELLS FARGO

New Balance	\$7,678.92
Current Payment Due (Minimum Payment)	\$500.00
Current Payment Due Date	09/28/24

For Customer Service Call: 800-231-5511

Inquiries or Questions: WF SBCS-Account Servicing Team PO Box 29482 Phoenix, AZ 85038-8650

Payment Remittance Center PO Box 77066 Minneapolis, MN 55480-7766

Thank you for using our Automatic Payment service. See the **Important Information** section below for your next scheduled payment.

If you wish to pay off your balance in full: The balance noted on your statement is not the payoff amount. Please call 800-231-5511 for payoff information.

Account Summary

Previous Balance		\$5,836.28
Credits	-	\$6.00
Payments	-	\$5,830.28
Purchases & Other Charges	+	\$7,678.92
Cash Advances	+	\$0.00
Finance Charges	+	\$0.00
New Balance	=	\$7,678.92

Wells Fargo Business Card Elite Rewards

Rewards ID:		
Previous Balance		269,389
Points Earned this Month		7,679
Points From Other Company Cards		0
Bonus Points Earned		0
Adjustments		0
Redeemed	-	0
Total Available	=	277,068

Rewards Notice

Check your point balance and redeem your points at wellsfargo.com/businessrewards. You can also call our Rewards Service Center from 8 a.m. to midnight (ET) at 1-800-213-3365.

61769

See reverse side for important information.

5596	0010 YTG	1	72	240903 0	PAGE 1 of 6

PAGE 1 of 6 10 8914 9900 ELAC 01DR5596

270 0010 TIG 1 7 2 240903 0 PAGE 1 of 6 1

Y

Detach and mail with check payable to "Wells Fargo" to arrive by Current Payment Due Date.

Make checks payable to: Wells Fargo

Account Number		
New Balance	and a second	\$7,678.92
Total Amount Du	e (Minimum Payment)	\$500.00
Current Payment	Due Date	09/28/24
Amount Enclosed:	\$	

LAKE COUNTY SCHOOL RENA SANCHEZ 41769 328 W 5TH ST 0303 LEADVILLE CO 80461-3547 0303

Rate Information

Your rate may vary according to the terms of your agreement.

TYPE OF BALANCE	ANNUAL INTEREST RATE	DAILY FINANCE CHARGE RATE	AVERAGE DAILY BALANCE	PERIODIC FINANCE CHARGES	TRANSACTION FINANCE CHARGES	TOTAL FINANCE CHARGES
PURCHASES	16.490%	.04517%	\$0.00	\$0.00	\$0.00	\$0.00
CASH ADVANCES	27.240%	.07463%	\$0.00	\$0.00	\$0.00	\$0.00
TOTAL				\$0.00	\$0.00	\$0.00

Important Information

1-2

\$0 - \$7,678.92 WILL BE DEDUCTED FROM YOUR ACCOUNT AND CREDITED AS YOUR AUTOMATIC PAYMENT ON 09/28/24. THE

AUTOMATIC PAYMENT AMOUNT WILL BE REDUCED BY ALL PAYMENTS

POSTED ON OR BEFORE THIS DATE.

Summary of Sub Account Usage

Name	Sub Account Number Ending In	Monthly Spending Cap	Spend This Period
LORENA WALKER		5,000	\$0.00
BRANDI LOVELY		5,000	\$0.00
TANYA LENHARD		5,000	\$202.80
JAMES MULCEY		5,000	\$0.00
KATHARINE BARTLETT		5,000	\$0.00
BUNNY TAYLOR		10,000	\$166.75
CHERYL TALBOT		5,000	\$847.54
JOHN MORA		5,000	\$257.13
SCOTT CARROLL		5,000	\$876.36
KATHERINE KERRIGAN		5,000	\$413.41
TIMOTHY POWELL	1	5,000	\$0.00
JOYCE LACOME		5,000	\$6.00-
AMY PETERS		5,000	\$3,242.89
KATHLEEN FITZSIMMONS		5,000	\$1,267.85
RENA SANCHEZ		10,000	\$0.00
TAYLOR TRELKA		5,000	\$404.19

Transaction Details

The transactions detailed on this Consolidated Billing Control Account Statement contain transactions made directly to this Control Account plus all transactions made on Sub Accounts. If there were no transactions made by a Sub Account that Sub Account will not appear.

Trans	Post	Reference Number	Description	Credits	Charges
08/28 (08/28	F891400L100CHGDDA	AUTOMATIC PAYMENT - THANK YOU TOTAL 5569399005214091 \$5,830.28-	5,830.28	
		mary For TANYA LENHARE mbør Ending In			
08/20	08/19 08/20 08/20	0543684KR8PK85RAK 5543286KT5V2FHXA8 5548872KS0AH6GFM9	PY *SILVER LLAMA LEADVILLE CO IN *AMERICAN BIOIDENTI 303-5895240 CO CO GOVT SERVICES DENVER CO TOTAL \$202.80 TANYA LENHARD / Sub Acct Ending In 4		115.36 56.00 31.44
		mary For BUNNY TAYLOR nber Ending In			
08/05 (08/05	8211755KA0006KLYW	FLASH APPOINTMENTS LAFAYETTE CO TOTAL \$166.75 BUNNY TAYLOR / Sub Acct Ending In		166.75

	Factic	In the line			
rans		on Details	Description	Cradita	Charge
	P051	Reference Number	Description	Credits	Charges
		mary For CHERYL TALBO	т		
3/28 3/30 3/31	08/28 08/30 08/31	0543684L35SALA9PY 5543286L35XW3TJVL 5542950L4LYH5S3LJ	WALMART.COM 8009256278 BENTONVILLE AR CLKBANK*COM RBHWZ78E 800-390-6035 ID SOUNDTRAP US INC 7082029759 IL TOTAL \$847.54		390.03 9.62 447.89
			CHERYL TALBOT / Sub Acct Ending In		
		mary For JOHN MORA mber Ending In			
3/03 3/09 3/27	08/03 08/09 08/27	5754024K8LTFAR1ET 5550036KF1J8N38T4 5754024L0LWZS8HMY	QUICKEN INC 6502501900 CA THE GOLDEN BURRO INC LEADVILLE CO ADOBE *ADOBE 4085366000 CA TOTAL \$257.13 JOHN MORA / Sub Acct Ending In		131.88 105.26 19.99
		mary For SCOTT CARROL	L.		
8/12 8/14 8/14 8/22	08/12 08/14 08/14 08/22	5265384KJ1LWGWS7Z 5526352KL1P4N1Y0V 7541823KK60K4TSQW 5542950KVLSEJ2PXZ	THE PLUG T SHIRT STORE ACADEMY BLVD CO SAFEWAY #2824 LEADVILLE CO PY *THEATTAINMENTNETWO DENVER CO TEACHERSPAYTEACHERS.CO 6465880910 CA TOTAL \$876.36 SCOTT CARROLL / Sub Acct Ending In		19.67 7.03 700.00 149.66
		imary For KATHERINE KEI mber Ending In	RRIGAN		
08/09 08/12 08/15	08/09 08/12 08/15	7541823KE6096B56X 5526352KJ1MA9SJWG 5526352KM1R2T91W3	PY *THEATTAINMENTNETWO DENVER CO SAFEWAY #2824 LEADVILLE CO SAFEWAY #2824 LEADVILLE CO TOTAL \$413.41 KATHERINE KERRIGAN / Sub Acct Ending In		350.00 60.41 3.00
		nmary For JOYCE LACOME mber Ending In	E		
)7/26)8/26	08/03 08/26	F891400KZ000TF239 F891400KZ000AF239	ITEM TRANSFER, ACCT BAL TRANSFER (TF) *FINANCE CHARGE* PURCHASES REFUND TOTAL \$6.00- JOYCE LACOME / Sub Acct Ending In	5.00 1.00	
		mary For AMY PETERS			
08/06	08/06	5543286KB62VJGVFA	LOWES #03206* SILVERTHORNE CO		44.87
08/09	08/09	5543286KF5SKBEVXE	LOWES #03206* SILVERTHORNE CO		53.86
08/09	08/09	5265384KF1JGSNSX5	PAPA MURPHY'S CO040 OL LAKEWOOD CO		209.91
08/11	08/11	5526352KH1LE7GX0H	SAFEWAY #2824 LEADVILLE CO		45.56
8/12	08/12	5542950KHLTYEZ51M	CUSTOMINK LLC 8002934232 VA		257.18
8/13	08/13	5531020KJ11KSNT5B	BSN SPORTS LLC FARMERS BRANC TX		131.96
8/16 8/17	08/16 08/17	5531020KM139K4P7G 5531020KN13RLPE8Y	BSN SPORTS LLC FARMERS BRANC TX		194.70
B/22	08/22	5531020KV16HX06NE	BSN SPORTS LLC FARMERS BRANC TX BSN SPORTS LLC FARMERS BRANC TX		225.30
8/26	08/26	5531020KZ18PA328V	BSN SPORTS LLC FARMERS BRANC TX		522.06 432.49
8/26	08/26	7533700L08PQNNN1V	RIVERSIDE TROPHIES LLC SALIDA CO		475.90
8/26	08/26	8271116KZ000Q0HSA	CHSCA AURORA CO		490.00
8/28	08/28	0543684L2EHSQP4TA	FSP*EAGLE RANCH GOLF C EAGLE CO		75.00
8/28	08/28	0543684L2EHSQP4VX	FSP*EAGLE RANCH GOLF C EAGLE CO		25.00
8/29 8/30	08/29 08/30	8271116L30002PNW5 8230509L40006D8QX	HALF PRICE BANNERS KANSAS CITY MO NFHSNETWOR* C6CF07647A CHAMBLEE GA TOTAL \$3,242.89 AMY PETERS / Sub Acct Ending In		46.28 12.82
		nmary For KATHLEEN FITZ mber Ending In			
08/10	08/10	0	INDEED TORS ALISTIN TY		
8/16	08/10	1230202KF013S7B90 5545885KN05R3S4H4	INDEED JOBS AUSTIN TX CBI ONLINE DENVER CO		508.41
8/16	08/16	5545885KN05R3S4JX	CBI ONLINE DENVER CO		6.00 6.00
8/16	08/16	5545885KN05R3S99F	CBI ONLINE DENVER CO		6.00
8/19	08/19	5545885KT0601FVF7	CBI ONLINE DENVER CO		
8/20	08/20	5545885KS0636JRFJ	CBI ONLINE DENVER CO		6.00 6.00
	08/21	1230202KS00EYST3Z	INDEED JOBS AUSTIN TX		6.00
	08/26	5545885L006MQAMF9	CBI ONLINE DENVER CO		515.82
8/21					6.00
)8/21)8/26	08/29	5545885L30678YY1D	GBLONLINE DENVER GO		
08/21 08/26 08/29	08/29 09/02	5545885L306Z8YY1D 1230202L6027JY0XL	CBI ONLINE DENVER CO INDEED JOBS AUSTIN TX		6.00 201.62
08/21 08/26 08/29 09/02			INDEED JOBS AUSTIN TX TOTAL		201.62



Transaction Details

Trans	Post	Reference Number	Description	Credits	Charges
		nmary For TAYLOR TRELK mber Ending In	A.		
08/12	08/12	5543286KH5VQF77GQ	TST*CITY ON A HILL - L LEADVILLE CO		15.62
08/12	08/12	0531461KJ00QNB7K6	HIGH MOUNTAIN PIES LEADVILLE CO		78.33
08/28	08/28	5548872L20BSRGLZ7	CO DRIVER SERVI EMV DENVER CO		12.17
08/29	08/29	5548872L30Q0718YR	CO DRIVER SERVI EMV DENVER CO		12.17
08/29	08/29	5548872L30Q071991	CO DRIVER SERVI EMV DENVER CO		20.73
08/31	08/31	0531461L400E61B31	HIGH MOUNTAIN PIES LEADVILLE CO		265.17
			TOTAL \$404.19		
			TAYLOR TRELKA / Sub Acct Ending In		

Report Date	09/08/24 10:59	PM	I	Lake Count	y School District R1		Page No	1
Check Date	08/01/24 - 08/3	31/24		Vendo	r Detail Report		FMVEN10A	
Vendor	Check Key	Check Date	Invoice No	Po No	Description	Account No		Amount
401 (K) VOL. I	NVESTMENT PLAN	175						
	0100639554	08/23/24	08-29-2024_3		8/401K	5-10-000-00-0000-7477-000-000000		4,267.67
						Check Tota	1 —	4,267.67
						Vendor Tota	ı —	4,267.67
A-1 COLLECTION		13358						
	0100103128	08/23/24	23-AUG-24		PAYROLL LIABILITIES	5-10-000-00-0000-7421-000-000000		664.68
						Check Tota	1	664.68
						Vendor Tota	1 —	664.68
ACORN PETROLEU	-	270	1075000					
	0100103043	08/09/24	1265238		7/16-7/31 / FUEL EARLY PA DISCOUNT	Y 5-10-720-27-2700-0626-000-000000		-2.34
	0100103043	08/09/24	1265238		7/16-7/31 / FUEL BUS 2 50%	5-22-101-01-2100-0510-000-007287		66.32
	0100103043	08/09/24	1265238		7/16-7/31 / FUEL BUS 2 50%	5-22-100-00-2100-0510-000-008287		66.32
	0100103043	08/09/24	1265238		7/16-7/31 / FUEL	5-10-720-27-2700-0626-000-000000		494.49
	0100103043	08/09/24	1265238		7/16-7/31 / FUEL	5-10-710-26-2600-0626-000-000000		195.93
						Check Tota	1 —	820.72
	0100103098	08/23/24	1267295		8/1-8/15 / FUEL	5-10-710-26-2600-0626-000-000000		160.26
	0100103098	08/23/24	1267295		8/1-8/15 / FUEL	5-10-720-27-2700-0626-000-000000		1,053.68
	0100103098	08/23/24	1267295		8/1-8/15 / FUEL EARLY PA DISCOUNT	Y 5-10-720-27-2700-0626-000-000000		-3.44
	0100103098	08/23/24	001266982		DEF FOR BUSES	5-10-720-27-2700-0431-000-000000		275.00
						Check Tota	1 —	1,485.50
						Vendor Tota	1 —	2,306.22
ADAMS STATE UN		1621						
	0100103065	08/16/24	08-12-2024_22		9/7 HS XC ENTRY FEE JOE I VIGIL INVITE	5-10-301-14-1800-0584-000-000000		300.00
						Check Tota	1	300.00
	10	055				Vendor Tota	ı —	300.00
AFSCME COUNCIL		257	00.000			5 10 000 00 0000 5401 000 000000		64.00
	0100103129 0100103129	08/23/24 08/23/24	23-AUG-24 23-AUG-24		PAYROLL LIABILITIES PAYROLL LIABILITIES	5-10-000-00-0000-7421-000-000000 5-21-000-00-0000-7421-000-000000		64.30 153.20
						Check Tota	1 —	217.50
						Vendor Tota	1 —	217.50

Report Date	09/08/24 10:59	PM		Lake County	y School District R1		Page No 2
Check Date	08/01/24 - 08/3	31/24		Vendo	r Detail Report		FMVEN10A
Vendor	Check Key	Check Date	Invoice No	Po No	Description	Account No	Amount
AGPARTS WORLDW	IDE, INC	30899					
	0100103044	08/09/24	103289	250086	QUOTE #215704 TECH SUPPLY	5-10-602-20-2290-0610-000-000000	2,262.50
						Check Total	2,262.50
						Vendor Total	2,262.50
ALPHA SECURITY		31151					
	0100103066	08/16/24	12667	250119	FY25 CAMERA SYSTEM MONITORING & MAINTENA	5-10-710-26-2600-0300-000-000000	12,784.20
						Check Total	12,784.20
						Vendor Total	12,784.20

Lake County School District R1

Page No 3

Report Date 09/08/24 10:59 PM

Check Date	08/01/24 - 08/	/31/24		Vend	lor Detail Report		FMVEN10A
Vendor	Check Key	Check Date	Invoice No	Po No	Description	Account No	Amount
AMAZON.COM		4304					
	0100103045	08/09/24	13FP-LCWK-3LCV	250082	SEE ATTACHED ORDER FOR B LOVELY	5-10-100-24-2410-0610-000-000000	303.50
						Check Total	303.50
	0100103067	08/16/24	1Ј3W-КQ3M-СWНҮ	250103	PLEASE SEE ONLINE ORDER # 111-7924790-15	5-43-602-00-4000-0730-000-000000	899.90
	0100103067	08/16/24	1GYD-3HTD-GQ4F	250112	TECH SUPPLY	5-10-602-20-2290-0610-000-000000	293.14
	0100103067	08/16/24	1KCH-FNCW-JQWK	250101	PLEASE SEE ONLINE ORDER #111-3875548-648	5-10-101-10-0800-0610-000-000000	575.54
	0100103067	08/16/24	1HWW-TYNC-474D	250110	PLEASE SEE ONLINE ORDER #111-1225132-320	5-10-101-10-0800-0610-000-000000	91.98
	0100103067	08/16/24	1N9X-D3GM-XC1Y	250096	PLEASE SEE ONLINE ORDER 111-1112257-9309	5-10-101-24-2410-0610-000-000000	186.19
	0100103067	08/16/24	14WV-GXGX-W74V	250095	TECH SUPPLY	5-10-602-20-2290-0610-000-000000	433.70
						Check Total	2,480.45
							2,100,10
	0100103099	08/23/24	1N9G-QDVQ-Y4XK	250131		5-27-971-24-3330-0610-000-008600	62.63
	0100103099	08/23/24	1DJ1-R1NG-F6QF	250089	TECH SUPPLY	5-10-602-20-2290-0730-000-000000	438.06
	0100103099	08/23/24	1N9G-QDVQ-Y4XK	250131		5-19-971-00-0040-0610-000-003897	28.47
	0100103099	08/23/24	1NL3-RRNW-7XKJ	250109		5-27-971-24-3330-0610-000-008600	44.54
	0100103099	08/23/24	13GJ-JJMJ-LHNW	250124		5-19-971-00-0040-0610-000-003897	23.70
	0100103099	08/23/24	1GMP-66XV-F3G9	250107	DO SUPPLIES	5-10-602-10-0090-0610-000-000000	209.99
	0100103099	08/23/24	171W-XCX6-1YDD	250073	MAINTENANCE SUPPLY - FEDERICO FIELD	5-22-301-00-2100-0430-000-001226	175.95
	0100103099	08/23/24	13GJ-JJMJ-LHNW	250124		5-27-971-24-3330-0610-000-008600	52.16
	0100103099	08/23/24	13GJ-JJMJ-LHNW	250124	PROGRAM SUPPLIES	5-26-971-33-3310-0610-000-000000	18.97
	0100103099	08/23/24	11WK-VPXY-41WL	250093	FRONT OFFICE SUPPLIES	5-10-100-24-2410-0610-000-000000	55.69
	0100103099	08/23/24	16DT-KWPC-XNKH	250123	TACHIKARA TV6 NYLON VOLLEYBALL CARRY BAG	5-10-201-14-1832-0610-000-000000	40.36
	0100103099	08/23/24	16DT-KWPC-XNKH	250123	NIKE ESSENTIAL BALL PUMP (VOLT)	5-10-301-24-2410-0610-000-000000	13.89
	0100103099	08/23/24	13HN-JGDX-LX6H	250125	LOVELY/EXTRA SUPPLIES	5-10-100-10-0010-0610-000-000000	55.30
	0100103099	08/23/24	1GYD-3HTD-G64X	250099	PROGRAM SUPPLIES	5-26-971-33-3310-0610-000-008575	90.53
	0100103099	08/23/24	1NL3-RRNW-7XKJ	250109		5-19-971-00-0040-0610-000-003897	20.24
	0100103099	08/23/24	1NL3-RRNW-7XKJ	250109	CLASSROOM SUPPLIES	5-26-971-33-3310-0610-000-000000	16.19
	0100103099	08/23/24	1PDR-JWC7-W6D3	250088	PK PROGRAM SUPPLIES	5-26-971-33-3310-0610-000-008575	304.79
	0100103099	08/23/24	1PDR-JWC7-W6D3	250088	EHS CLASSROOM SUPPLIES	5-27-971-01-3330-0610-000-008600	38.97
	0100103099	08/23/24	1DJ1-R1NG-F6QF	250089	OFFICE SUPPLY	5-10-602-10-0090-0610-000-000000	34.70
	0100103099	08/23/24	1N9G-QDVQ-Y4XK	250131	CLASSROOM SUPPLY	5-26-971-33-3310-0610-000-000000	22.77
			~ ~ ~			Check Total	1,747.90
	0100100105	00/00/01	1	050151			
	0100103137	08/30/24	1HH3-FM4C-MK64	250151	SPRINKLER HEADS FOR FEDERICO FIELD	5-22-301-00-2100-0430-000-001226	203.72
	0100103137	08/30/24	1QLH-FNXL-N9DY		MAINTENANCE SUPPLY	5-10-710-26-2600-0610-000-000000	605.80
	0100103137	08/30/24	1G9J-WCX7-6F7R	250133	TONER FOR PRINTER	5-10-602-20-2290-0610-000-000000	45.98
	0100103137	08/30/24	1HPV-PDW7-VFGY	250138	PLEASE SEE ONLINE ORDER # 111-4009831-02	5-10-101-10-0010-0610-000-000000	55.66

Lake County School District R1

Report Date 09/08/24 10:59 PM

Page No 4

FMVEN10A

Vendor Detail Report

Check Date 08/01/24 - 08/31/24

				10110	di Desail Repeis		
Vendor	Check Key	Check Date	Invoice No	Po No	Description	Account No	Amount
AMAZON.COM		4304					
C	0100103137	08/30/24	1X4V-RKQJ-6HDW	250139	PLEASE SEE ONLINE ORDER # 111-6594460-54	5-10-101-10-0010-0640-000-000000	20.21
C	0100103137	08/30/24	1W6N-HRLX-DK1L	250140	AZARXIS RUNNING BIB COMPETITOR NUMBERS W	5-10-201-14-1878-0610-000-000000	37.49
C	0100103137	08/30/24	1W6N-HRLX-DK1L	250140		5-10-301-14-1878-0610-000-000000	37.49
C	0100103137	08/30/24	1V7F-LD6D-RMKG	250144	LOVELY/OFFICE/CASEY	5-10-100-10-0010-0610-000-000000	168.45
C	0100103137	08/30/24	1V7F-LD6D-RMKG	250144		5-10-100-10-0200-0610-000-000000	28.78
C	0100103137	08/30/24	1V7F-LD6D-RMKG	250144		5-10-100-24-2410-0610-000-000000	25.99
C	0100103137	08/30/24	1XYJ-9XDV-Q9L6	250145	PLEASE SEE ONLINE ORDER #111-3207032-464	5-10-101-10-0010-0610-000-000000	44.97
C	0100103137	08/30/24	1QF7-C94C-QKHL	250141	ADMIN SUPPLY - PHONE CHARGER AND CASE	5-22-602-00-2100-0610-000-001207	43.09
C	0100103137	08/30/24	1CJ6-YL71-LTQK	250127	PJD SUPPLIES	5-22-602-00-0090-0610-000-001207	208.90
						Check Total	1,526.53
						Vendor Total	6,058.38
AMERICAN FIDELITY	ASSURANCE	3685					
C	0100103130	08/23/24	23-AUG-24		PAYROLL LIABILITIES	5-21-000-00-0000-7421-000-000000	118.09
C	0100103130	08/23/24	23-AUG-24		PAYROLL LIABILITIES	5-10-000-00-0000-7421-000-000000	476.36
C	0100103130	08/23/24	23-AUG-24		PAYROLL LIABILITIES	5-22-000-00-0000-7421-000-000000	85.44
C	0100103130	08/23/24	23-AUG-24		PAYROLL LIABILITIES	5-21-000-00-0000-7421-000-000000	31.80
	0100103130	08/23/24	23-AUG-24		PAYROLL LIABILITIES	5-19-000-00-0000-7421-000-000000	204.28
	0100103130	08/23/24	23-AUG-24		PAYROLL LIABILITIES	5-10-000-00-0000-7421-000-000000	4,171.50
C	0100103130	08/23/24	23-AUG-24		PAYROLL LIABILITIES	5-22-000-00-0000-7421-000-000000	175.84
	0100103130	08/23/24	23-AUG-24		PAYROLL LIABILITIES	5-26-000-00-0000-7421-000-000000	92.14
C	0100103130	08/23/24	23-AUG-24		PAYROLL LIABILITIES	5-27-000-00-0000-7421-000-000000	235.90
						Check Total	5,591.35
						Vendor Total	5,591.35
AMPLIFY		23809					
C	0100103068	08/16/24	INV-272939	250026	QUOTE Q-297283-1 FY25 BOOS 1 YR ANNUAL	r 5-22-100-02-0010-0610-000-005371	4,750.00
						Check Total	4,750.00
C	0100103138	08/30/24	INV-261170	240714	SEE ATTACHED AMPLIFY QUOTE #Q-376914-3 F	5-22-100-02-0010-0610-000-005371	20,803.85
						Check Total	20,803.85
						Vendor Total	25,553.85

Report Date	09/08/24 10:59	PM	I	ake Coun	ty School District R1		Page No	5
Check Date	08/01/24 - 08/	/31/24		Vend	or Detail Report		FMVEN10A	
Vendor	Check Key	Check Date	Invoice No	Po No	Description	Account No		Amount
ANTHEM LIFE IN	SURANCE CO.	398						
	0100103131	08/23/24	23-AUG-24		PAYROLL LIABILITIES	5-10-000-00-0000-7421-000-000000		177.87
	0100103131	08/23/24	23-AUG-24		PAYROLL LIABILITIES	5-22-000-00-0000-7421-000-000000		22.11
						Check Tota	1	199.98
						Vendor Tota	1 —	199.98
ARBITER PAY TR	UST ACCOUNT	26476						
	0100103100	08/23/24	08-16-2024_12		FY25 OFFICIALS PAY ACCT 1452113174	5-10-301-14-1886-0391-000-000000		1,000.00
	0100103100	08/23/24	08-16-2024_12		FY25 OFFICIALS PAY ACCT 1452113174	5-10-301-14-1832-0391-000-000000		3,240.00
	0100103100	08/23/24	08-16-2024_12		FY25 OFFICIALS PAY ACCT 1452113174	5-10-301-14-1850-0391-000-000000		1,000.00
						Check Tota	1 —	5,240.00
ARI WEINSTEIN		42153				Vendor Tota	1	5,240.00
ARI WEINSTEIN	0100103042	42153 08/01/24	08-01-2024_1		PAY FOR ORIENTATION PRIOR	5-10-301-10-1500-0110-201-000000		299.80
					TO RESIGNING		, —	299.80
						Check Tota	1	299.80
BC SERVICES, I	NC	38717				Vendor Tota	1	299.80
De DERVICED, I	0100103132	08/23/24	23-AUG-24		PAYROLL LIABILITIES	5-21-000-00-0000-7421-000-000000		27.31
	0100105152	00/23/24	23-A06-24		FAIROLD DIADIDITIES	Check Tota	. —	27.31
						CHECK TOTA	T	27.51
						Vendor Tota	1 —	27.31
BIGHORN HARDWA		93	00 10 0001 55					
	0100103069	08/16/24	08-12-2024_21		7/CHARGES ACCT 30030 MAINTENANCE	5-10-710-26-2600-0430-000-000000		624.61
	0100103069	08/16/24	08-12-2024_21		7/CHARGES ACCT 30030 CUSTODIAL	5-10-710-26-2600-0610-000-000000		500.77
						Check Tota	1 —	1,125.38
	au aauoot	65				Vendor Tota	ı —	1,125.38
BUENA VISTA HI	GH SCHOOL 0100103139	65 08/30/24	08-24-2024_3			E 5-10-301-14-1800-0810-000-000000		250.00
					8/30	Check Tota	1 —	250.00
						Vendor Tota	ı —	250.00

Check Date 08/01/24 08/01/24 08/01/24 Vendor Check Key Check Late Invices No Po No Description Account No CAPLAN & EARNEST, LLC. 3779 0100103101 08/23/24 213635 7/CHARGES ID 11842-06 5-10-602-10-0090-0300-0000000 Check Total CASE 3477 vendor FY24 CASE DUES-BARTLETT- TIER 7 ACTIVE 5-10-601-23-2321-0810-000-000000 Check Total CDE 3911 FY24 CASE DUES-BARTLETT- TIER 7 ACTIVE 5-10-601-23-2321-0810-000-000000 Check Total CDE 3911 FY24-CASE DUES-BARTLETT- TIER 7 ACTIVE 5-10-601-23-2321-0810-000-000000 Check Total CDE 3911 FY22-23 DCMFZ 3010-CONC 5-22-600-000-0000-000-000272 Check Total CDE 3911 O10010310 08/23/24 08-16-2024_13 FY22-23 DCMFZ 3010-CONC 5-22-600-00-0000-00000-000000 Check Total CDM GOVEENMENT 17256 Check Total Vendor Total Vendor Total CDM GOVEENMENT 17256 AL2/K3U 250067 GUOTE NWGJ695 - MICROSOFT 5-10-602-10-0090-0612-000-000000 Check Total	A
CAPLAN & ENNEST, L.C. 3779 0100103101 08/23/24 213635 7/CHARGES ID 11842-06 5-10-602-10-0090-0300-000-00000 Check Total CASE 3477 Vendor Total Vendor Total 0100103070 08/16/24 08-12-2024_10 FY24 CASE DUES-BARTLETT- TIER 7 ACTIVE 5-10-601-23-2321-0810-000-000000 CDE 3911 Check Total Vendor Total CDE 3911 FY22-23 DCMFZ 3010-CONC 5-22-600-00-0000-0000-0002-702 CDM GOVERNMENT 17256 Check Total Vendor Total 0100103100 08/30/24 AA2JK3U 250067 QUOTE NWGJ695 - MICROSOFT 5-10-602-10-0090-0612-000-00000 CENTURYLINK 2139 Check Total Vendor Total Vendor Total CENTURYLINK 2139 08/30/24 08-16-2024_10 8/CHARGES 333927546 5-10-601-23-2391-0540-000-000000 0100103103 08/23/24 08-16-2024_10 8/CHARGES 333927546 5-10-601-23-2391-0540-000-000000 0100103103 08/23/24 08-16-2024_10 8/CHARGES 333927546 5-10-601-23-2391-0540-000-0000000 01000103103	
0100103101 08/23/24 213635 7/CHARGES ID 11842-06 5-10-602-10-0090-030-0000 Check Total Case 3477 0100103070 08/16/24 08-12-2024_10 F124 CASE DUES-BARTLETT- TIER 7 ACTIVE 5-10-601-23-2321-0810-000-00000 Check Total Check Total Out00103102 08/23/24 08-16-2024_13 F222-23 DCMEZ 3010-CONC 5-22-600-00-0000-0300-000-003272 Check Total Com GOVERNMENT 17256 010010310 08/30/24 AA2JK3U 250067 QUOTE MKAISES - MICROSOFF 5-10-601-23-2391-0540-000-00000 Check Total Check Total OUTO103103 08/23/24 08-15-2024_15 MICHARGES 333927546 5-10-601-23-2391-0540-000-00000 Check Total Check Total Check Total Check Total OUTO103103 08/23/24 08-15-2024_5 8/CHARGES 333927546 5-10-601-23-2391-0540-000-00000 Check Total CHECK Total OUTO103103 08/23/24 08-15-2024_5 8/CHARGES 333927546 <td< th=""><th>Amount</th></td<>	Amount
CREE 3477 SHOR Total Vender Total 100103070 08/16/24 08-12-2024_10 FY24 CASE DUES-BARTIETT: THE 7 ACTIVE 5-10-601-23-2321-081-000-00000 COE 3911 Check Total Check Total 100103102 08/23/24 08-16-2024_13 FY24-CASE DUES-BARTIETT: THE 7 ACTIVE 5-10-601-23-2321-081-000-0002/72 COE 3911 08/23/24 08-16-2024_13 FY24-CASE DUES-BARTIETT: THE 7 ACTIVE 5-22-600-0.0000-3002-00-002/72 COE 3911 08/23/24 08-16-2024_13 FY24-CASE DUES-BARTIETT: THE 7 ACTIVE 5-22-600-0.0000-3002-00-002/72 COE 010103100 08/30/24 08-16-2024_13 FY24-CASE DUES-PARTIETT: THE 7 ACTIVE 5-10-601-23-2391-0500-000000 COE 010103100 08/30/24 08-16-2024_10 0000TE INVOJ695 - MICROSOFT 355 LICENSES 5-10-601-23-2391-0500-0000000 COE 010103103 08/23/24 08-16-2024_10 8/CHARGES 333927546 5-10-601-23-2391-0500-00000000 COE 0100103103 08/23/24 08-16-2024_10 8/CHARGES 33366749 5-10-601-23-2391-0500-00000000 COE 0100103103 08/23/24 08-16-2024_10 8/CHARGES 33366749 5-10-601-23-2391-050	
CASE 3477 5100103070 08/16/24 08-12-2024_10 FY24 CASE DUES-BATLETT ILETT ILETT ILETT ILETT ILETT ILETT ILETT ILETT ILETT ILETTI ILETT	1,917.00
CASE 3477 0100103070 08/16/24 08-12-2024_10 PT24 CASE DUES-BARTLETT THE 7 ACTIVE 5-10-601-23-2321-0610-000-000000 CDE 3911 Check Total - 0100103102 08/23/24 08-16-2024_13 FY22-23 DCMF2 3010-CONC ENRL RTN FUNDS 5-22-600-000000-0002072 CDW GOVERNMENT 100103102 08/30/24 AA2JK3U 250067 QUOTE NNGJ695 - MICROSOFT 365 LICENSES 5-10-601-23-2391-0540-000-00000 CDW GOVERNMENT 100103103 08/23/24 08-16-2024_10 QUOTE NNGJ695 - MICROSOFT 365 LICENSES 5-10-601-23-2391-0540-000-000000 CENTURYLINK 100103103 08/23/24 08-16-2024_10 8/CHARGES 333927546 5-10-601-23-2391-0540-000-000000 0100103103 08/23/24 08-16-2024_10 8/CHARGES 333927546 5-10-601-23-	1,917.00
0100103070 08/16/24 08-12-2024_10 FY24 CASE DUES-BARTLETH TIER 7 ACTIVE 5-10-601-23-2321-0810-000-000000 CDE 3911 010103102 08/23/24 08-16-2024_13 FY22-23 DCMFZ 3010-CONC ENRL RTN FUNDS 5-22-600-00-0000-3000-000-00372 CDE 3911 010103140 08/30/24 AA2JK3U 250067 000TE NNG7695 - MICROSOFT 365 LICENSES 5-10-602-10-0090-0612-000-000000 CDE CONTRYLINK 17256 0100103103 AA2JK3U 250067 0UOTE NNG7695 - MICROSOFT 365 LICENSES 5-10-602-10-0090-0612-000-000000 CENTURYLINK 0100103103 08/23/24 08-16-2024_6 08-16-2024_7 8/CHARGES 333927546 8/CHARGES 333927546 5-10-601-23-2391-0540-000-000000 5-10-601-23-2391-0540-000-000000 CENTURYLINK 0100103103 08/23/24 08-16-2024_6 08-16-2024_7 8/CHARGES 333927546 8/CHARGES 333927546 5-10-601-23-2391-0540-000-000000 Check Total CENTURYLINK 0100103103 08/23/24 08-16-2024_6 08-16-2024_7 8/CHARGES 333927546 8/CHARGES 333927546 5-10-601-23-2391-0540-000-0000000 Check Total CENTURYLINK CINCLARCES CINCLARGES 333927546 8/CHARGES 33391424 5-10-601-23-2391-0540-000-0000000 CINCLARGES 333927546 5-10-601-23-2391-0540-000-0000000 CINCLARGES 8/CHARGES 33390152 5-10-601-23-2391-0540-000-0000000 <td>1,917.00</td>	1,917.00
CDF 3911 010103102 08/23/24 08-16-2024_13 FY22-23 DCMFZ 3010-CONC ENRL RIN FUNDS 5-22-600-00-0000-3000-000-003272 CDF 3911 0100103102 08/23/24 08-16-2024_13 FY22-23 DCMFZ 3010-CONC ENRL RIN FUNDS 5-22-600-00-0000-0002072 CDW GOVERNMENT 17256 0100103140 08/30/24 AA2JK3U 250067 000TE NNGJ695 - MICROSOFT 365 LICENSES 5-10-602-10-0090-0612-000-00000 CDW GOVERNMENT 17256 0100103103 08/23/24 08-16-2024_6 8/CHARGES 333927546 5-10-601-23-2391-0540-000-000000 CDW GOVERNMENT 2139 0100103103 08/23/24 08-16-2024_6 8/CHARGES 333927546 5-10-601-23-2391-0540-000-000000 CENTURYLINK 0100103103 08/23/24 08-16-2024_9 8/CHARGES 333927546 5-10-601-23-2391-0540-000-000000 0100103103 08/23/24 08-16-2024_9 8/CHARGES 333927546 5-10-601-23-2391-0540-000-000000 0100103103 08/23/24 08-16-2024_8 8/CHARGES 334066972 5-10-601-23-2391-0540-000-000000 0100103103 08/23/24 08-16-2024_8 8/CHARGES 334066972 5-10-601-23-2391-0540-000-000000 0100103103 08/23	680.00
CDE 3911 010103102 08/32/40 08-16-2024_13 FY22-23 DCMFZ 3010-COX ENRL RTN FUNDS 5-22-600-0.000-3002-000-003272 CDW GOVERNMENT 17256 010103140 88/30/24 AA2JK3U 25007 QUOTE NWGJ555 - MICROSOFT 365 LICENSES 5-10-602-10-009-0612-000-000000 CDW GOVERNMENT 100103140 08/30/24 AA2JK3U 25007 QUOTE NWGJ555 - MICROSOFT 365 LICENSES 5-10-602-10-009-0612-000-000000 CRENTURYLINK 100103103 08/23/24 08-16-2024_0 8/CHARGES 333927546 5-10-601-23-2391-054-000-0000000 1010103103 08/23/24 08-16-2024_0 8/CHARGES 333597459 5-10-601-23-2391-054-000-0000000 1010103103 08/23/24 08-16-2024_0 8/CHARGES 33367749 5-10-601-23-2391-054-000-0000000 1010103103 08/23/24 08-16-2024_0 8/CHARGES 3340572 5-10-601-23-2391-054-000-000000 1010103103 08/23/24 08-16-2024_0 8/CHARGES 3340572 5-10-601-23-2391-054-000-000000 1010103103 08/23/24 08-16-2024_0 8/CHARGES 3340572 5-10-601-23-2391-054-000-000000 1010103103 08/23/24 08-16-2024_0 8/CHARGES 33405672	
CDE 3911 010103102 08/23/24 08-16-2024_13 FY22-23 DCMFZ 3010-CONC ENRL RTN FUNDS 5-22-600-00.0000-3000-000-003272 CDW GOVERNMENT 17256 Check Total Check Total 010103100 08/30/24 AA2JK3U 250067 QUOTE NWGJ695 - MICROSOFT 5-10-602-10-0090-0612-000-00000 CDW GOVERNMENT 17256 Check Total Check Total 010103100 08/30/24 AA2JK3U 250067 QUOTE NWGJ695 - MICROSOFT 5-10-602-10-0090-0612-000-000000 CENTURYLINK 2139 Check Total Check Total Check Total 010103103 08/23/24 08-16-2024_6 8/CHARGES 333927546 5-10-601-23-2391-0540-000-000000 010103103 08/23/24 08-16-2024_9 8/CHARGES 333927546 5-10-601-23-2391-0540-000-000000 010103103 08/23/24 08-16-2024_9 <td>680.00</td>	680.00
0100103102 08/23/24 08-16-2024_13 FY22-23 DCMFZ 3010-CONC ENRIL RIN FUNDS 5-22-600-00-0000-3000-000-003272 Check Total Image: Check Total Image: Check Total Image: Check Total COM GOVERNMENT 17256 Image: Check Total Image: Check Total 0100103140 08/30/24 AA2JK3U 250067 QUOTE NWGJ695 - MICROSOFT 5-10-602-10-0090-0612-000-000000 365 LICENSES Check Total Image: Check Total Image: Check Total Image: Check Total CENTURYLINK 1010103103 08/23/24 08-16-2024_6 8/CHARGES 333927546 5-10-601-23-2391-0540-000-000000 Image: Check Total 0100103103 08/23/24 08-16-2024_10 8/CHARGES 333667499 5-10-601-23-2391-0540-000-000000 Image: Check Total 0100103103 08/23/24 08-16-2024_20 8/CHARGES 333591424 5-10-601-23-2391-0540-000-000000 Image: Check Total 0100103103 08/23/24 08-16-2024_20 8/CHARGES 333591424 5-10-601-23-2391-0540-000-000000 Image: Check Total 0100103103 08/23/24 08-16-2024_20 8/CHARGES 333591424 5-10-601-23-2391-0540-000-000000 Image: Check Total 0100103103 08/23/24 <t< td=""><td>680.00</td></t<>	680.00
CDW GOVERNMENT 17256 Vendor Total 0100103140 08/30/24 AA2JK3U 250067 QUOTE NNRG1695 - MICROSOFT 5-01-602-10-0090-0612-000-000000 365 LICENSES Check Total Check Total Centreria 0100103103 08/32/24 08-16-2024_6 8/CHARGES 333927546 5-10-601-23-2391-0540-000-000000 0100103103 08/23/24 08-16-2024_6 8/CHARGES 333667499 5-10-601-23-2391-0540-000-000000 0100103103 08/23/24 08-16-2024_8 8/CHARGES 333667499 5-10-601-23-2391-0540-000-000000 0100103103 08/23/24 08-16-2024_8 8/CHARGES 333667499 5-10-601-23-2391-0540-000-000000 0100103103 08/23/24 08-16-2024_8 8/CHARGES 33466972 5-10-601-23-2391-0540-000-000000 0100103103 08/23/24 08-16-2024_8 8/CHARGES 334086972 5-10-601-23-2391-0540-000-000000 0100103103 08/23/24 08-16-2024_8 8/CHARGES 334086972 5-10-601-23-2391-0540-000-000000 0100103103 08/23/24 08-16-2024_8 8/CHARGES 334086972 5-10-601-23-2391-0540-000-000000 Ch	22,989.60
CDW GOVERNMENT 17256 0100103140 08/30/24 AA2JK3U 250067 QUOTE NWGJ695 - MICROSOFT 5-10-602-10-0090-0612-000-000000 Genek Total Centrylink Centrylink S-10-601-23-2391-0540-000-000000 0100103103 08/23/24 08-16-2024_6 8/CHARGES 333927546 5-10-601-23-2391-0540-000-000000 Wendor Total 0100103103 08/23/24 08-16-2024_9 8/CHARGES 333667499 5-10-601-23-2391-0540-000-000000 Check Total 0100103103 08/23/24 08-16-2024_9 8/CHARGES 333591424 5-10-601-23-2391-0540-000-000000 Check Total 0100103103 08/23/24 08-16-2024_8 8/CHARGES 333591424 5-10-601-23-2391-0540-000-000000 Check Total 0100103103 08/23/24 08-16-2024_7 8/CHARGES 334066972 5-10-601-23-2391-0540-000-000000 Check Total CHeck Total	22,989.60
0100103140 08/30/24 AA2JK3U 250067 QUOTE NWGJ695 - MICROSOFT 5-10-602-10-0090-0612-000-000000 Check Total Vendor Total 0100103103 08/23/24 08-16-2024_6 8/CHARGES 333927546 5-10-601-23-2391-0540-000-000000 0100103103 08/23/24 08-16-2024_9 8/CHARGES 333667499 5-10-601-23-2391-0540-000-000000 0100103103 08/23/24 08-16-2024_8 8/CHARGES 334153508 5-10-601-23-2391-0540-000-000000 0100103103 08/23/24 08-16-2024_8 8/CHARGES 33499 5-10-601-23-2391-0540-000-000000 0100103103 08/23/24 08-16-2024_8 8/CHARGES 334153508 5-10-601-23-2391-0540-000-000000 0100103103 08/23/24 08-16-2024_8 8/CHARGES 334086972 5-10-601-23-2391-0540-000-000000 Check Total Check Total Check Total Check Total	22,989.60
365 LICENSES Check Total CenturyLink 0100103103 08/23/24 08-16-2024_0 8/CHARGES 333927546 5-10-601-23-2391-0540-000-000000 00000000 0100103103 08/23/24 08-16-2024_0 8/CHARGES 333667499 5-10-601-23-2391-0540-000-000000 000000000000000000000000000000000000	16,175.96
CENTURYLINK 2139 0100103103 08/23/24 08-16-2024_6 8/CHARGES 333927546 5-10-601-23-2391-0540-000-000000 0100103103 08/23/24 08-16-2024_10 8/CHARGES 333667499 5-10-601-23-2391-0540-000-000000 0100103103 08/23/24 08-16-2024_9 8/CHARGES 333657499 5-10-601-23-2391-0540-000-000000 0100103103 08/23/24 08-16-2024_9 8/CHARGES 334153508 5-10-601-23-2391-0540-000-000000 0100103103 08/23/24 08-16-2024_7 8/CHARGES 333591424 5-10-601-23-2391-0540-000-000000 0100103103 08/23/24 08-16-2024_7 8/CHARGES 334086972 5-10-601-23-2391-0540-000-000000 0100103103 08/23/24 08-16-2024_7 8/CHARGES 334086972 5-10-601-23-2391-0540-000-000000 CHEAK Vendor Total Check Total Check Total Check Total	
CENTURYLINK 2139 0100103103 08/23/24 08-16-2024_6 08-16-2024_10 08-16-2024_10 08/23/24 08-16-2024_9 08/23/24 08-16-2024_8 8/CHARGES 333667499 5-10-601-23-2391-0540-000-00000 5-10-601-23-2391-0540-000-00000 010103103	16,175.96
0100103103 08/23/24 08-16-2024_6 8/CHARGES 333927546 5-10-601-23-2391-0540-000-000000 0100103103 08/23/24 08-16-2024_10 8/CHARGES 333667499 5-10-601-23-2391-0540-000-000000 0100103103 08/23/24 08-16-2024_9 8/CHARGES 333591424 5-10-601-23-2391-0540-000-000000 0100103103 08/23/24 08-16-2024_8 8/CHARGES 333591424 5-10-601-23-2391-0540-000-000000 0100103103 08/23/24 08-16-2024_7 8/CHARGES 334086972 5-10-601-23-2391-0540-000-000000 Check Total	16,175.96
0100103103 08/23/24 08-16-2024_10 8/CHARGES 333667499 5-10-601-23-2391-0540-000-000000 0100103103 08/23/24 08-16-2024_9 8/CHARGES 334153508 5-10-601-23-2391-0540-000-000000 0100103103 08/23/24 08-16-2024_8 8/CHARGES 333591424 5-10-601-23-2391-0540-000-000000 0100103103 08/23/24 08-16-2024_7 8/CHARGES 334086972 5-10-601-23-2391-0540-000-000000 Check Total	77.45
0100103103 08/23/24 08-16-2024_8 8/CHARGES 333591424 5-10-601-23-2391-0540-000-000000 0100103103 08/23/24 08-16-2024_7 8/CHARGES 334086972 5-10-601-23-2391-0540-000-000000 Check Total Vendor Total	991.58
0100103103 08/23/24 08-16-2024_7 8/CHARGES 334086972 5-10-601-23-2391-0540-000-000000 Check Total Vendor Total 7	88.04
CHSAA 7	73.27
CHSAA 7 Vendor Total	243.68
CHSAA 7	1,474.02
	1,474.02
	4,538.00
MEMBERSHIP/PARTICIPATION DUES/FEES	,
Check Total	4,538.00
0100103141 08/30/24 25-0612 COURTESY CARD-FEDERICO 5-10-301-14-1800-0810-000-000000	70.00
Check Total	70.00
Vendor Total	4,608.00

Report Date	09/08/24 10:59	PM	I	Lake Count	ty School District R1		Page No 7
Check Date	08/01/24 - 08/3	31/24		Vendo	or Detail Report		FMVEN10A
Vendor	Check Key	Check Date	Invoice No	Po No	Description	Account No	Amount
COLO. DEPT. OF	REVENUE	100					
	0100639556	08/23/24	08-29-2024_5		8/SIT	5-10-000-00-0000-7471-000-000000	23,461.00
						Check Total	23,461.00
	0100639559	08/21/24	08-21-2024_2		TRAIL 100 BUS DRIVER SIT	5-10-000-00-0000-7471-000-000000	245.00
						Check Total	245.00
COLO. RURAL SC	HOOLS ALLTANCE	1086				Vendor Total	23,706.00
COLO: KORAL DE	0100103105	08/23/24	24-1154		FY25 DUES	5-10-601-23-2321-0810-000-000000	1,872.60
	0100105105	00/25/21	21 1191		F125 D0E5	Check Total	
						CHECK TOTAL	1,0/2.00
						Vendor Total	1,872.60
COLORADO SCHOO	L MEDICAID CONSC						
	0100103046	08/09/24	1547		FY25 QTR 1 MEDICAID FEE	5-10-602-20-2130-0300-000-009003	631.00
						Check Total	631.00
COMBOINK.COM		42218				Vendor Total	631.00
COMBOINK.COM	0100100100		01.01	050100		5 10 600 00 0000 0610 000 00000	100.00
	0100103106	08/23/24	2181	250122	BLACK TONER FOR AFICIO SP4310N	5-10-602-20-2290-0610-000-000000	109.99
						Check Total	109.99
						Vendor Total	109.99

Report Date	09/08/24 10:59 H	PM	I	ake Count	ty School District R1		Page No	8
Check Date	08/01/24 - 08/3	1/24		Vendo	or Detail Report		FMVEN10A	
Vendor	Check Key	Check Date	Invoice No	Po No	Description	Account No		Amount
COMMERCIAL SPE	CIALTIES OF WEST	ERN C 28614						
	0100103071	08/16/24	9702	250120	FY25 FIRE ALARM INSPECTIONS - CCHS	5-10-710-26-2600-0300-000-000000		720.00
	0100103071	08/16/24	9701	250120	FY25 FIRE ALARM INSPECTIONS - CCHS	5-10-710-26-2600-0300-000-000000		1,500.00
	0100103071	08/16/24	9703	250120	FY25 FIRE ALARM INSPECTIONS - CCHS	5-10-710-26-2600-0300-000-000000		1,500.00
	0100103071	08/16/24	9700	250120	FY25 FIRE ALARM INSPECTIONS - CCHS	5-10-710-26-2600-0300-000-000000		720.00
						Check Tota	1	4,440.00
	0100103142	08/30/24	9704	250092	QUOTE 2407311J - WIRELESS PHONE SYSTEM C	5-43-602-00-4000-0720-000-000000		2,426.06
						Check Tota	1	2,426.06
	0100103143	08/30/24	9724	250166	FIRE ALARM MONITORING - LCES	5-10-710-26-2600-0300-000-000000		780.00
	0100103143	08/30/24	9725	250166	FIRE ALARM MONITORING - LCES	5-10-710-26-2600-0300-000-000000		780.00
	0100103143	08/30/24	9726	250166	FIRE ALARM MONITORING - LCES	5-10-710-26-2600-0300-000-000000		360.00
						Check Tota	1 —	1,920.00
CONSTRUCTION DANIE		110				Vendor Tota	1 —	8,786.06
COMMUNITY BANK	0100639552	110	08262024		8/TRAIL 100 BUS DRIVERS	E 10 000 00 0000 8102 000 000000		7 700 00
	0100639552	08/23/24	08262024		8/IRAIL IOU BUS DRIVERS	5-10-000-00-0000-8102-000-000000		7,700.00
						Check Tota	T	7,700.00
	0100639553	08/23/24	08-29-2024_2		8/PAYROLL	5-10-000-00-0000-8102-000-000000	5	533,000.00
						Check Tota	1 5	533,000.00
	NCE CORPORATION	41831				Vendor Tota	1 5	540,700.00
CREDII ACCEPIA	0100103133	08/23/24	23-AUG-24		PAYROLL LIABILITIES	5-10-000-00-0000-7421-000-000000		206.00
						Check Tota	ı —	206.00
DARLA STERKEL		42242				Vendor Tota	ı —	206.00
DARDA DIEKKEL	0100103144	42242 08/30/24	08-24-2024_2		MEAL ACCT REFUND #12722 M STERKEL	5-21-600-00-0000-1610-000-004555		49.50
					CIERCEI	Check Tota	ı —	49.50
						Vendor Tota	ı —	49.50

Report Date ())9/08/24 10:59	9 PM	:	Lake Coun	ty School District R1		Page No	9
Check Date 0	08/01/24 - 08/	/31/24		Vend	lor Detail Report		FMVEN10A	
Vendor	Check Key	Check Date	Invoice No	Po No	Description	Account No		Amount
DEPENDABLE AUTO	GLASS	23388						
	0100103072	08/16/24	12210		REPLACE SHED WINDOW AT LC	ES 5-10-710-26-2600-0300-000-000000		245.00
						Check Tota	1	245.00
						Vendor Tota	1	245.00
DISCOUNT SCHOOL	SUPPLY	2460						
	0100103145	08/30/24	P43068420101	250153	CHALKBOARD TREES	5-26-971-33-3310-0610-000-008575		462.95
	0100103145	08/30/24	P43059470101	250136	NATURE CARPET	5-26-971-33-3310-0610-000-008575		399.53
						Check Tota	1	862.48
						Vendor Tota	1	862.48
E.L. ACHIEVE, IN		40819						
	0100103047	08/09/24	34929	250032	SEE ATTACHED ESTIMATE 158 FOR LCIS WOR	29 5-10-602-10-0090-0640-000-000000		5,582.50
	0100103047	08/09/24	34928	250031	SEE ATTACHED ESTIMATE 15823REV	5-10-602-10-0090-0640-000-000000		4,514.40
						Check Tota	1 1	0,096.90
	0100103073	08/16/24	15764	250030	EL ACHIEVE PARTNERSHIP RENEWAL FEE ESTIM	5-10-602-20-2213-0350-000-000000		4,500.00
						Check Tota	1	4,500.00
						Vendor Tota	1 1	4,596.90
EMS LINQ, INC		38300						
	0100103146	08/30/24	C-130386	250118	SCHOOL BOARD SIGNATURE CHANGE	5-10-602-10-0090-0300-000-000000		200.00
						Check Tota	1	200.00
						Vendor Tota	1	200.00
ENETLEARNING/CO	LORADO THINKFI							
	0100103147	08/30/24	2024-0822		BOCES INDUCTION CLASSES	5-10-602-12-1700-0300-000-003130		2,475.00
						Check Tota	1	2,475.00
						Vendor Tota	1	2,475.00
FLESHER HINTON N		171	040501			5 10 101 10 1050 0400 000 000000		110 00
	0100103074	08/16/24	249521		INSTRUMENT REPAIR	5-10-101-10-1250-0430-000-000000		118.98
						Check Tota	1	118.98
						Vendor Tota	1	118.98

Report Date	09/08/24 10:59	РМ		Lake Count	y School District R1		Page No	10
Check Date	08/01/24 - 08/	31/24		Vendo	or Detail Report		FMVEN10A	
Vendor	Check Key	Check Date	Invoice No	Po No	Description	Account No		Amount
FLEX ACCOUNT A	DMINISTRATION A	MERICA 3686						
	0100103134	08/23/24	23-AUG-24		PAYROLL LIABILITIES	5-22-000-00-0000-7421-000-000000		113.61
	0100103134	08/23/24	23-AUG-24		PAYROLL LIABILITIES	5-10-000-00-0000-7421-000-000000		2,707.18
	0100103134	08/23/24	23-AUG-24		PAYROLL LIABILITIES	5-19-000-00-0000-7421-000-000000		14.89
	0100103134	08/23/24	23-AUG-24		PAYROLL LIABILITIES	5-26-000-00-0000-7421-000-000000		11.17
	0100103134	08/23/24	23-AUG-24		PAYROLL LIABILITIES	5-27-000-00-0000-7421-000-000000		48.40
	0100103134	08/23/24	23-AUG-24		PAYROLL LIABILITIES	5-21-000-00-0000-7421-000-000000		26.22
	0100103134	00/23/24	23-AUG-24		PAIROLL LIABILIIIES			
						Check Tota	L	2,921.47
FULL CIRCLE		1525				Vendor Tota	L —	2,921.47
FULL CIRCLE	0100103048	08/09/24	FE06124		5 & 6 / CONTRACTED EHS HOME VISITOR	5-27-971-01-3330-0300-000-008600		5,785.00
						Check Tota	1	5,785.00
GEORGE T. SAND	ERS CO.	778				Vendor Tota	1 —	5,785.00
	0100103148	08/30/24	15840889-00	250147	QUOTE #15840889-00 55 GALLONS 96% GLYC	5-10-710-26-2600-0430-000-000000		1,567.57
						Check Tota	1	1,567.57
GHL PROPERTY S	ERVICES LLC	42048				Vendor Tota	1 —	1,567.57
	0100103075	08/16/24	23212		8/5 8/6 8/8 INTERPRETATION	5-10-602-10-0090-0300-000-000000		2,559.51
						Check Tota	1 —	2,559.51
GRAINGER		3709				Vendor Tota	L —	2,559.51
	0100103076	08/16/24	9186953643		MAINTENANCE REPAIR	5-10-710-26-2600-0430-000-000000		287.16
	0100103076	08/16/24	9192656966		MAINTENANCE REPAIR MAINTENANCE REPAIR	5-10-710-26-2600-0430-000-000000		84.64
	0100103070	00/10/24	9192050900		MAINIENANCE REPAIR			
						Check Tota	1	371.80
	0100103107	08/23/24	9213857536		MAINTENANCE REPAIR	5-10-710-26-2600-0430-000-000000		316.68
						Check Tota	1 —	316.68
	0100103149	08/30/24	9221298301		MAINTENANCE REPAIR	5-10-710-26-2600-0430-000-000000		293.58
						Check Tota	1 —	293.58
						Vendor Tota	ı —	982.06

Report Date	09/08/24 10:59 H	PM	L	ake Coun	ty School District R1		Page No	11
Check Date	08/01/24 - 08/3	1/24		Vend	or Detail Report		FMVEN10A	
Vendor	Check Key	Check Date	Invoice No	Po No	Description	Account No		Amount
GREAT DIVIDE C	ONSULTING	42200						
	0100103077	08/16/24	1463	250114	SURVEY FOR PARCEL #R066548 - #1463	5-10-602-00-2518-0300-000-000000		750.00
						Check Total	L	750.00
						Vendor Total	L —	750.00
GRIZ 2 AUTO PA		10871						
	0100103108	08/23/24	08-16-2024_15		PARTS FOR BUSES & SUBURBAN	5-10-720-27-2700-0431-000-000000		650.19
						Check Total	L	650.19
						Vendor Total	L —	650.19
HEALY AWARDS		6043						
	0100103150	08/30/24	INV094202		FOOTBALL HELMET DECALS	5-10-301-14-1850-0610-000-000000		157.03
						Check Total	L	157.03
						Vendor Total	L —	157.03
HEARTLAND SCHO	0100103049	34525 08/09/24	HSSREC034487	250087	CONTRACT # 5253026-114-718	5-21-740-31-3100-0610-000-000000		1,920.00
		,			FY25 RENEW M			
						Check Total	L	1,920.00
HERALD DEMOCRA	T	60				Vendor Total	L	1,920.00
HERRID DENOCRA	0100103050	08/09/24	08-05-2024_12		FY25 LCHS SUBSCR RENEWAL	5-10-301-10-0030-0610-000-000000		20.00
	0100103050	08/09/24	08-05-2024_12		ACCT 1D145 FY25 LCHS SUBSCR RENEWAL	5-10-201-10-0020-0610-000-000000		20.00
					ACCT 1D145	Check Total	L —	40.00
	0100103051	08/09/24	08-05-2024_1		7A/CHARGES VACANCY ADS ACCT38171	5-10-601-23-2391-0540-000-000000		40.00
						Check Total	L —	40.00
	0100103109	08/23/24	08-16-2024_5		8/CHARGES ACCT 38171 VACANCY ADS	5-10-601-23-2391-0540-000-000000		195.00
						Check Total	L —	195.00
		0.7.7				Vendor Total	L —	275.00
HORACE MANN LI	FE INSURANCE CO. 0100103135	211 08/23/24	23-AUG-24		PAYROLL LIABILITIES	5-10-000-00-0000-7421-000-000000		275.72
					-	Check Total	L —	275.72
						Vendor Total	L —	275.72
						V611001 10Ca	-	213.12

Report Date	09/08/24 10:59	РМ	I	ake Coun	ty School District R1		Page No 12
Check Date	08/01/24 - 08/	31/24		Vend	or Detail Report		FMVEN10A
Vendor	Check Key	Check Date	Invoice No	Po No	Description	Account No	Amount
IMPRINTS LABEL	& DECAL	39322					
	0100103151	08/30/24	25608	250130	ESTIMATE#168 BARCODE LABELS	5-10-602-20-2290-0610-000-000000	420.00
						Check Total	420.00
INTERNAL REVEN		838				Vendor Total	420.00
INTERNAL REVEN			GD1 (1		DITING DENALETES AND	F 10 C01 02 0201 0010 000 000000	
	0100103152	08/30/24	CP161		FILING PENALTIES AND INTEREST FORM 720	5-10-601-23-2391-0810-000-000000	255.47
						Check Total	255.47
	0100639557	08/23/24	08-29-2024_6		8/FIT	5-10-000-00-0000-7472-000-000000	41,844.34
	0100639557	08/23/24	08-29-2024_6		8/FIT	5-10-000-00-0000-7428-000-000000	20,135.62
						Check Total	61,979.96
	0100639558	08/21/24	08-21-2024_1		TRAIL 100 BUS DRIVER FIT	5-10-000-00-0000-7472-000-000000	98.97
	0100639558	08/21/24	08-21-2024_1		TRAIL 100 BUS DRIVER FIT	5-10-000-00-0000-7428-000-000000	266.46
						Check Total	365.43
		246				Vendor Total	62,600.86
KAPLAN SCHOOL		346					
	0100103110 0100103110	08/23/24 08/23/24	0006971786R 0006970814	250090 250090	NOW AND FOREVER ENGLISH	5-26-971-33-3310-0610-000-008575 5-26-971-33-3310-0610-000-008575	606.28 400.00
	0100103110	08/23/24	0006970814	250090	NOW AND FOREVER ENGLISH		
						Check Total	1,006.28
KAREN JOHNSON		28703				Vendor Total	1,006.28
KAREN UCHNSON	0100103111	08/23/24	08-16-2024_14		REIMBURSE CLASSROOM SUPPLY	5-10-101-10-0010-0610-000-000000	220.62
			_			Check Total	220.62
						Vendor Total	220.62
KEPCO, ETC.	0100103078	7201 08/16/24	6265		NAME PLATES	5-10-101-10-0010-0550-000-000000	47.60
	01001030/8	08/10/24	0205		NAME PLAIES		
						Check Total	47.60
						Vendor Total	47.60

Report Date	Report Date 09/08/24 10:59 PM			Lake Coun	ty School District R1		Page No	13
Check Date	08/01/24 - 08/	31/24		Vend	or Detail Report		FMVEN10A	
Vendor	Check Key	Check Date	Invoice No	Po No	Description	Account No		Amount
KONICA MINOLTA		2292						
	0100103079	08/16/24	45319777		7/DISTRICT COPIERS	5-19-971-00-0040-0330-000-003897		280.63
	0100103079	08/16/24	45319777		7/DISTRICT COPIERS	5-10-602-10-0090-0330-000-000000		9,487.26
	0100103079	08/16/24	45319777		7/DISTRICT COPIERS	5-27-971-24-3330-0330-000-008600		561.29
	0100103079	08/16/24	45319777		7/DISTRICT COPIERS	5-27-971-01-3330-0330-000-008600		56.12
	0100103079	08/16/24	45319777		7/DISTRICT COPIERS	5-26-971-33-3330-0330-000-000000		224.51
						Check Tota	1 —	10,609.81
						Vendor Tota	1 —	10,609.81
KONICA MINOLTA	BUSINESS SOL.	4289						
	0100103153	08/30/24	9010075207		CANON COPIER MAINT CONTRA INVOICES	CT 5-10-602-10-0090-0330-000-000000		224.25
	0100103153	08/30/24	9009525045		CANON COPIER MAINT CONTRA INVOICES	CT 5-10-602-10-0090-0330-000-000000		224.25
	0100103153	08/30/24	9009801038		CANON COPIER MAINT CONTRA INVOICES	CT 5-10-602-10-0090-0330-000-000000		224.25
	0100103153	08/30/24	9009525044		CANON COPIER MAINT CONTRA INVOICES	CT 5-10-602-10-0090-0330-000-000000		224.25
	0100103153	08/30/24	9009525039		CANON COPIER MAINT CONTRA INVOICES	CT 5-10-602-10-0090-0330-000-000000		224.25
	0100103153	08/30/24	9009516283		CANON COPIER MAINT CONTRA INVOICES	CT 5-10-602-10-0090-0330-000-000000		224.25
	0100103153	08/30/24	9009525043		CANON COPIER MAINT CONTRA INVOICES	CT 5-10-602-10-0090-0330-000-000000		224.25
	0100103153	08/30/24	9009525047		CANON COPIER MAINT CONTRA INVOICES	CT 5-10-602-10-0090-0330-000-000000		224.25
						Check Tota	1	1,794.00
						Vendor Tota	1 —	1,794.00
LAKE COUNTY LA		370						
	0100103080	08/16/24	3050		7/DISPOSAL SERVICES ACCT L0029	5-10-710-26-2600-0421-000-000000		47.15
						Check Tota	1 —	47.15
		00014				Vendor Tota	1 —	47.15
LCEA		20214						
	0100103136	08/23/24	23-AUG-24		PAYROLL LIABILITIES	5-10-000-00-0000-7421-000-000000		2,882.68
	0100103136	08/23/24	23-AUG-24		PAYROLL LIABILITIES	5-22-000-00-0000-7421-000-000000		291.26
	0100103136	08/23/24	23-AUG-24		PAYROLL LIABILITIES	5-26-000-00-0000-7421-000-000000		104.97
	0100103136	08/23/24	23-AUG-24		PAYROLL LIABILITIES	5-27-000-00-0000-7421-000-000000		278.32
	0100103136	08/23/24	23-AUG-24		PAYROLL LIABILITIES	5-19-000-00-0000-7421-000-000000 Check Tota	1 —	141.77

3,699.00 Vendor Total

Report Date	09/08/24 10:59 B	PM	L	ake County	y School District R1		Page No	14
Check Date	08/01/24 - 08/3	1/24		Vendor	r Detail Report		FMVEN10A	
Vendor	Check Key	Check Date	Invoice No	Po No	Description	Account No		Amount
LEADVILLE LIONS	5 CLUB	6319						
	0100103052	08/09/24	08-05-2024_11		FY25 DUES SINGLE MEMBERSHIP	5-10-301-14-1800-0810-000-000000		85.00
						Check Total	-	85.00
						Vendor Total		85.00
LEADVILLE SANI		259						
	0100103154	08/30/24	08-24-2024_41		7&8/SEWER & SANITATION LCES ACCT 1177	5-26-971-33-3310-0810-000-000000		87.44
	0100103154	08/30/24	08-24-2024_41		7&8/SEWER & SANITATION LCES ACCT 1177	5-27-971-01-3330-0620-000-008600		76.51
	0100103154	08/30/24	08-24-2024_42		7&8/SEWER & SANITATION LCES ACCT 1177S	5-10-710-26-2600-0411-000-000000		640.93
	0100103154	08/30/24	08-24-2024_42		7&8/SEWER & SANITATION LCES ACCT 1177S	5-27-971-24-3330-0620-000-008600		197.21
	0100103154	08/30/24	08-24-2024_42		7&8/SEWER & SANITATION LCES ACCT 1177S	5-27-971-01-3330-0620-000-008600		69.02
	0100103154	08/30/24	08-24-2024_42		7&8/SEWER & SANITATION LCES ACCT 1177S	5-26-971-33-3310-0810-000-000000		78.88
	0100103154	08/30/24	08-24-2024_43		7&8/SEWER & SANITATION BUS ACCT 1173	5-10-710-26-2600-0411-000-000000		324.72
	0100103154	08/30/24	08-24-2024_41		7&8/SEWER & SANITATION LCES ACCT 1177	5-27-971-24-3330-0620-000-008600		218.59
	0100103154	08/30/24	08-24-2024_41		7&8/SEWER & SANITATION LCES ACCT 1177	5-10-710-26-2600-0411-000-000000		710.42
	0100103154	08/30/24	08-24-2024_40		7&8/SEWER & SANITATION ADMIN ACCT 1170	5-10-710-26-2600-0411-000-000000		212.86
	0100103154	08/30/24	08-24-2024_39		7&8/SEWER & SANITATION PITTS 1169S	5-10-710-26-2600-0411-000-000000		1,146.42
	0100103154	08/30/24	08-24-2024_38		7&8/SEWER & SANITATION PITTS ACCT 1169	5-10-710-26-2600-0411-000-000000		724.68
	0100103154	08/30/24	08-24-2024_37		7&8/SEWER & SANITATION LCHS ACCT 1168	5-10-710-26-2600-0411-000-000000		2,308.68
	0100103154	08/30/24	08-24-2024_35		7&8/SEWER & SANITATION LCIS ACCT 1167	5-10-710-26-2600-0411-000-000000		1,583.02
	0100103154	08/30/24	08-24-2024_36		7&8/SEWER & SANITATION LCIS ACCT 1167S	5-10-710-26-2600-0411-000-000000		521.74
						Check Total		8,901.12
						Vendor Total	. —	8,901.12
LEARNING A-Z		14117						
	0100103155	08/30/24	8079303	250108	FY25 RAZ-PLUS RENEWAL ORDER#10685140	5-10-602-10-0090-0612-000-000000		241.00
						Check Total		241.00
						Vendor Total		241.00

Report Date	09/08/24 10:59	PM	I	lake Coun	ty School District R1		Page No	15
Check Date	08/01/24 - 08/	/31/24		Vend	lor Detail Report		FMVEN10A	
Vendor	Check Key	Check Date	Invoice No	Po No	Description	Account No		Amount
LIONS CLUB		3360						
	0100103081	08/16/24	08-12-2024_25		FOOD CARD FOR LCIS COOKING CLUB	5-22-602-00-0090-0610-000-001207		100.00
						Check Total	L	100.00
	0100103082	08/16/24	08-12-2024_24		FOOD CARD FOR LCHS COOKING CLUB	5-22-602-00-0090-0610-000-001207		100.00
						Check Total	L —	100.00
	0100103083	08/16/24	08-12-2024_23		FOOD CARD FOR LCES COOKING CLUB	5-22-602-00-0090-0610-000-001207		100.00
						Check Total	L —	100.00
		40150				Vendor Total	L —	300.00
LIONS SPORTS B		42170						
	0100103084	08/16/24	08-12-2024_7		9/17 HS CROSS COUNTRY ENTRY FEE	x 5-10-301-14-1800-0584-000-000000		275.00
						Check Total	L	275.00
						Vendor Total	L —	275.00
LOWE'S		22306						
	0100103085	08/16/24	978021	250069	ASPHALT PATCH FOR PARKING LOTS	5-10-710-26-2600-0430-000-000000		1,255.00
						Check Total	L	1,255.00
						Vendor Total	L —	1,255.00
LYONS GADDIS, P	.c.	39039						
	0100103053	08/09/24	25		7/CHARGES ACCT 19221.0000	5-10-602-10-0090-0300-000-000000		278.00
						Check Total	L —	278.00
						Vendor Total	L —	278.00
MBA RESEARCH A	ND CURRICULUM (CENTER 38865						
	0100103086	08/16/24	83693	250105	HSB TRAINING PRINCIPLES OF MANAGMENT BUS	5-10-301-10-1600-0300-000-003120		1,500.00
	0100103086	08/16/24	83694	250104	HSB BUSINESS STRATEGIES CG	5-10-301-10-1600-0300-000-003120		1,000.00
l						Check Total	L	2,500.00
l						Vendor Total	L —	2,500.00

Report Date	09/08/24 10:59	PM	I	ake Coun	ty School District R1		Page No	16
Check Date	08/01/24 - 08/	/31/24		Vend	or Detail Report		FMVEN10A	
Vendor	Check Key	Check Date	Invoice No	Po No	Description	Account No		Amount
MCGRAW HILL LLC	:	32727						
	0100103112	08/23/24	133278553001	250085	STUDYSYNC (C) 2021 INCLUDING FREE MATERI	5-22-301-02-0030-0610-000-005371		1,909.89
	0100103112	08/23/24	133278703001	250085	STUDYSYNC (C) 2021 INCLUDING FREE MATERI	5-22-301-02-0030-0610-000-005371		16,444.50
	0100103112	08/23/24	133278553001	250085		5-10-602-10-0090-0640-000-000000		1,590.11
						Check Total	L —	19,944.50
	0100103156	08/30/24	133358996001	250113	PLEASE SEE QUOTE – SALES ORDER #6802593	5-10-602-10-0090-0640-000-000000		44.13
	0100103156	08/30/24	133343510001	250113	PLEASE SEE QUOTE - SALES ORDER #6802593	5-10-602-10-0090-0640-000-000000		1,041.99
						Check Total	L —	1,086.12
MCI		2960				Vendor Total	L —	21,030.62
MC1	0100103054	08/09/24	08-05-2024_5		7/LONG DISTANCE FAX ACCT 08660958314	5-10-602-10-0090-0531-000-000000		88.67
						Check Total	L —	88.67
	0100103157	08/30/24	08-24-2024_7		8/ACCT 6P603161	5-10-602-10-0090-0531-000-000000		37.85
						Check Total	L —	37.85
						Vendor Total	L —	126.52
MEADOW GOLD DAI		1343						
	0100103055	08/09/24	08-05-2024_14		7/MEADOWGOLD MILK	5-21-740-31-3100-0631-000-000000		233.40
						Check Total	L	233.40
NEEVED HIGH CON	1007	FACC				Vendor Total	L —	233.40
MEEKER HIGH SCH	0100103158	5066 08/30/24	08/26/2024		FY25 WESTERN SLOPE LEAGUE DUES FOOTBALL	5-10-301-14-1800-0810-000-000000		50.00
						Check Total	L —	50.00
MTDURCE DIIC CAT	EC INC	34908				Vendor Total	L —	50.00
MIDWEST BUS SAL	0100103113	08/23/24	M06000058	240085	2025 FREIGHTLINER 65 PASSENGER BUS	5-43-602-00-4000-0732-000-000000	:	145,643.80
					THOMAS AND	Check Total	L	145,643.80
						Vendor Total	L	145,643.80

Report Date	09/08/24 10:59	PM	L	ake Count	y School District R1		Page No	17
Check Date	08/01/24 - 08/3	31/24		Vendo:	r Detail Report		FMVEN10A	
Vendor	Check Key	Check Date	Invoice No	Po No	Description	Account No		Amount
MONA CLOYS		10944						
	0100103056	08/09/24	08-05-2024_9		REIM TRAVEL EXP CACTE CONF 7/21-725	5-10-301-10-1600-0580-000-003120		1,032.90
						Check Total	_	1,032.90
		201.00				Vendor Total		1,032.90
N.SUSAN HAMMER		38180						
	0100103087	08/16/24	08-12-2024_15		8/6 CONFERENCE INTERPRETATION	5-10-602-10-0090-0300-000-000000		280.00
						Check Total		280.00
NEWSELA		36676				Vendor Total	. —	280.00
NEWSELA	0100102057		TNT/20150	250055				1 500 00
	0100103057	08/09/24	INV39159	250055	1 YR RENEWA	5-10-602-10-0090-0612-000-000000		1,500.00
						Check Total		1,500.00
						Vendor Total		1,500.00
O'REILLY AUTOMO	DTIVE, INC	27090						
	0100103088	08/16/24	08-12-2024_14		7/CHARGES ACCT 1754362	5-10-710-26-2600-0430-000-000000		120.16
						Check Total	_	120.16
						Vendor Total		120.16

Lake County School District	R1
-----------------------------	----

Report Date 09/08/24 10:59 PM

Check Date 08/01/24 - 08/31/24

Page No 18

Vendor Detail Report

Vendor	Check Key	Check Date	Invoice No	Po No	Description	Account No	Amount
ORKIN PEST CO	NTROL	1156					
	0100103089	08/16/24	08-12-2024_6		8/PEST CONTROL ACCT 26054142 PITTS	5-10-710-26-2600-0300-000-000000	250.99
	0100103089	08/16/24	08-12-2024_5		8/PEST CONTROL ACCT 26054143 LCIS	5-10-710-26-2600-0300-000-000000	259.99
	0100103089	08/16/24	08-12-2024_4		8/PEST CONTROL ACCT 26058965 LCHS	5-10-710-26-2600-0300-000-000000	251.99
	0100103089	08/16/24	08-12-2024_3		8/PEST CONTROL ACCT 26049729 DO	5-10-710-26-2600-0300-000-000000	235.99
	0100103089	08/16/24	08-12-2024_2		8/PEST CONTROL ACCT 26049728 WP	5-10-710-26-2600-0300-000-000000	254.99
						Check Total	1,253.95
	0100103159	08/30/24	266600638		9/PEST CONTROL ACCT 26054143	5-10-710-26-2600-0300-000-000000	259.99
	0100103159	08/30/24	266600688		26054143 9/PEST CONTROL ACCT 26054142	5-10-710-26-2600-0300-000-000000	250.99
	0100103159	08/30/24	266600622		9/PEST CONTROL ACCT 26058965	5-10-710-26-2600-0300-000-000000	251.99
	0100103159	08/30/24	266600654		9/PEST CONTROL ACCT 26049729	5-10-710-26-2600-0300-000-000000	235.99
	0100103159	08/30/24	266600806		9/PEST CONTROL ACCT 26049728	5-10-710-26-2600-0300-000-000000	254.99
						Check Total	1,253.95
						Vendor Total	2,507.90
PARKVILLE WAT	ER DISTRICT	334					
	0100103160	08/30/24	08-24-2024_27		8/WATER ACCT 1265	5-10-710-26-2600-0411-000-000000	60.00
	0100103160	08/30/24	08-24-2024_28		8/WATER ACCT 1264	5-10-710-26-2600-0411-000-000000	60.00
	0100103160	08/30/24	08-24-2024_34		8/WATER ACCT 1151	5-10-710-26-2600-0411-000-000000	333.20
	0100103160	08/30/24	08-24-2024_34		8/WATER ACCT 1151	5-19-971-00-2600-0410-000-003897	41.00
	0100103160	08/30/24	08-24-2024_34		8/WATER ACCT 1151	5-27-971-01-3330-0620-000-008600	5.15
	0100103160	08/30/24	08-24-2024_34		8/WATER ACCT 1151	5-26-971-33-3310-0810-000-000000	35.88
	0100103160	08/30/24	08-24-2024_34		8/WATER ACCT 1151	5-27-971-24-3330-0620-000-008600	97.39
	0100103160	08/30/24	08-24-2024_29		8/WATER ACCT 1219	5-10-710-26-2600-0411-000-000000	549.13
	0100103160	08/30/24	08-24-2024_30		8/WATER ACCT 1218	5-10-710-26-2600-0411-000-000000	75.10
	0100103160	08/30/24	08-24-2024_31		8/WATER ACCT 1217	5-10-710-26-2600-0411-000-000000	285.93
	0100103160	08/30/24	08-24-2024_32		8/WATER ACCT 1216	5-10-710-26-2600-0411-000-000000	700.02
	0100103160	08/30/24	08-24-2024_33		8/WATER ACCT 1206	5-10-710-26-2600-0411-000-000000	650.42
						Check Total	2,893.22

Vendor Total 2,893.22

FMVEN10A

Report Date	09/08/24 10:59	PM		Lake Coun	ty School District R1		Page No	19
Check Date	08/01/24 - 08/	31/24		Vend	lor Detail Report		FMVEN10A	
Vendor	Check Key	Check Date	Invoice No	Po No	Description	Account No		Amount
PAUL H. BROOKS	CO, INC.	37729						
	0100103114	08/23/24	1289831		ASQ ONLINE SCREENS	5-26-971-33-3310-0610-000-000000		12.80
	0100103114	08/23/24	1289831		ASQ ONLINE SCREENS	5-19-971-00-0040-0610-000-003897		16.00
	0100103114	08/23/24	1289831		ASQ ONLINE SCREENS	5-27-971-24-3330-0610-000-008600		35.20
						Check Tota	1 —	64.00
						Vendor Tota	ı —	64.00
PERA		340						
	0100639555	08/23/24	08-29-2024_4		8/PERA	5-10-000-00-0000-7473-000-000000	:	229,676.82
						Check Tota	1 .	229,676.82
		40070				Vendor Tota	1	229,676.82
PHONEWARE	0100103058	40070 08/09/24	IN-8000832924	616	8/LOCAL AND LONG DISTANCE	5-10-602-10-0090-0531-000-000000		712.96
	0100103030	00,00,21	11 0000052521	010	o, local mp long pipinkel	Check Tota	. —	712.96
						check fota.	L	/12.90
DINE COME CONS		36463				Vendor Tota	1	712.96
PINE COVE CONS	-		015100	050000		TT F 10 COD 00 0000 0C10 000 00000		C 200 00
	0100103115	08/23/24	21718C	250038	RENEWAL 1 YR	H 5-10-602-20-2290-0612-000-000000		6,300.00
						Check Tota	1 —	6,300.00
	0100103161	08/30/24	22056C	250039	QUOTE 009179 FY25 SECURLY RENEWAL 8/1/24	5-10-602-20-2290-0612-000-000000		11,832.45
						Check Tota	1 —	11,832.45
						Vendor Tota	ı —	18,132.45
PINNACOL ASSUR		454						
	0100103116	08/23/24	21791573		2ND OF 9 WORKER'S COMP PREMIUM INSTLMNT	5-10-602-28-2850-0521-000-000000		11,899.00
	0100103116	08/23/24	21791573		WORKER'S COMP DEDUCTIBLE	5-10-602-28-2850-0521-000-000000		200.01
						Check Tota	1 —	12,099.01
						Vendor Tota	1 —	12,099.01

Report Date	09/08/24 10:59	PM	L	ake Coun	ty School District R1		Page No	20
Check Date	Check Date 08/01/24 - 08/31/24 dor <u>Check Key</u> Check E & SAFETY, LLC 37 0100103117 08/23/2 0100103117 08/23/2 0100103117 08/23/2 0100103117 08/23/2			Vend	or Detail Report		FMVEN10A	
Vendor	Check Key	Check Date	Invoice No	Po No	Description	Account No		Amount
PYE-BARKER FIRM	E & SAFETY, LLC	37060						
	0100103117	08/23/24	PSI1348839	250146	FIRE EXTINGUISHER INSPECTION - ALL BLDGS	5-10-710-26-2600-0300-000-000000		1,055.00
	0100103117	08/23/24	PSI1348788	250146	FIRE EXTINGUISHER INSPECTION - ALL BLDGS	5-10-710-26-2600-0300-000-000000		882.50
	0100103117	08/23/24	PSI1348853	250146	FIRE EXTINGUISHER INSPECTION - ALL BLDGS	5-10-710-26-2600-0300-000-000000		590.00
	0100103117	08/23/24	PSI1348806	250146	FIRE EXTINGUISHER INSPECTION - ALL BLDGS	5-10-710-26-2600-0300-000-000000		337.50
	0100103117	08/23/24	PSI1348854	250146	FIRE EXTINGUISHER INSPECTION - ALL BLDGS	5-10-710-26-2600-0300-000-000000		1,482.50
						Check Tota	1	4,347.50
						Vendor Tota	1	4,347.50
REALLY GREAT RI		36714						
	0100103118	08/23/24	48311	250071	BOOKS	5-10-602-10-0090-0612-000-000000		396.00
	0100103118	08/23/24	48311	250071	K-1 BLAST/COUNTDOWN SUBSCRIPTIONS	5-10-602-10-0090-0640-000-000000		3,355.00
						Check Tota	1	3,751.00
	0100103162	08/30/24	49371	250134	HD WORD ONLINE - SCHOOL YEAR SUBSCRIPTIO	5-10-602-10-0090-0612-000-000000		1,254.00
						Check Tota	1	1,254.00
		286				Vendor Tota	1 —	5,005.00
SAFEWAY INC.		376						
	0100103119	08/23/24	08-16-2024_20		8/CHARGES ACCT 52324	5-10-601-23-2310-0610-000-000000		65.95
	0100103119	08/23/24	08-16-2024_20		8/CHARGES ACCT 52324	5-27-971-01-3330-0610-000-008600		28.87
	0100103119	08/23/24	08-16-2024_20		8/CHARGES ACCT 52324	5-21-740-31-3100-0630-000-000000		1,230.80
	0100103119	08/23/24	08-16-2024_20		8/CHARGES ACCT 52324	5-10-602-10-0090-0610-000-000000 Check Tota	1 —	41.97
						Vendor Tota	. —	1,367.59
SALIDA SCHOOL I	DISTRICT	5177				Vendor Tota	-	1,507.55
	0100103120	08/23/24	08-16-2024_3		4/26/24-06/24 CAREER CONNECTED LEARNING	5-22-602-10-0090-0230-402-004429		320.55
	0100103120	08/23/24	08-16-2024_3		4/26/24-06/24 CAREER CONNECTED LEARNING	5-22-602-10-0090-0221-402-004429		23.49
	0100103120	08/23/24	08-16-2024_3		4/26/24-06/24 CAREER CONNECTED LEARNING	5-22-602-10-0090-0110-402-004429		1,620.00
						Check Tota	1 —	1,964.04
						Vendor Tota	1 —	1,964.04

Report Date	09/08/24 10:59	PM	L	ake Count	ty School District R1		Page No 2	21
Check Date	08/01/24 - 08/	/31/24		Vendo	or Detail Report		FMVEN10A	
Vendor	Check Key	Check Date	Invoice No	Po No	Description	Account No		Amount
SANGRE DE CRIST		382						
	0100103059	08/09/24	08-05-2024_6		7/TWIN LAKES SCHOOLHOUSE	5-10-710-26-2600-0620-000-000000		46.57
						Check Total	L	46.57
						Vendor Total	L	46.57
SE2		41963						
	0100103121	08/23/24	INV-5504	240712	RURAL CO-ACTION MARKETING COMMUNICATIONS	5-22-602-10-2100-0300-000-004429	1	1,500.00
						Check Total	L 1:	1,500.00
						Vendor Total	L	1,500.00
SENTINEL TECHNO	-	37567	TN#112750	050076				000 00
	0100103122	08/23/24	INV13752	250076	PROPOSAL #013016 - VEEAM RENEWAL FY25	5-10-602-20-2290-0612-000-000000		822.00
						Check Total	L	822.00
						Vendor Total	L	822.00
SHERIDAN HIGH S		29033						
	0100103163	08/30/24	08-24-2024_5		9/21 HS CROSS COUNTRY ENTRY FEE	5-10-301-14-1800-0584-000-000000		250.00
						Check Total	L	250.00
						Vendor Total	L	250.00
SOULED OUT T-SH		24317						
	0100103090	08/16/24	13112	250116	CUSTODIAL UNIFORMS - ORDER #13112	5-10-710-26-2600-0610-000-000000		955.82
						Check Total	L	955.82
						Vendor Total	L	955.82
STECK INSIGHTS		36161						
	0100103060	08/09/24	2817		LAKECOUNTYSCHOOLS.NET DOMAIN RENEWAL	5-10-602-10-0090-0300-000-000000		15.16
	0100103060	08/09/24	2819		8/MONTHLY WEBSITE SERVICE	5-10-602-10-0090-0300-000-000000		220.00
						Check Total	L	235.16
						Vendor Total	L	235.16
STJERNHOLM CHIR		33243	00 16 2024 17		DOT DIVETANT T INCOMP			0E 00
	0100103123	08/23/24	08-16-2024_17		DOT PHYSICAL J LACOME	5-10-720-27-2700-0300-000-000000		85.00
						Check Total	L	85.00
						Vendor Total	L	85.00

Report Date	09/08/24 10:59	PM		Lake Cour	ty School District R1		Page No	22
Check Date	08/01/24 - 08/	/31/24		Vend	lor Detail Report		FMVEN10A	
Vendor	Check Key	Check Date	Invoice No	Po No	Description	Account No		Amount
SUMMIT PAC		30821						
	0100103061	08/09/24	4588	250046	FY25 PSYCHOLOGICAL SERVICES	5-10-602-12-1700-0300-000-003130		16,750.00
						Check Total	L —	16,750.00
						Vendor Total	L —	16,750.00
TEAM GOLF GEAR		9063						
	0100103091	08/16/24	8495	250117	ONE WITH GOLF TEAM STAND BAGS PER PROOF	5-10-301-14-1881-0610-000-000000		1,519.60
						Check Total	L —	1,519.60
						Vendor Total	L —	1,519.60
THE MATH LEARNI		26980						
	0100103092	08/16/24	INV55948	250050	PLEASE SEE QUOTE #Q 27451	5-10-602-10-0090-0640-000-000000		162.00
						Check Total	L —	162.00
		00054				Vendor Total	L —	162.00
TIGER, INC		29874	0004545440					
	0100103093	08/16/24	0724517110		7/UTILITIES GAS LCHS	5-10-710-26-2600-0620-000-000000		2,321.22
	0100103093 0100103093	08/16/24 08/16/24	0724517113 0724517115		7/UTILITIES GAS BUS 7/UTILITIES GAS LCES	5-10-710-26-2600-0620-000-000000 5-10-710-26-2600-0620-000-000000		330.85 1,236.91
	0100103093	08/16/24	0724517115		7/UTILITIES GAS LCES	5-27-971-24-3330-0620-000-008600		361.56
	0100103093	08/16/24	0724517115		7/UTILITIES GAS LCES	5-27-971-01-3330-0620-000-008600		19.02
	0100103093	08/16/24	0724517115		7/UTILITIES GAS LCES	5-26-971-33-3310-0610-000-000000		133.20
	0100103093	08/16/24	0724517115		7/UTILITIES GAS LCES	5-19-971-00-2600-0410-000-003897		152.26
	0100103093	08/16/24	0724517112		7/UTILITIES GAS LCIS	5-10-710-26-2600-0620-000-000000		2,119.51
	0100103093	08/16/24	0724517111		7/UTILITIES GAS PITTS	5-10-710-26-2600-0620-000-000000		840.92
	0100103093	08/16/24	0724517114		7/UTILITIES GAS ADMIN	5-10-710-26-2600-0620-000-000000		306.15
						Check Total	L —	7,821.60
						Vendor Total	L —	7,821.60
TITLE COMPANY C	F THE ROCKIES,	, LLC 42188						
	0100103094	08/16/24	0201488 67763	599	LAND SURVEY R006548 LOT 9- 25 BLK 15 S&L	5-10-602-00-2518-0300-000-000000		300.00
						Check Total	L —	300.00
						Vendor Total	L —	300.00

Report Date	09/08/24 10:59	PM	I	ake Coun	ty School District R1		Page No	23
Check Date	08/01/24 - 08/	/31/24		Vende	or Detail Report		FMVEN10A	
Vendor	Check Key	Check Date	Invoice No	Po No	Description	Account No		Amount
TK ELEVATOR CO	RPORATION	9638						
	0100103095	08/16/24	3008016070		8/1-10/31/24 LCHS & LCIS ELEVATOR MAINT	5-10-710-26-2600-0300-000-000000		2,778.75
						Check Total		2,778.75
	0100103124	08/23/24	5002541924		LCHS ELEVATOR REPAIR	5-10-710-26-2600-0300-000-000000		1,511.25
						Check Total		1,511.25
						Vendor Total	. —	4,290.00
USI		618						
	0100103096	08/16/24	0398181101013	250051	OPTI CLEAR GLOSS 1.3 MIL 27" WIDE 1" COR	5-10-101-10-0010-0550-000-000000		274.91
						Check Total		274.91
	0100103125	08/23/24	0398317901013	250091	LAMINATING FILM	5-26-971-33-3310-0610-000-008575		489.87
	0100103125	08/23/24	0398318101019	250094	LAMINATING ROLLS	5-10-100-10-0010-0550-000-000000		462.40
						Check Total		952.27
						Vendor Total	. —	1,227.18
VERIZON WIRELE		3373						
	0100103097	08/16/24	9970721980		0001 DISTRICT	5-10-602-10-0090-0531-000-000000		2,566.13
	0100103097	08/16/24	9970721980		7/CHARGES ACCT 970483601- 0001 BUS	5-10-602-10-0090-0531-000-000000		60.74
	0100103097	08/16/24	9970721980		7/CHARGES ACCT 970483601- 0001 FAM CONN	5-22-602-00-2100-0531-000-009414		303.70
	0100103097	08/16/24	9970721980		7/CHARGES ACCT 970483601- 0001 EHS HV	5-27-971-01-3330-0531-000-008600		50.74
	0100103097	08/16/24	9970721980		7/CHARGES ACCT 970483601- 0001 PK	5-27-971-24-3330-0531-000-008600		83.93
	0100103097	08/16/24	9970721980		7/CHARGES ACCT 970483601- 0001 PK	5-27-971-01-3330-0531-000-008600		16.79
	0100103097	08/16/24	9970721980		7/CHARGES ACCT 970483601- 0001 PK	5-26-971-33-3310-0810-000-000000		33.57
	0100103097	08/16/24	9970721980			5-19-971-00-2600-0410-000-003897		33.57
						Check Total		3,149.17
						Vendor Total	. —	3,149.17
VIVIAN VALDES	0100103126	42234 08/23/24	08-16-2024_22		8/5-8/6 WORK PRIOR TO	5-10-101-12-1700-0110-400-003130		304.00
					RESIGNATION	Check Total		304.00
						Vendor Total	-	304.00

Report Date	09/08/24 10:59	РМ	L	ake County	y School District R1		Page No	24
Check Date	08/01/24 - 08/	31/24		Vendoi	r Detail Report		FMVEN10A	
Vendor	Check Key	Check Date	Invoice No	Po No	Description	Account No		Amount
WASTE MANAGEME	NT OF CO INC	39934						
	0100103062	08/09/24	0714457-2520-4		7/MONTHLY TRASH SERVICE 27- 15308-13008	5-10-710-26-2600-0421-000-000000		2,313.14
						Check Total		2,313.14
WAXIE SANITARY		3830				Vendor Total	. —	2,313.14
WAALE SANIIARI	-		00000015	250060				4 010 15
	0100103063	08/09/24	82602315	250068	SPITFIRE	5-10-710-26-2600-0610-000-000000		4,919.15
						Check Total	-	4,919.15
WESTERN SLOPE		3682				Vendor Total		4,919.15
WESTERN SLOPE		08/30/24	00 04 0004 6		0/MAREE ACCE 24150000			119.40
	0100103164 0100103164	08/30/24	08-24-2024_6 08-24-2024_6		8/WATER ACCT 34150000 8/WATER BUS	5-10-602-10-0090-0610-000-000000 5-10-720-27-2700-0610-000-000000		20.70
	0100103104	00/30/24	08-24-2024_0		0/WAIER BUS			
						Check Total	-	140.10
XCEL ENERGY		3732				Vendor Total		140.10
ACEL ENERGI	0100103064	08/09/24	887536414		7/UTILITIES 300131446 BUS	5-10-710-26-2600-0620-000-000000		123.46
	0100103064	08/09/24	887536414		7/UTILITIES 300134423 FB	5-10-710-26-2600-0620-000-000000		123.46
	0100103064	08/09/24	887536414		FIELD 7/UTILITIES 300152923	5-10-710-26-2600-0620-000-000000		152.57
	0100103064	08/09/24	887536414		ADMIN 7/UTILITIES	5-10-710-26-2600-0620-000-000000		204.14
	0100103064	08/09/24	887536414		7/UTILITIES 300688371 LCIS	5-10-710-26-2600-0620-000-000000		4,035.81
	0100103064	08/09/24	887536414			5-10-710-26-2600-0620-000-000000		5,698.39
	0100103064	08/09/24	887536414		7/UTILITIES 300677868 PITTS	5-10-710-26-2600-0620-000-000000		1,224.77
						Check Total	. —	11,453.72
						Vendor Total	. —	11,453.72
Y & S TECHNOLO		39136						
	0100103127	08/23/24	15280	250084	QUOTE SF-1854 CHROMEBOOKS AND LICENSES	5-43-602-00-4000-0734-000-000000		43,486.00
						Check Total		43,486.00
						Vendor Total	. —	43,486.00
						Grand Total	. 1,3	382,195.00
								5527195.00

Cash Flow Financial Report FY 2023-2024

		Beg	inning Balance		<u>Activity</u>		<u>Deposits</u>	State Loan Deposits	En	ding Balance
Lake County Schoo	ol District									
Operating Account	July	\$	1,400,822.91	\$	1,953,319.37	\$	1,389,224.19		\$	836,727.73
operating / teesatin	August	\$	836,727.73	\$		\$	1,214,482.14		\$	492,317.24
	September	<u> </u>	000,121.10	v	1,000,002.00	Ŷ	1,211,102111		\$	-
	October								\$	-
	November								\$	-
	December								\$	-
	January								\$	-
	February								\$	-
	March								\$	-
	April								\$	-
	May								\$	-
	June								\$	-
									+	
Colotrust Account	July	\$	2,285,187.97	\$	1,200,000.00	\$	268,435.88		\$	1,353,623.85
	August	\$	1,353,623.85	\$	700,000.00	\$	429,446.15		\$	1,083,070.00
	September	+	.,000,020100	Ť		Ť	0,		\$	-
	October								\$	-
	November								\$	-
	December								\$	-
	January								\$	-
	February								\$	-
	March								\$	-
	April								\$	-
	May								\$	-
	June								\$	-
									-	
Payroll Account	July	\$	10,674.59	\$	568,741.32	\$	567,462.22		\$	9,395.49
	August	\$	9,395.49	\$	540,630.43	\$	540,700.00	-	\$	9,465.06
	September								\$	-
	October								\$	-
	November								\$	-
	December								\$	-
	January								\$	-
	February								\$	-
	March								\$	-
	April								\$	-
	May								\$	-
	June								\$	-

Lake County School District 328 West 5th Street Leadville, Colorado 80461 <u>www.lakecountyschools.net</u>

AGENDA COVER MEMO

TO: Board of Education PRESENTER(S): Bunny Taylor MEMO PREPARED BY: Bunny Taylor INVITED GUESTS: TIME ALLOTTED ON AGENDA: 15 minutes ATTACHMENTS: 0

RE: School Safety Update, Oversight Calendar

TOPIC SUMMARY

School Safety:

School Safety is super complicated these days with many aspects to what we ask district and school staff to do. Tons of moving parts and folks who support the schools each day.

- District Level
 - > DERT Team (District Emergency Response Team)
 - ➢ Working with partners
 - Law Enforcement, Sol Vista, SBHC (just to name a few)
 - ➤ Statewide resources
 - Colorado Resource Center-Threat Assessment System and tons of other resources and trainings
 - Monthly meetings with others in the state to touch base on current events
 - Safe2Tell
 - Many more
 - Neighboring Districts
 - Looking to be a part of this group to help share local information with surrounding communities
- Building Level
 - > BERT Team (Building Emergency Response Team)
 - Meet monthly to go over safety and look at how we can be better
 - Plan drills and prepare staff, students and parents
 - Look at Emergency plans and update as needed or we learn more
- Communications

- > Staff and families are notified through PowerSchool/School Messenger
 - School Messenger new this year
 - If you have not gotten texts or emails-please reach out to Bunny to look into
 - Super important that staff and parents have not opted out of communications
- > Admin and Community groups notified of school event/concern
- Also where the schools send weekly updates and they post to their schools website, which also go to FaceBook
- ➤ Radio communications
 - Schools use them every day
 - Weekly radio checks with Dispatch to check on the bridging capabilities
 - Capability to reach dispatch directly
 - District Wide channel for mass communication
 - District Wide protocols for radio usage and how admin would communicate to get information to all the schools
 - Limited users on purpose
- Annual Notification/Website information
 - Required to send annual notification on safety-watch for that the end of September to come in email and via USPS to each household
 - Includes: Standard Response Protocols (SRP), Title IX
 information Dulking Information Otation
 - information, Bullying Information, State resources, etc.
- Things we do each day
 - Schools do daily radio checks
 - > Staff is reminded often, on keeping buildings secure and checking doors
 - Staff is empowered and encouraged to let BERT teams members know of concerns
 - > Concerns are brought admin at school and distinct levels as needed
- Vector trainings
 - > Annual training at the start of the year
 - Additional trainings throughout the year that are done site wise and as needed/assigned per buildings
- Recent events in the community and surrounding communities
 - Community tragedy
 - Safet2Tell report
 - ➤ Threat at high school
 - > Threats in Eagle County (multiple of the past couple of weeks)
 - Swatting-Swatting is a criminal harassment act of deceiving an emergency service into sending a police or emergency service response team to another person's address.

- Our response. We have offered opportunities to both parents and staff to provide feedback on our response the week of 9/9. Here is a summary of the parent feedback so far (staff responses are not yet available):
 - Positive feedback:
 - Many parents were appreciative of the fact that we made the decision to close the schools in light of the threat
 - Many parents were appreciative about the amount and content of our communication
 - Several parents were glad to see our collaboration with law enforcement
 - Constructive feedback:
 - While many parents understand that our ability to share information is limited by law enforcement's investigation, this is still extremely frustrating to them. They want as much specific information as we can provide.
 - Some parents commented that our law enforcement presence in the week we reopened schools was too little; others commented that it was too much.
 - When asked what we could improve, 22% of respondents said nothing.
 - Next Steps
 - Many parents asked about ongoing safety measures and potential enhancements.
 - We will start with a Board-level conversation about next steps and how and when to have these conversations.
- We have to work and communicate with Law Enforcement and often things can't be shared due to investigation
- ➢ SUPER hard to get ahead of social media
 - Who often have only a part of the story or wrong all together
- Looking forward
 - SRO/Outside security
 - Additional safety resources
 - > Continue to work and learn and go from every event

Lake County School District 328 West 5th Street Leadville, Colorado 80461 <u>www.lakecountyschools.net</u>

AGENDA COVER MEMO

TO: Board of Education PRESENTER(S): Kate Bartlett MEMO PREPARED BY: Kate Bartlett INVITED GUESTS: TIME ALLOTTED ON AGENDA: 20 minutes ATTACHMENTS: 5

RE: State Assessments & School Accreditation, Presentation

TOPIC SUMMARY

Background: We have received our state assessment results and performance frameworks for 2024. The Board must take action on school and district accreditation, as it does annually at this time.

Topic for Presentation: Attached are the five preliminary performance frameworks for 2024 received from the State of Colorado. The preliminary ratings are:

- Lake County Elementary School Insufficient State Data
- Lake County Intermediate School Priority Improvement (Year 1: Performance Watch)
- Lake County High School Improvement
- Cloud City High School Improvement
- Lake County School District Improvement

Staff recommends that the Board accredits the district and school in alignment with these preliminary ratings.

This is a good moment to also introduce the ways in which we can use data to drive district- and board-level decision-making. We will take a few minutes to introduce the District Data Wall and review our overall baseline performance, across a number of indicators, for 2023-24 as we head into 2024-25.

We will also discuss our plans for improvement planning.



9486: La	ke County Eler	nentary Sc	hool 1510:	: Lake C	ounty R-:	1		Grade L	evels: E - (1 Year)		
Plan Type	3				Of	ficial	Rating based on SII	NGLE-YE	AR SPF Report		
Insuffic	ient State Da Tested fo		udents at ssessment		Levels	F	0.0/0 Points Earned				
The performance framework evaluates district and school performance on Academic Achievement, Academic Growth, and Postsecondary & Workforce Readiness indicators. The percentage of points earned across all indicators determines the final accreditation rating for a district or the final plan type for a school, which is displayed above. The cut points for final ratings established by the State Board of Education are shown at the right of this page. Failure to meet test participation, safety, and finance assurances may result in a rating being lowered by one level. Refer to the scoring guide near the end of this report for more details on how ratings are determined.									Performance Improvement Priority Imp. Turnaround		
Performance Academic Ac				ent of Earned	Points Ear Eligible 0.0/0		Rating		an types are based al percentage of rned.		
Academic Gr			75.	0%	45.0/60	0	Meets	<i>Performa</i> 53.0% - 1			
Assuranc Participation			-				Rating n < 20	<i>Improven</i> 42.0% - 5	nent Plan: 2.9%		
Test Part	icipation Rates	and Total F	Participation	ו Rate D	escriptor	*		Priority II 34.0% - 4	<i>mprovement Plan:</i> 1.9%		
Subject English Lang	Total Record Juage Arts 0	Valid s Scores 0	Total Participation Rate	Parent Excusals 0	Accountat Participa Rate	tion	Rating	<i>Turnarou</i> 0.0% - 33			
Math Total Partic	Math 0 0 - 0 /							<i>Insufficient State Data:</i> No reportable achievement and growth data.			
Summary	of Ratings by I	EMH Level						_			
EMH Level Elementary	Performance Indica Academic Achiever Academic Growth		Perce Points - 75.	-	Points Earr Eligible 0.0/0 45.0/60	2	Rating - Meets	Points by Level 75.0%	Overall Rating by Level Performance		

(-) No Reportable Data

^{*}Under state accountability policy, 95% of students must participate in state assessments. Students who are excused from testing by a parent or guardian do not impact the Accountability Participation Rate that is used to determine whether the overall rating is reduced by one level. Districts or schools with less than 95% total participation in ELA and Math receive a "Low Total Participation" descriptor to help readers when interpreting accountability data. The descriptor does not impact framework calculations. Multilingual Learners in their first year in the U.S. who were eligible to take the ELP assessment count as participants for ELA.



9486: Lake County Elementary School | 1510: Lake County R-1

Elementary School - (1 Year)

ACADEMIC ACHIEVEMENT									
			Participation	Mean Scale	Percentile	Pts Earned/			
Subject	Student Group	Count	Rate	Score	Rank	Eligible	Rating		
CMAS - English	All Students	n < 16	-	-	-	0.00/0	-		
Language Arts	Previously Identified for READ Plan	n < 16	-	-	-	0.00/0	-		
	Free/Reduced-Price Lunch Eligible	n < 16	-	-	-	0.00/0	-		
	Minority Students	n < 16	-	-	-	0.00/0	-		
	Multilingual Learners	n < 16	-	-	-	0.00/0	-		
	Students with Disabilities	n < 16	-	-	-	0.00/0	-		
CMAS - Math	All Students	n < 16	-	-	-	0.00/0	-		
	Free/Reduced-Price Lunch Eligible	n < 16	-	-	-	0.00/0	-		
	Minority Students	n < 16	-	-	-	0.00/0	-		
	Multilingual Learners	n < 16	-	-	-	0.00/0	-		
	Students with Disabilities	n < 16	-	-	-	0.00/0	-		
CMAS - Science	All Students	n < 16	-	-	-	0.00/0	-		
	Free/Reduced-Price Lunch Eligible	n < 16	-	-	-	0.00/0	-		
	Minority Students	n < 16	-	-	-	0.00/0	-		
	Multilingual Learners	n < 16	-	-	-	0.00/0	-		
	Students with Disabilities	n < 16	-	-	-	0.00/0	-		
TOTAL		*	*	*	*	0.00/0	-		

ACADEMIC GROWTH

6 11 J			Median Growth		
Subject	Student Group	Count	Percentile/Rate	Pts Earned/ Eligible	Rating
CMAS - English	All Students	n < 20	-	0.00/0	-
Language Arts	Free/Reduced-Price Lunch Eligible	n < 20	-	0.00/0	-
	Minority Students	n < 20	-	0.00/0	-
	Multilingual Learners	n < 20	-	0.00/0	-
	Students with Disabilities	n < 20	-	0.00/0	-
CMAS - Math	All Students	n < 20	-	0.00/0	-
	Free/Reduced-Price Lunch Eligible	n < 20	-	0.00/0	-
	Minority Students	n < 20	-	0.00/0	-
	Multilingual Learners	n < 20	-	0.00/0	-
	Students with Disabilities	n < 20	-	0.00/0	-
English Language	English Language Proficiency	42	58.0	1.50/2	Meets
Proficiency	On Track to EL Proficiency	42	76.2%	1.50/2	Meets
TOTAL		*	*	3.00/4	Meets

This page displays the performance indicator data for the elementary school level. For the 1-year report, calculations are based on 2024 state assessment results. Multi-year reports include 2022 through 2024 results.

Academic Achievement: mean scale scores represent outcomes for designated subjects and student groups; participation rates included on this page count parent excusals as non-participants. Cut-scores for the CMAS Science metric were re-normed based on 2024 results.

Academic Growth: median student growth percentiles and percentages of students on track to meet targets represent outcomes for designated subjects and student groups.

For additional information regarding Academic Achievement and Academic Growth points, cut-points, and ratings, refer to the scoring guide at the end of this document. Additional resources are available at http://www.cde.state.co.us/accountability/accountabili

Multilingual Learners describes students that are Non-English Proficient (NEP), Limited English Proficient (LEP), and Fluent English Proficient (FEP) - Monitor Year 1, Monitor Year 2, Exited Year 1, & Exited Year 2.

(*) Not Applicable; (-) No Reportable Data

Performance Indicator	Measure/Metric			Rating		Point Value	
	Mean Scale Score was:				All Students	Each Disaggregated Group	ELP On Track Growth
	at or above the 85th percentile			Exceeds	8	1.00	2.0
Academic Achievement	at or above the 50th percentile but below t	he 85th percent	ile	Meets	6	0.75	1.5
&	 at or above the 15th percentile but below t 			Approaching	4	0.50	1.0
ELP On Track Growth	below the 15th percentile			Does Not Meet	2	0.25	0.5
	Students Previously Identified for a READ Plan (b						
	CMAS ELA Mean scale score at or above 72		Expectations cut	-score)		1 bonus point	
	Median Growth Percentile was:	All Students	Each Disaggregated Group	ELP			
	• at or above 65			Exceeds	8	1.00	2.0
Academic Growth	• at or above 50 but below 65			Meets	6	0.75	1.5
	• at or above 35 but below 50			Approaching	4	0.50	1.0
	• below 35			Does Not Meet	2	0.25	0.5
	Mean CO SAT Reading and Writing (EBRW) scale	score was**:				5 1 5	
		1-Year	3-Year		All Students	All Students Each Disaggre	
	at or above	553.1	552.5	Exceeds	4	1	L.00
	below previous cut but at or above	494.6	495.1	Meets	3	3 0.	
	below previous cut but at or above	448.1	452.5	Approaching	2	2 0.	
	• below	448.1	452.5	Does Not Meet	1	1 0.	
	Mean CO SAT Math scale score was**:	1-Year	3-Year		All Students	Each Disagg	regated Group
	at or above	527.0	522.5	Exceeds	4	1	L.00
	below previous cut but at or above	465.8	466.4	Meets	3	().75
	 below previous cut but at or above 	423.3	424.7	Approaching	2	().50
	• below	423.3	424.7	Does Not Meet	1	().25
	Dropout Rate: The district or school dropout rate	e was (of all scho	ools in 2017):		All Students	Each Disagg	regated Group
Postsecondary and	• at or below 0.5%			Exceeds	8		2.0
Workforce Readiness	• at or below 2.0% but above 0.5%			Meets	6		1.5
	 at or below 5.0% but above 2.0% 			Approaching	4		1.0
	• above 5.0%			Does Not Meet	2		0.5
	Matriculation Rate (of all schools in 2018):					All Students	
	• at or above the 75.8%			Exceeds		4	
	• at or above 61.1% but below 75.8%			Meets		3	
	• at or above 46.8% but below 61.1%			Approaching		2	
	• below 46.8%			Does Not Meet		1	
	Graduation Rate and Disaggregated Graduation	Rate (Best of 4-	, 5-, 6-, or 7-yea	r):	All Students	Each Disagg	regated Group
	• at or above 95.0%			Exceeds	8		2.0
	• at or above 85.0% but below 95.0%			Meets	6		1.5
	• at or above 75.0% but below 85.0%			Approaching	4		1.0
	• below 75.0%			Does Not Meet	2		0.5

Academic Achievement: Mean Scale Score by Percentile Cut-Points

	ne Academic Achievement Indicator reflects achievement as measured by the mean scale score on Colorado's standardized assessments. The presented targets for the Achievement										
The Academic Achieven	e Academic Achievement Indicator reflects achievement as measured by the						standardized as	ssessments. Th	ne presented t	argets for the <i>l</i>	Achievement
	English Language Arts &										
	Reading & Writing for CO PSAT				Mathen	natics		Science			
			CO PSAT	CO PSAT			CO PSAT	CO PSAT			
Percentile	Elementary	Middle	1-Year	3-Year	Elementary	Middle	1-Year	3-Year	Elem	Middle	High
1 010011110	Licification	windule	1-icai	J-rear	Liementary	Iviluale	11001	5 Tear	LICIII	winduic	i iigii
15th percentile	722.3	724.1	415.1	419.1	719.1	716.5	387.4	397.6	717.9	714.2	721.4
	,				,				-		-

Percent of Students On Track for ELP Growth Targets						
	ELP On Track Growth					
Percentile Elem Middle High						
15th percentile	52.1%	13.8%	14.1%			
50th percentile	64.4%	24.2%	22.7%			
85th percentile	76.7%	37.3%	35.1%			

Total Possible	Points by Performance Indicator		
Indicator	Total Possible Points	Elementary/Middle	High/District
Achievement	36 points (8 per subject for all students, 4 per subject by disaggregated group)	40%	30%
Growth	28 total points (8 per subject for all students, 4 per subject by disaggregated group, 2 for ELP growth, 2 for ELP On Track Growth)	60%	40%
Postsecondary Readiness	52 total points (16 for graduation, 4 for matriculation, 16 for dropout, 8 per CO SAT subject)	not applicable	30%

Cut-Points for Each Performance Indicator						
Achievement;	Cut-Point: The district or school earned.	of points eligible				
Growth;	 at or above 87.5% 	Exceeds				
Postsecondary	 at or above 62.5% but below 87.5% 	Meets				
Readiness	 at or above 37.5% but below 62.5% 	Approaching				
Reduitiess	• below 37.5%	Does Not Meet				

Cut-Points for Plan/Ca	Cut-Points for Plan/Category Type Assignment							
	District	School	Accreditation Category/Plan Type					
	74.0%	not applicable	Accredited w/Distinction (District only)					
Total Framework Points	56.0%	53.0%	Accredited (District) or Performance Plan (School)					
Total Framework Points	44.0%	42.0%	Accredited w/Improvement Plan (District) or Improvement Plan (School)					
	34.0%	34.0%	Accredited w/Priority Improvement Plan (District) or Priority Improvement (School)					
	25.0%	25.0%	Accredited w/Turnaround Plan(District) or Turnaround Plan (School)					

* School data used as baseline: 2016 for CMAS & CoAlt ELA & Math (g3-8). 2024 for CO PSAT & CoAlt EBRW/ELA & Math (g9-10). 2024 for CMAS and CoAlt Science (g5, 8, 11). 2024 for ELP On Track to Proficiency Growth as planned prior to the COVID-19 pandemic.

** 2024 school data used as baseline for CO SAT & CoAlt EBRW/ELA & Math (g11).



4901: Lake County Intermediate School | 1510: Lake County R-1 Grade Levels: E - (1 Year) **Official Rating based on SINGLE-YEAR SPF Report** Plan Type 37.8/100 **Priority Improvement Plan Points Earned** Year 1 The performance framework evaluates district and school performance on Academic Achievement, Academic Growth, and Postsecondary & Workforce Readiness indicators. The percentage of points earned across all indicators Performance determines the final accreditation rating for a district or the final plan type for a school, which is displayed above. The Improvement cut points for final ratings established by the State Board of Education are shown at the right of this page. Failure to 37.8% meet test participation, safety, and finance assurances may result in a rating being lowered by one level. Refer to the Priority Imp. scoring guide near the end of this report for more details on how ratings are determined. Turnaround **Indicator Rating Totals** School plan types are based on the total percentage of Eligible Points Earned points earned. Academic Achievement 25.0% 10.0/40 **Does Not Meet** Academic Growth 46.4% 27.8/60 Approaching Performance Plan: 53.0% - 100% Assurances Improvement Plan: 42.0% - 52.9% Participation Meets 95% Participation Priority Improvement Plan: 34.0% - 41.9% Test Participation Rates and Total Participation Rate Descriptor* Turnaround Plan: 0.0% - 33.9% Records Rate Scores English Language Arts 273 260 95.2% 4 98.9% Meets 95% Participation 273 267 4 99.3% Meets 95% Participation Math 97.8% Insufficient State Data: No reportable achievement Meets 95% Total Total Participation Rate Descriptor for Planning Purposes: and growth data. Participation Summary of Ratings by EMH Level Elementary Academic Achievement 25.0% 10.0/40 **Does Not Meet** Priority 37.8% Academic Growth 27.8/60 Improvement 46.4% Approaching

(-) No Reportable Data

*Under state accountability policy, 95% of students must participate in state assessments. Students who are excused from testing by a parent or guardian do not impact the Accountability Participation Rate that is used to determine whether the overall rating is reduced by one level. Districts or schools with less than 95% total participation in ELA and Math receive a "Low Total Participation" descriptor to help readers when interpreting accountability data. The descriptor does not impact framework calculations. Multilingual Learners in their first year in the U.S. who were eligible to take the ELP assessment count as participants for ELA.



4901: Lake County Intermediate School | 1510: Lake County R-1

Elementary School - (1 Year)

ACADEMIC A	CHIEVEMENT						
			Participation	Mean Scale	Percentile	Pts Earned/	
Subject	Student Group	Count	Rate	Score	Rank	Eligible	Rating
CMAS - English	All Students	247	95.2%	721.9	13	2.00/8	Does Not Meet
Language Arts	Previously Identified for READ Plan	52	100.0%	696.5	-	0.00/0	-
	Free/Reduced-Price Lunch Eligible	139	96.7%	711.7	2	0.25/1	Does Not Meet
	Minority Students	148	93.1%	710.9	1	0.25/1	Does Not Meet
	Multilingual Learners	104	92.7%	706.4	1	0.25/1	Does Not Meet
	Students with Disabilities	47	92.5%	701.3	1	0.25/1	Does Not Meet
CMAS - Math	All Students	251	97.8%	718.5	14	2.00/8	Does Not Meet
	Free/Reduced-Price Lunch Eligible	140	97.4%	708.8	3	0.25/1	Does Not Meet
	Minority Students	152	97.1%	707.9	2	0.25/1	Does Not Meet
	Multilingual Learners	108	98.4%	705.7	2	0.25/1	Does Not Meet
	Students with Disabilities	46	90.6%	705.3	1	0.25/1	Does Not Meet
CMAS - Science	All Students	53	95.2%	708.5	4	2.00/8	Does Not Meet
	Free/Reduced-Price Lunch Eligible	31	92.1%	704.0	1	0.25/1	Does Not Meet
	Minority Students	31	92.5%	702.9	1	0.25/1	Does Not Meet
	Multilingual Learners	20	92.6%	700.3	1	0.25/1	Does Not Meet
	Students with Disabilities	n < 16	-	-	-	0.00/0	-
TOTAL		*	*	*	*	8.75/35	Does Not Meet

ACADEMIC GROWTH

Cubicat	Chudant Cuaun	Count	Median Growth	Dto Formed / Fileible	Dating
Subject	Student Group	Count	Percentile/Rate	Pts Earned/ Eligible	Rating
CMAS - English	All Students	169	43.0	4.00/8	Approaching
Language Arts	Free/Reduced-Price Lunch Eligible	91	41.0	0.50/1	Approaching
	Minority Students	100	42.0	0.50/1	Approaching
	Multilingual Learners	70	40.5	0.50/1	Approaching
	Students with Disabilities	37	39.0	0.50/1	Approaching
CMAS - Math	All Students	169	44.0	4.00/8	Approaching
	Free/Reduced-Price Lunch Eligible	91	39.0	0.50/1	Approaching
	Minority Students	100	39.0	0.50/1	Approaching
	Multilingual Learners	70	38.0	0.50/1	Approaching
	Students with Disabilities	36	42.0	0.50/1	Approaching
English Language	English Language Proficiency	73	34.0	0.50/2	Does Not Meet
Proficiency	On Track to EL Proficiency	73	34.2%	0.50/2	Does Not Meet
TOTAL		*	*	13.00/28	Approaching

This page displays the performance indicator data for the elementary school level. For the 1-year report, calculations are based on 2024 state assessment results. Multi-year reports include 2022 through 2024 results.

Academic Achievement: mean scale scores represent outcomes for designated subjects and student groups; participation rates included on this page count parent excusals as non-participants. Cut-scores for the CMAS Science metric were re-normed based on 2024 results.

Academic Growth: median student growth percentiles and percentages of students on track to meet targets represent outcomes for designated subjects and student groups.

For additional information regarding Academic Achievement and Academic Growth points, cut-points, and ratings, refer to the scoring guide at the end of this document. Additional resources are available at http://www.cde.state.co.us/accountability/accountabili

Multilingual Learners describes students that are Non-English Proficient (NEP), Limited English Proficient (LEP), and Fluent English Proficient (FEP) - Monitor Year 1, Monitor Year 2, Exited Year 1, & Exited Year 2.

Performance Indicator	Measure/Metric			Rating		Point Value	
	Mean Scale Score was:				All Students	Each Disaggregated Group	ELP On Track Growth
	at or above the 85th percentile			Exceeds	8	1.00	2.0
Academic Achievement	at or above the 50th percentile but below t	he 85th percent	ile	Meets	6	0.75	1.5
&	 at or above the 15th percentile but below t 			Approaching	4	0.50	1.0
ELP On Track Growth	below the 15th percentile			Does Not Meet	2	0.25	0.5
	Students Previously Identified for a READ Plan (b						
	CMAS ELA Mean scale score at or above 72		Expectations cut	-score)		1 bonus point	
	Median Growth Percentile was:	All Students	Each Disaggregated Group	ELP			
	• at or above 65			Exceeds	8	1.00	2.0
Academic Growth	• at or above 50 but below 65			Meets	6	0.75	1.5
	• at or above 35 but below 50			Approaching	4	0.50	1.0
	• below 35			Does Not Meet	2	0.25	0.5
	Mean CO SAT Reading and Writing (EBRW) scale	score was**:				5 1 5	
		1-Year	3-Year		All Students	All Students Each Disaggre	
	at or above	553.1	552.5	Exceeds	4	1	L.00
	below previous cut but at or above	494.6	495.1	Meets	3	3 0.	
	below previous cut but at or above	448.1	452.5	Approaching	2	2 0.	
	• below	448.1	452.5	Does Not Meet	1	1 0.	
	Mean CO SAT Math scale score was**:	1-Year	3-Year		All Students	Each Disagg	regated Group
	at or above	527.0	522.5	Exceeds	4	1	L.00
	below previous cut but at or above	465.8	466.4	Meets	3	().75
	 below previous cut but at or above 	423.3	424.7	Approaching	2	().50
	• below	423.3	424.7	Does Not Meet	1	().25
	Dropout Rate: The district or school dropout rate	e was (of all scho	ools in 2017):		All Students	Each Disagg	regated Group
Postsecondary and	• at or below 0.5%			Exceeds	8		2.0
Workforce Readiness	• at or below 2.0% but above 0.5%			Meets	6		1.5
	 at or below 5.0% but above 2.0% 			Approaching	4		1.0
	• above 5.0%			Does Not Meet	2		0.5
	Matriculation Rate (of all schools in 2018):					All Students	
	• at or above the 75.8%			Exceeds		4	
	• at or above 61.1% but below 75.8%			Meets		3	
	• at or above 46.8% but below 61.1%			Approaching		2	
	• below 46.8%			Does Not Meet		1	
	Graduation Rate and Disaggregated Graduation	Rate (Best of 4-	, 5-, 6-, or 7-yea	r):	All Students	Each Disagg	regated Group
	• at or above 95.0%			Exceeds	8		2.0
	• at or above 85.0% but below 95.0%			Meets	6		1.5
	• at or above 75.0% but below 85.0%			Approaching	4		1.0
	• below 75.0%			Does Not Meet	2		0.5

Academic Achievement: Mean Scale Score by Percentile Cut-Points

	ne Academic Achievement Indicator reflects achievement as measured by the mean scale score on Colorado's standardized assessments. The presented targets for the Achievement										
The Academic Achieven	e Academic Achievement Indicator reflects achievement as measured by the						standardized as	ssessments. Th	ne presented t	argets for the <i>l</i>	Achievement
	English Language Arts &										
	Reading & Writing for CO PSAT				Mathen	natics		Science			
			CO PSAT	CO PSAT			CO PSAT	CO PSAT			
Percentile	Elementary	Middle	1-Year	3-Year	Elementary	Middle	1-Year	3-Year	Elem	Middle	High
1 010011110	Licification	windule	1-icai	J-rear	Liementary	Iviluale	11001	5 Tear	LICIII	winduic	i iigii
15th percentile	722.3	724.1	415.1	419.1	719.1	716.5	387.4	397.6	717.9	714.2	721.4
	,				,				-		-

Percent of Students On Track for ELP Growth Targets						
	ELP On Track Growth					
Percentile Elem Middle High						
15th percentile	52.1%	13.8%	14.1%			
50th percentile	64.4%	24.2%	22.7%			
85th percentile	76.7%	37.3%	35.1%			

Total Possible	Points by Performance Indicator		
Indicator	Total Possible Points	Elementary/Middle	High/District
Achievement	36 points (8 per subject for all students, 4 per subject by disaggregated group)	40%	30%
Growth	28 total points (8 per subject for all students, 4 per subject by disaggregated group, 2 for ELP growth, 2 for ELP On Track Growth)	60%	40%
Postsecondary Readiness	52 total points (16 for graduation, 4 for matriculation, 16 for dropout, 8 per CO SAT subject)	not applicable	30%

Cut-Points for Each Performance Indicator					
Achievement;	Cut-Point: The district or school earned.	of points eligible			
Growth;	 at or above 87.5% 	Exceeds			
Postsecondary	 at or above 62.5% but below 87.5% 	Meets			
Readiness	 at or above 37.5% but below 62.5% 	Approaching			
Reduitiess	• below 37.5%	Does Not Meet			

Cut-Points for Plan/Ca	Cut-Points for Plan/Category Type Assignment						
	District	School	Accreditation Category/Plan Type				
	74.0%	not applicable	Accredited w/Distinction (District only)				
Total Framework Points	56.0% 53.0%	53.0%	Accredited (District) or Performance Plan (School)				
Total Framework Points	44.0%	42.0%	Accredited w/Improvement Plan (District) or Improvement Plan (School)				
	34.0%	34.0%	Accredited w/Priority Improvement Plan (District) or Priority Improvement (School)				
	25.0%	25.0%	Accredited w/Turnaround Plan(District) or Turnaround Plan (School)				

* School data used as baseline: 2016 for CMAS & CoAlt ELA & Math (g3-8). 2024 for CO PSAT & CoAlt EBRW/ELA & Math (g9-10). 2024 for CMAS and CoAlt Science (g5, 8, 11). 2024 for ELP On Track to Proficiency Growth as planned prior to the COVID-19 pandemic.

** 2024 school data used as baseline for CO SAT & CoAlt EBRW/ELA & Math (g11).



Grade Levels: MH - (1 Year)

Plan Typ	e					Offici	al Rating based on SII	NGLE-YE	AR SPF Repor
		Impro	vement	: Plan			50.5/100 Points Earned		
nd Postsec etermines ut points fo neet test pa	condary & Worl the final accre or final ratings articipation, sa	xforce Read ditation ra establishe afety, and f	diness indica ting for a di ed by the Sta inance assu	ators. The perce strict or the fin ate Board of Edu	entage of po al plan type ucation are ult in a rati	pints earned acr a for a school, w shown at the rig ng being lowere	vement, Academic Growth, oss all indicators hich is displayed above. The ght of this page. Failure to d by one level. Refer to the	Performar Improvem Priority Im	ent
ndicato	r Rating To	tals		Perce	nt of	Points Earned/		School pla	an types are based al percentage of
	ce Indicator chievement			Points 39. 45.	9%	Eligible 12.0/30	Rating Approaching	points ear	rned.
Postsecond	lary & Workford	ce Readine	SS	43. 67.		18.1/40 20.4/30	Approaching Meets	<i>Performa</i> 53.0% - 10	
Assuran							Rating Meets 95% Participation	<i>Improven</i> 42.0% - 52	
「est Par	ticipation F	Rates an	d Total P	articipatior	Rate De	escriptor*		<i>Priority II</i> 34.0% - 4:	<i>mprovement Plan</i> 1.9%
ubject		Total Records 315	Valid Scores 293	Total Participation Rate 93.0%	Parent Excusals 13	Accountability Participation Rate 99.0%	Rating Meets 95% Participation	<i>Turnarou</i> 0.0% - 33.	
Math	cipation Rate I	315 Descriptor	299 for Planning	94.9% Purposes:	13	99.0%	Meets 95% Participation Meets 95% Total		<i>nt State Data:</i> able achievement th data.
Summar	y of Rating	s by EMI	- Level		-	_	Participation		
MH Level	Performance	Indicator		Perce Points	ent of Earned	Points Earned/ Eligible	Rating	Points by Level	Overall Rating b Level
liddle	Academic Ac Academic Gr	hievement		43. 49.	4%	17.4/40 29.4/60	Approaching Approaching	46.8%	Improvement
ligh	Academic Ac Academic Gr	owth		36. 41.	7%	10.9/30 16.7/40	Does Not Meet Approaching	48.0%	Improvement
	Postseconda	ry & Work	orce Readir	iess 67.	9%	20.4/30	Meets		

⁽⁻⁾ No Reportable Data

^{*}Under state accountability policy, 95% of students must participate in state assessments. Students who are excused from testing by a parent or guardian do not impact the Accountability Participation Rate that is used to determine whether the overall rating is reduced by one level. Districts or schools with less than 95% total participation in ELA and Math receive a "Low Total Participation" descriptor to help readers when interpreting accountability data. The descriptor does not impact framework calculations. Multilingual Learners in their first year in the U.S. who were eligible to take the ELP assessment count as participants for ELA.



Middle School - (1 Year)

ACADEMIC A	CHIEVEMENT						
			Participation	Mean Scale	Percentile	Pts Earned/	
Subject	Student Group	Count	Rate	Score	Rank	Eligible	Rating
CMAS - English	All Students	114	96.8%	727.1	21	4.00/8	Approaching
Language Arts	Free/Reduced-Price Lunch Eligible	58	98.4%	721.5	11	0.25/1	Does Not Meet
	Minority Students	73	95.2%	719.8	8	0.25/1	Does Not Meet
	Multilingual Learners	40	91.3%	707.6	1	0.25/1	Does Not Meet
	Students with Disabilities	19	95.0%	699.7	1	0.25/1	Does Not Meet
CMAS - Math	All Students	115	99.2%	724.0	31	4.00/8	Approaching
	Free/Reduced-Price Lunch Eligible	59	100.0%	718.7	19	0.50/1	Approaching
	Minority Students	74	98.8%	716.2	14	0.25/1	Does Not Meet
	Multilingual Learners	41	97.8%	706.0	2	0.25/1	Does Not Meet
	Students with Disabilities	19	95.0%	702.6	1	0.25/1	Does Not Meet
CMAS - Science	All Students	52	98.3%	715.6	17	4.00/8	Approaching
	Free/Reduced-Price Lunch Eligible	28	100.0%	706.2	6	0.25/1	Does Not Meet
	Minority Students	32	97.3%	708.3	8	0.25/1	Does Not Meet
	Multilingual Learners	n < 16	-	-	-	0.00/0	-
	Students with Disabilities	n < 16	-	-	-	0.00/0	-
TOTAL		*	*	*	*	14.75/34	Approaching

ACADEMIC GROWTH

			Median Growth		
Subject	Student Group	Count	Percentile/Rate	Pts Earned/ Eligible	Rating
CMAS - English	All Students	113	37.0	4.00/8	Approaching
Language Arts	Free/Reduced-Price Lunch Eligible	57	30.0	0.25/1	Does Not Meet
	Minority Students	72	40.0	0.50/1	Approaching
	Multilingual Learners	39	46.0	0.50/1	Approaching
	Students with Disabilities	n < 20	-	0.00/0	-
CMAS - Math	All Students	113	42.0	4.00/8	Approaching
	Free/Reduced-Price Lunch Eligible	57	45.0	0.50/1	Approaching
	Minority Students	72	43.5	0.50/1	Approaching
	Multilingual Learners	39	41.0	0.50/1	Approaching
	Students with Disabilities	n < 20	-	0.00/0	-
English Language	English Language Proficiency	20	47.5	1.00/2	Approaching
Proficiency	On Track to EL Proficiency	20	15.0%	1.00/2	Approaching
TOTAL		*	*	12.75/26	Approaching

This page displays the performance indicator data for the middle school level. For the 1-year report, calculations are based on 2024 state assessment results. Multi-year reports include 2022 through 2024 results.

Academic Achievement: mean scale scores represent outcomes for designated subjects and student groups; participation rates included on this page count parent excusals as non-participants. Cut-scores for the CMAS Science metric were re-normed based on 2024 results.

Academic Growth: median student growth percentiles and percentages of students on track to meet targets represent outcomes for designated subjects and student groups.

For additional information regarding Academic Achievement and Academic Growth points, cut-points, and ratings, refer to the scoring guide at the end of this document. Additional resources are available at http://www.cde.state.co.us/accountability/accountabili

Multilingual Learners describes students that are Non-English Proficient (NEP), Limited English Proficient (LEP), and Fluent English Proficient (FEP) - Monitor Year 1, Monitor Year 2, Exited Year 1, & Exited Year 2.



High School - (1 Year)

ACADEMIC ACHIEVEMENT Subject Eligible Rating CO PSAT - Reading All Students 116 94.4% 406.3 10 2.00/8 **Does Not Meet** & Writing Free/Reduced-Price Lunch Eligible 59 89.6% 381.2 2 0.25/1 **Does Not Meet Minority Students** 86 92.6% 1 0.25/1 **Does Not Meet** 377.9 Multilingual Learners 37 92.5% 1 0.25/1 **Does Not Meet** 312.4 Students with Disabilities 18 95.0% 298.9 1 0.25/1 Does Not Meet 4.00/8 CO PSAT - Math All Students 116 95.2% 412.3 34 Approaching Free/Reduced-Price Lunch Eligible 59 91.0% 380.7 11 0.25/1 **Does Not Meet Minority Students** 86 93.7% 387.2 14 0.25/1 **Does Not Meet** 37 **Multilingual Learners** 95.0% 1 0.25/1 **Does Not Meet** 333.5 Students with Disabilities 18 95.0% 0.25/1 **Does Not Meet** 327.8 1 CMAS - Science All Students 56 86.2% 723.4 19 4.00/8 Approaching Free/Reduced-Price Lunch Eligible 29 716.9 8 0.25/1 90.6% Does Not Meet **Minority Students** 39 86.7% 716.2 8 0.25/1 **Does Not Meet** Multilingual Learners 17 89.5% 693.4 1 0.25/1 **Does Not Meet** Students with Disabilities n < 16 0.00/0 -TOTAL * ж * * 12.75/35 **Does Not Meet**

ACADEMIC GROWTH

Subject	Student Group	Count	Median Growth Percentile/Rate	Pts Earned/ Eligible	Rating
CO PSAT/SAT -	All Students	105	36.0	4.00/8	Approaching
Reading & Writing		53	32.0	0.25/1	Does Not Meet
	Minority Students	74	34.5	0.25/1	Does Not Meet
	Multilingual Learners	26	18.5	0.25/1	Does Not Meet
	Students with Disabilities	n < 20	-	0.00/0	-
CO PSAT/SAT -	All Students	154	42.0	4.00/8	Approaching
Math	Free/Reduced-Price Lunch Eligible	83	40.0	0.50/1	Approaching
	Minority Students	110	40.5	0.50/1	Approaching
	Multilingual Learners	47	29.0	0.25/1	Does Not Meet
	Students with Disabilities	24	20.5	0.25/1	Does Not Meet
English Language	English Language Proficiency	48	34.0	0.50/2	Does Not Meet
Proficiency	On Track to EL Proficiency	48	8.3%	0.50/2	Does Not Meet
TOTAL		*	*	11.25/27	Approaching

This page displays the performance indicator data for the high school level. For the 1-year report, calculations are based on 2024 state assessment results. Multi-year reports include 2022 through 2024 results.

Academic Achievement: mean scale scores represent outcomes for designated subjects and student groups; participation rates included on this page count parent excusals as non-participants. Cut-scores for the digital PSAT/SAT and CMAS Science metrics were re-normed based on 2024 results.

Academic Growth: median student growth percentiles and percentages of students on track to meet targets represent outcomes for designated subjects and student groups.

For additional information regarding Academic Achievement and Academic Growth points, cut-points, and ratings, refer to the scoring guide at the end of this document. Additional resources are available at <a href="http://www.cde.state.co.us/accountability/accou

Multilingual Learners describes students that are Non-English Proficient (NEP), Limited English Proficient (LEP), and Fluent English Proficient (FEP) - Monitor Year 1, Monitor Year 2, Exited Year 1, & Exited Year 2.



High School - (1 Year)

			Best		Participation	Pts Earned/	
Subject	Student Group	Count	Rate	Rate/Score	Rate	Eligible	Rating
CO SAT - Reading	All Students	53	*	447.5	83.1%	1.00/4	Does Not Meet
& Writing	Free/Reduced-Price Lunch Eligible	28	*	423.2	87.9%	0.25/1	Does Not Meet
	Minority Students	35	*	425.4	80.0%	0.25/1	Does Not Meet
	Multilingual Learners	n < 16	*	-	-	0.00/0	-
	Students with Disabilities	n < 16	*	-	-	0.00/0	-
CO SAT - Math	All Students	54	*	438.7	83.1%	2.00/4	Approaching
	Free/Reduced-Price Lunch Eligible	29	*	419.7	87.9%	0.25/1	Does Not Meet
	Minority Students	36	*	423.6	80.0%	0.50/1	Approaching
	Multilingual Learners	n < 16	*	-	-	0.00/0	-
	Students with Disabilities	n < 16	*	-	-	0.00/0	-
Dropout Rate	All Students	319	*	1.6%	*	6.00/8	Meets
	Free/Reduced-Price Lunch Eligible	158	*	1.9%	*	1.50/2	Meets
	Minority Students	238	*	1.3%	*	1.50/2	Meets
	Multilingual Learners	86	*	3.5%	*	1.00/2	Approaching
	Students with Disabilities	46	*	2.2%	*	1.00/2	Approaching
Matriculation	All Students	50	*	50.0%	*	2.00/4	Approaching
Rate	2 Year	*	*	2.0%	*	0.00/0	-
	4 Year	*	*	32.0%	*	0.00/0	-
	CTE	*	*	20.0%	*	0.00/0	-
	Military	*	*	0.0%	*	0.00/0	-
	Postsecondary Program	*	*	0.0%	*	0.00/0	-
Graduation Rate	All Students	79	7yr	97.5%	*	8.00/8	Exceeds
	Free/Reduced-Price Lunch Eligible	55	7yr	98.2%	*	2.00/2	Exceeds
	Minority Students	54	7yr	100.0%	*	2.00/2	Exceeds
	Multilingual Learners	23	7yr	100.0%	*	2.00/2	Exceeds
	Students with Disabilities	n < 16	-	-	*	0.00/0	-
TOTAL		*	*	*	*	31.25/46	Meets

REFERENCE TABLE: DISAGGREGATED GRADUATION RATES

Student Group	4-Year Rate	5-Year Rate	6-Year Rate	7-Year Rate	Best Rate
All Students	79.6%	95.3%	83.1%	97.5%	7yr
Free/Reduced-Price Lunch Eligible	82.5%	95.8%	79.4%	98.2%	7yr
Minority Students	76.9%	94.3%	81.6%	100.0%	7yr
Multilingual Learners	76.5%	-	-	100.0%	7yr
Students with Disabilities	-	-	-	-	-

CO SAT: represent outcomes for designated subjects and student groups; participation rates count parent excusals as non-participants. For the 1-year report, calculations are based on 2024 state assessment results. Multi-year reports include 2022-2024 results. Cut-scores were re-normed based on 2024 results. Dropout Rates: represent percentages of students enrolled in grades 7-12 for districts and 9-12 for schools at any time during the year who left and did not subsequently enroll in another Colorado school. 1-Year calculations are based on the 2023 End of Year (EOY) data submission. Multi-year reports include 2021 through 2023 records.

Matriculation Rates: represent percentages of high school graduates with a qualifying credential, enrollment, or enlistment status in a Career & Technical Education (CTE) program, a 2- or 4-year institute of higher education, a branch of the military, or a postsecondary program. Beginning in 2024, high school graduates who were enrolled in ASCENT, P-TECH, or TREP programs (i.e., Postsecondary Program) during their 5th year of high school count as successes. 1-Year calculations are based on the 2023 graduation cohort. Multi-year reports include 2021 through 2023 records.

Graduation Rates: represent percentages of students graduating high school within designated timeframes. Ratings are based on the best of the 4-, 5-, 6-, and 7-year graduation rates. AYGs designate Anticipated Years of Graduation, which are defined as four years after the year that students initially enroll in 9th grade. Calculations for 1-Year and Multi-Year reports are based on data for students with AYGs between 2020 and 2023.

For additional information about ratings, refer to the scoring guide on the last page of this report. Additional resources are available at http://www.cde.state.co.us/accountability/accountability-resources

Multilingual Learners describes students that are Non-English Proficient (NEP), Limited English Proficient (LEP), and Fluent English Proficient (FEP) - Monitor Year 1, Monitor Year 2, Exited Year 1, & Exited Year 2.

Performance Indicator	Measure/Metric			Rating		Point Value	
	Mean Scale Score was:				All Students	Each Disaggregated Group	ELP On Track Growth
	at or above the 85th percentile			Exceeds	8	1.00	2.0
Academic Achievement	at or above the 50th percentile but below t	he 85th percent	ile	Meets	6	0.75	1.5
&	 at or above the 15th percentile but below t 			Approaching	4	0.50	1.0
ELP On Track Growth	below the 15th percentile			Does Not Meet	2	0.25	0.5
	Students Previously Identified for a READ Plan (b	onus point)					•
	CMAS ELA Mean scale score at or above 72		Expectations cut	-score)		1 bonus point	
	Median Growth Percentile was:	All Students	Each Disaggregated Group	ELP			
	• at or above 65			Exceeds	8	1.00	2.0
Academic Growth	• at or above 50 but below 65			Meets	6	0.75	1.5
	• at or above 35 but below 50			Approaching	4	0.50	1.0
	• below 35			Does Not Meet	2	0.25	0.5
	Mean CO SAT Reading and Writing (EBRW) scale	score was**:				5 1 5	
		1-Year	3-Year		All Students	Each Disagg	regated Group
-	at or above	553.1	552.5	Exceeds	4	1	L.00
	below previous cut but at or above	494.6	495.1	Meets	3	().75
	below previous cut but at or above	448.1	452.5	Approaching	2	().50
	• below	448.1	452.5	Does Not Meet	1	().25
	Mean CO SAT Math scale score was**:	1-Year	3-Year		All Students	Each Disagg	regated Group
	at or above	527.0	522.5	Exceeds	4	1	L.00
	below previous cut but at or above	465.8	466.4	Meets	3	().75
	 below previous cut but at or above 	423.3	424.7	Approaching	2	().50
	• below	423.3	424.7	Does Not Meet	1	().25
	Dropout Rate: The district or school dropout rate	e was (of all scho	ools in 2017):		All Students	Each Disagg	regated Group
Postsecondary and	• at or below 0.5%			Exceeds	8		2.0
Workforce Readiness	• at or below 2.0% but above 0.5%			Meets	6		1.5
	 at or below 5.0% but above 2.0% 			Approaching	4		1.0
	• above 5.0%			Does Not Meet	2		0.5
	Matriculation Rate (of all schools in 2018):					All Students	
	• at or above the 75.8%			Exceeds		4	
	• at or above 61.1% but below 75.8%			Meets		3	
	• at or above 46.8% but below 61.1%			Approaching		2	
	• below 46.8%			Does Not Meet		1	
	Graduation Rate and Disaggregated Graduation	Rate (Best of 4-	, 5-, 6-, or 7-yea	r):	All Students	Each Disagg	regated Group
	• at or above 95.0%			Exceeds	8		2.0
	• at or above 85.0% but below 95.0%			Meets	6		1.5
	• at or above 75.0% but below 85.0%			Approaching	4		1.0
	• below 75.0%			Does Not Meet	2		0.5

Academic Achievement: Mean Scale Score by Percentile Cut-Points

		e Academic Achievement Indicator reflects achievement as measured by the mean scale score on Colorado's standardized assessments. The presented targets for the Achievement									
The Academic Achieven	nent Indicator re	eflects achiev	ement as meas	sured by the m	ean scale score	on Colorado's s	standardized as	ssessments. Th	ne presented t	argets for the <i>l</i>	Achievement
	English Language Arts &										
	Reading & Writing for CO PSAT Mathema			natics			Science				
			CO PSAT	CO PSAT			CO PSAT	CO PSAT			
Percentile	Elementary	Middle	1-Year	3-Year	Elementary	Middle	1-Year	3-Year	Elem	Middle	High
1 010011110	Licification	windule	1-icai	J-rear	Liementary	Iviluale	11001	5 Tear	LICIII	winduic	i iigii
15th percentile	722.3	724.1	415.1	419.1	719.1	716.5	387.4	397.6	717.9	714.2	721.4
	,				,				-		-

Percent of Students On Track for ELP Growth Targets						
	ELP On Track Growth					
Percentile	Elem Middle High					
15th percentile	52.1%	13.8%	14.1%			
50th percentile	64.4%	24.2%	22.7%			
85th percentile	76.7%	37.3%	35.1%			

Total Possible	Points by Performance Indicator		
Indicator	Total Possible Points	Elementary/Middle	High/District
Achievement	36 points (8 per subject for all students, 4 per subject by disaggregated group)	40%	30%
Growth	28 total points (8 per subject for all students, 4 per subject by disaggregated group, 2 for ELP growth, 2 for ELP On Track Growth)	60%	40%
Postsecondary Readiness	52 total points (16 for graduation, 4 for matriculation, 16 for dropout, 8 per CO SAT subject)	not applicable	30%

Cut-Points for Each Performance Indicator								
Achievement;	Cut-Point: The district or school earned.	of points eligible						
Growth;	 at or above 87.5% 	Exceeds						
Postsecondary	 at or above 62.5% but below 87.5% 	Meets						
Readiness	 at or above 37.5% but below 62.5% 	Approaching						
Reduitiess	• below 37.5%	Does Not Meet						

Cut-Points for Plan/Ca	Cut-Points for Plan/Category Type Assignment									
	District	School	Accreditation Category/Plan Type							
74.0% not applicable	Accredited w/Distinction (District only)									
Total Framework Points	56.0%	53.0%	Accredited (District) or Performance Plan (School)							
Total Framework Points	44.0%	42.0%	Accredited w/Improvement Plan (District) or Improvement Plan (School)							
	34.0%	34.0%	Accredited w/Priority Improvement Plan (District) or Priority Improvement (School)							
	25.0%	25.0%	Accredited w/Turnaround Plan(District) or Turnaround Plan (School)							

* School data used as baseline: 2016 for CMAS & CoAlt ELA & Math (g3-8). 2024 for CO PSAT & CoAlt EBRW/ELA & Math (g9-10). 2024 for CMAS and CoAlt Science (g5, 8, 11). 2024 for ELP On Track to Proficiency Growth as planned prior to the COVID-19 pandemic.

** 2024 school data used as baseline for CO SAT & CoAlt EBRW/ELA & Math (g11).



1700: Cloud City High School | 1510: Lake County R-1

All Grade Levels: EMH

AEC: Impro	vement		59.91/100.0 Points Earned	
				-
Indicator Rating Totals		Pts Earned/		Parformanco 59.9%
Performance Indicator	% of Points Earned	Eligible	Rating	Performance 59.9%
Academic Achievement	50.47%	7.57/15.00	Approaching	Improvement
Academic Growth	44.14%	15.45/35.00	Approaching	mprovement
Student Engagement	100.00%	20.00/20.00	Exceeds	Priority Imp.
Postsecondary & Workforce Readiness	56.30%	16.89/30.00	Approaching	Turnaround
serve a student population where either: (1) a administration of state assessments, (2) all s where the part-time students are counted in students have either an Individual Education n the Educational Accountability Act of 2009 This AEC SPF is composed of required state m	tudents attend on a part-til the enrollment of the other Program and/or meet the d	me basis and come public school, or (3 efinition of a high-r	from other public schools) more than 90% of the risk student, as defined by	The plan type presented above is based on the percent of points earned o the total points eligible on the framework: AEC Performance:
neasures are submitted by the local district a hese optional measures are provided by the hree years of data when available. Measures for the Academic Achievement and n these indicators, points eligible are assigne	and approved by CDE for inc district aggregated at the s Academic Growth indicator	lusion in the AEC fr chool level. Distric rs have been weigh	amework. Results for ts are encouraged to report ted by N size. For measures	60.0% - 100.0% AEC Improvement: 47.0% - 59.99%
neasure. Measures where a greater number ndividual weight of each measure in these in total number of students represented across represented in the measure in question (Mea	dicators is derived from: the all measures in the indicate	e total points eligit	ole in the indicator (PE), the	<i>AEC Priority Improvement</i> 33.0% - 46.99%
Measure Points Eligible = (Measure N/To Measures for the Postsecondary Readiness a measures are apportioned equal weight with at the measure level may not sum exactly to t	nd Student Engagement inc in the indicator. Please note	e that due to round	ing policies points eligible	<i>AEC Turnaround:</i> 0.0% - 32.99%
Performance Indicator Ratings Cut	t-Points			<i>Insufficient Data:</i> No reportable data.
Academic Achievement;	at or above 87.5%		Exceeds	
Academic Growth; Student Engagement;	at or above 62.5% - below	w 87.5%	Meets	
Postsecondary & Workforce Readiness	at or above 37.5% - below	w 62.5%	Approaching	

2024 Preliminary AEC School Performance Framework

1700: Cloud City High School | 1510: Lake County R-1

All Grade Levels: EMH

ACADEMI	ACADEMIC ACHIEVEMENT RESULTS								
Required/ Optional	Measure	Subject	Count	Participation Rate	Result	Pts Earned/ Eligible	% of Points Earned	Rating	
Required State	CMAS	SCIENCE	n < 16		-	0.00/0.00	-	-	
Measures	CO PSAT	МАТН	n < 16		-	0.00/0.00	-	-	
		READING AND WRITING	n < 16		-	0.00/0.00	-	-	
Optional Measures	NWEA MAP ACHIEVEMENT	МАТН	31		63.3%	5.72/7.62	75.00%	Meets	
Measures F	ACTIEVENIENT	READING	30		32.3%	1.85/7.38	25.00%	Does Not Meet	
	TOTAL	TOTAL	*		*	7.57/15.00	50.47%	Approaching	

ACADEMIC ACHIEVEMENT MEASURES AND METRICS

CMAS

Mean Scale Score

Mean Score on the PSAT

CO PSAT

NWEA MAP ACHIEVEMENT Percent of students scoring at or increasing at least one grade level

ACADEMIC ACHIEVEME	ENT ESTABLISHED NORMS AND CUT-POI	NTS		
			Points	
Measure	Description	Value	Earned	Rating
CMAS - Science	>=90th percentile of AECs	725.1	1.00	Exceeds
	<90th percentile & >=60th percentile of AECs	714.3	0.75	Meets
	<60th percentile & >=40th percentile of AECs	706.8	0.50	Approaching
	<40th percentile of AECs	650.0	0.25	Does Not Meet
CO PSAT - Reading & Writing	>=90th percentile of AECs	444.8	1.00	Exceeds
	<90th percentile & >=60th percentile of AECs	394.0	0.75	Meets
	<60th percentile & >=40th percentile of AECs	369.4	0.50	Approaching
	<40th percentile of AECs	120.0	0.25	Does Not Meet
CO PSAT - Math	>=90th percentile of AECs	401.3	1.00	Exceeds
	<90th percentile & >=60th percentile of AECs	367.5	0.75	Meets
	<60th percentile & >=40th percentile of AECs	355.8	0.50	Approaching
	<40th percentile of AECs	120.0	0.25	Does Not Meet
NWEA MAP ACHIEVEMENT	>=90% of students	90.0%	1.00	Exceeds
	<90% & >=60% of students	60.0%	0.75	Meets
	<60% & >=40% of students	40.0%	0.50	Approaching
	<40% of students	0.0%	0.25	Does Not Meet

CMAS ELA/Math includes 3rd to 8th grade results for years 2022 - 2024. CMAS Science includes 5th, 8th, and 11th grade results for 2024. CO PSAT includes 9th and 10th grade results for 2022 - 2024. (*) Not Applicable; (-) No Reportable Data

2024 Preliminary AEC School Performance Framework

1700: Cloud City High School | 1510: Lake County R-1

All Grade Levels: EMH

ACADEMIC GROWTH RESULTS										
Required/ Optional	Measure	Subject	Count	Result	Pts Earned/ Eligible	% of Points Earned	Rating			
Required State Measures	STATE CALCULATED	ENGLISH LANGUAGE ARTS	24	37.5	3.82/7.64	50.00%	Approaching			
	GROWTH	MATH	26	27.5	2.07/8.27	25.00%	Does Not Meet			
Optional Measures	NWEA MAP RIT CHANGE	MATH	30	51.0	4.78/9.55	50.00%	Approaching			
Medoures	PERCENTILE	READING	30	53.0	4.78/9.55	50.00%	Approaching			
	TOTAL	TOTAL	*	*	15.45/35.00	44.14%	Approaching			

ACADEMIC GROWTH MEASURES AND METRICS

STATE CALCULATED GROWTH

Median Growth Percentile (MGP)

NWEA MAP RIT CHANGE PERCENTILE

Percentile rank of the change in students' RIT points across testing windows

ACADEMIC GROWTH EST	ABLISHED NORMS AND CUT-POINTS			
Measure	Description	Value	Points Earned	Rating
STATE CALCULATED GROWTH	>=65 MGP	65.0	1.00	Exceeds
	<65 & >=50 MGP	50.0	0.75	Meets
	<50 & >=35 MGP	35.0	0.50	Approaching
	<35 MGP	0.0	0.25	Does Not Meet
NWEA MAP RIT CHANGE PERCENTILE	<40th percentile rank	1.0	0.25	Does Not Meet
	<60th & >=40th percentile rank	40.0	0.50	Approaching
	<90th & >=60th percentile rank	60.0	0.75	Meets
	>=90th percentile rank	90.0	1.00	Exceeds

State calculated Growth may include SGP data from CMAS, PSAT, and/or SAT from grades 3 through 11 across the past three years (2022 through 2024). (*) Not Applicable; (-) No Reportable Data

2024 Preliminary AEC School Performance Framework

1700: Cloud City High School | 1510: Lake County R-1

All Grade Levels: EMH

IUDENT ENGAGEMENT RESULTS										
Measure	Subject	Count	Result	Pts Earned/ Eligible	% of Points Earned	Rating				
Attendance	ATTENDANCE	4,400	100.0%	10.00/10.00	100.00%	Exceeds				
Truancy	TRUANCY	4,400	0.0%	10.00/10.00	100.00%	Exceeds				
TOTAL	TOTAL	*	*	20.00/20.00	100.00%	Exceeds				
	Measure Attendance Truancy	MeasureSubjectAttendanceATTENDANCETruancyTRUANCY	MeasureSubjectCountAttendanceATTENDANCE4,400TruancyTRUANCY4,400	MeasureSubjectCountResultAttendanceATTENDANCE4,400100.0%TruancyTRUANCY4,4000.0%	MeasureSubjectCountResultPts Earned/ EligibleAttendanceATTENDANCE4,400100.0%10.00/10.00TruancyTRUANCY4,4000.0%10.00/10.00	MeasureSubjectCountResultPts Earned/ Eligible% of Points EarnedAttendanceATTENDANCE4,400100.0%10.00/10.00100.00%TruancyTRUANCY4,4000.0%10.00/10.00100.00%				

STUDENT ENGAGEMENT MEASURES AND METRICS

Attendance

Average daily attendance rate of the school

Truancy

Truancy rate of the school

STUDENT ENGAGEMENT ESTABLISHED NORMS AND CUT-POINTS

Measure	Description	Value	Points Earned	Rating
Attendance	>=90th percentile of AECs	92.7%	1.00	Exceeds
	<90th percentile & >=60th percentile of AECs	82.7%	0.75	Meets
	<60th percentile & >=40th percentile of AECs	76.0%	0.50	Approaching
	<40th percentile of AECs	0.0%	0.25	Does Not Meet
Truancy	>=90th percentile of AECs	0.0%	1.00	Exceeds
	<90th percentile & >=60th percentile of AECs	2.7%	0.75	Meets
	<60th percentile & >=40th percentile of AECs	11.2%	0.50	Approaching
	<40th percentile of AECs	15.8%	0.25	Does Not Meet

Calculations reported on this page are based on three years of aggregated data where available. Attendance and Truancy are based on 2024 records. (*) Not Applicable; (-) No Reportable Data



1700: Cloud City High School | 1510: Lake County R-1

All Grade Levels: EMH

POSTSE	CONDARY & WOR	KFORCE READINESS	RESULT	S				
Required/ Optional	Measure	Subject	Count	Participation Rate	Result	Pts Earned/ Eligible	% of Points Earned	Rating
Required State	CO SAT	READING & WRITING	24	71.1%	399.6	1.88/7.50	25.00%	Does Not Meet
Measures		MATH	24	71.1%	367.9	1.88/7.50	25.00%	Does Not Meet
	COMPLETION RATE	COMPLETION	43		88.4%	7.50/7.50	100.00%	Exceeds
	DROPOUT RATE	DROPOUT	138		7.2%	5.63/7.50	75.00%	Meets
	TOTAL	TOTAL	*		*	16.89/30.00	56.30%	Approaching

POSTSECONDARY & WORKFORCE READINESS MEASURES AND METRICS

CO SAT

Mean Score on the SAT

COMPLETION RATE

"Best-of" the 4, 5, 6, or 7-year completion rate

Dropout rate of the school

DROPOUT RATE

POSTSECONDARY & WORKFORCE READINESS ESTABLISHED NORMS AND CUT-POINTS

Measure	Description	Value	Points Earned	Rating
CO SAT - Math	>=90th percentile of AECs	420.3	1.00	Exceeds
	<90th percentile & >=60th percentile of AECs	387.6	0.75	Meets
	<60th percentile & >=40th percentile of AECs	379.6	0.50	Approaching
	<40th percentile of AECs	200.0	0.25	Does Not Meet
CO SAT - Reading & Writing	>=90th percentile of AECs	459.3	1.00	Exceeds
	<90th percentile & >=60th percentile of AECs	413.2	0.75	Meets
	<60th percentile & >=40th percentile of AECs	401.1	0.50	Approaching
	<40th percentile of AECs	200.0	0.25	Does Not Meet
COMPLETION RATE	>=90th percentile of AECs	69.4%	1.00	Exceeds
	<90th percentile & >=60th percentile of AECs	49.5%	0.75	Meets
	<60th percentile & >=40th percentile of AECs	40.0%	0.50	Approaching
	<40th percentile of AECs	0.0%	0.25	Does Not Meet
DROPOUT RATE	>=90th percentile of AECs	0.0%	1.00	Exceeds
	<90th percentile & >=60th percentile of AECs	4.6%	0.75	Meets
	<60th percentile & >=40th percentile of AECs	12.8%	0.50	Approaching
	<40th percentile of AECs	18.2%	0.25	Does Not Meet

CO SAT calculations include grade 11 results for years 2022 through 2024 where available.



Grade Levels: EMH - (1 Year)

Accredita	tion Rati	ng				Officia	l Rating based on SII	NGLE-YE	AR DPF Repor
	Accred	lited wi	th Impi	ovement I	Plan		47.4/100 Points Earned		
				-				Distinction	1
and Postseco determines t cut points for meet test pa	ondary & Wo he final accr r final rating rticipation, s	rkforce Rea editation ra s establish safety, and	diness indic ating for a d ed by the St finance ass	cators. The perce listrict or the fin cate Board of Edu	entage of p al plan typ ucation are ult in a rat	points earned acro e for a school, wh e shown at the rig ing being lowered	ement, Academic Growth, ss all indicators ich is displayed above. The nt of this page. Failure to by one level. Refer to the	Accreditec	47.4% ent
Indicator	Rating To	otals						Turnaroun	d
Performance Academic Ac Academic Gr	e Indicator hievement			Perce Points 32. 47.	9%	Points Earned/ Eligible 9.9/30 19.0/40	Rating Does Not Meet Approaching	based on t percentag	tion categories ar the total le of points earne d with Distinction
Postseconda		rce Readine	ess	61.		18.5/30	Approaching	74.0% - 10	00%
Assuranc							Rating	<i>Accredite</i> 56.0% - 73	
Participatior Finance Safety	1						Meets 95% Participation Meets Requirements Meets Requirements	<i>Accredite</i> <i>Improven</i> 44.0% - 55	nent Plan:
Test Part	icipation	Rates an	d Total F	Participation Total Participation	Rate De	escriptor* Accountability Participation		<i>Accredite</i> <i>Improven</i> 34.0% - 43	
Subject		Records	Scores	Rate	Excusals	Rate	Rating	Accredite	d with Turnaroun
English Lang	uage Arts	613	578	94.3%	17	99.0%	Meets 95% Participation		00/
Math		613	591	96.4%	17	99.2%	Meets 95% Participation	0.0% - 33. Insufficie	9% nt State Data:
Total Partic	ipation Rate	Descriptor	for Plannin	g Purposes:			Meets 95% Total Participation	No report and grow	able achievement :h data.
Summary	of Rating	gs by EM	H Level						
	Devfermen				ent of	Points Earned/	Datian	Points	Overall Rating b
EMH Level Elementary	Performane Academic A	chievemen		25.	Earned 0%	Eligible 10.0/40	Rating Does Not Meet	by Level 38.9%	Level Priority
Viddle	Academic Academic A	irowth Ichievemen	t		4%	28.9/60 17.4/40	Approaching Approaching	46.8%	Improvement
	Academic G			49.		29.4/60	Approaching		
High	Academic A		t		7%	9.2/30 18.2/40	Does Not Meet Approaching	45.9%	Improvement
	Academic G				4%				

(-) No Reportable Data

*Under state accountability policy, 95% of students must participate in state assessments. Students who are excused from testing by a parent or guardian do not impact the Accountability Participation Rate that is used to determine whether the overall rating is reduced by one level. Districts or schools with less than 95% total participation in ELA and Math receive a "Low Total Participation" descriptor to help readers when interpreting accountability data. The descriptor does not impact framework calculations. Multilingual Learners in their first year in the U.S. who were eligible to take the ELP assessment count as participants for ELA.



Elementary School - (1 Year)

ACADEMIC ACHIEVEMENT

			Participation	Mean Scale	Percentile	Pts Earned/	
Subject	Student Group	Count	Rate	Score	Rank	Eligible	Rating
CMAS - English	All Students	247	95.2%	721.9	13	2.00/8	Does Not Meet
Language Arts	Previously Identified for READ Plan	52	100.0%	696.5	-	0.00/0	-
	Free/Reduced-Price Lunch Eligible	139	96.7%	711.7	2	0.25/1	Does Not Meet
	Minority Students	148	93.1%	710.9	1	0.25/1	Does Not Meet
	Multilingual Learners	104	92.7%	706.4	1	0.25/1	Does Not Meet
	Students with Disabilities	47	92.5%	701.3	1	0.25/1	Does Not Meet
CMAS - Math	All Students	251	97.8%	718.5	14	2.00/8	Does Not Meet
	Free/Reduced-Price Lunch Eligible	140	97.4%	708.8	3	0.25/1	Does Not Meet
	Minority Students	152	97.1%	707.9	2	0.25/1	Does Not Meet
	Multilingual Learners	108	98.4%	705.7	2	0.25/1	Does Not Meet
	Students with Disabilities	46	90.6%	705.3	1	0.25/1	Does Not Meet
CMAS - Science	All Students	53	95.2%	708.5	4	2.00/8	Does Not Meet
	Free/Reduced-Price Lunch Eligible	31	92.1%	704.0	1	0.25/1	Does Not Meet
	Minority Students	31	92.5%	702.9	1	0.25/1	Does Not Meet
	Multilingual Learners	20	92.6%	700.3	1	0.25/1	Does Not Meet
	Students with Disabilities	n < 16	-	-	-	0.00/0	-
TOTAL		*	*	*	*	8.75/35	Does Not Meet

ACADEMIC GROWTH

			Median Growth		
Subject	Student Group	Count	Percentile/Rate	Pts Earned/ Eligible	Rating
CMAS - English	All Students	169	43.0	4.00/8	Approaching
Language Arts	Free/Reduced-Price Lunch Eligible	91	41.0	0.50/1	Approaching
	Minority Students	100	42.0	0.50/1	Approaching
	Multilingual Learners	70	40.5	0.50/1	Approaching
	Students with Disabilities	37	39.0	0.50/1	Approaching
CMAS - Math	All Students	169	44.0	4.00/8	Approaching
	Free/Reduced-Price Lunch Eligible	91	39.0	0.50/1	Approaching
	Minority Students	100	39.0	0.50/1	Approaching
	Multilingual Learners	70	38.0	0.50/1	Approaching
	Students with Disabilities	36	42.0	0.50/1	Approaching
English Language	English Language Proficiency	115	38.0	1.00/2	Approaching
Proficiency	On Track to EL Proficiency	115	49.6%	0.50/2	Does Not Meet
TOTAL		*	*	13.50/28	Approaching

This page displays the performance indicator data for the elementary school level. For the 1-year report, calculations are based on 2024 state assessment results. Multi-year reports include 2022 through 2024 results.

Academic Achievement: mean scale scores represent outcomes for designated subjects and student groups; participation rates included on this page count parent excusals as non-participants. Cut-scores for the CMAS Science metric were re-normed based on 2024 results.

Academic Growth: median student growth percentiles and percentages of students on track to meet targets represent outcomes for designated subjects and student groups.

For additional information regarding Academic Achievement and Academic Growth points, cut-points, and ratings, refer to the scoring guide at the end of this document. Additional resources are available at http://www.cde.state.co.us/accountability/accountabili

Multilingual Learners describes students that are Non-English Proficient (NEP), Limited English Proficient (LEP), and Fluent English Proficient (FEP) - Monitor Year 1, Monitor Year 2, Exited Year 1, & Exited Year 2.



Middle School - (1 Year)

ACADEMIC ACHIEVEMENT

			Participation	Mean Scale	Percentile	Pts Earned/	
Subject	Student Group	Count	Rate	Score	Rank	Eligible	Rating
CMAS - English	All Students	114	96.8%	727.1	21	4.00/8	Approaching
Language Arts	Free/Reduced-Price Lunch Eligible	58	98.4%	721.5	11	0.25/1	Does Not Meet
	Minority Students	73	95.2%	719.8	8	0.25/1	Does Not Meet
	Multilingual Learners	40	91.3%	707.6	1	0.25/1	Does Not Meet
	Students with Disabilities	19	95.0%	699.7	1	0.25/1	Does Not Meet
CMAS - Math	All Students	115	99.2%	724.0	31	4.00/8	Approaching
	Free/Reduced-Price Lunch Eligible	59	100.0%	718.7	19	0.50/1	Approaching
	Minority Students	74	98.8%	716.2	14	0.25/1	Does Not Meet
	Multilingual Learners	41	97.8%	706.0	2	0.25/1	Does Not Meet
	Students with Disabilities	19	95.0%	702.6	1	0.25/1	Does Not Meet
CMAS - Science	All Students	52	98.3%	715.6	17	4.00/8	Approaching
	Free/Reduced-Price Lunch Eligible	28	100.0%	706.2	6	0.25/1	Does Not Meet
	Minority Students	32	97.3%	708.3	8	0.25/1	Does Not Meet
	Multilingual Learners	n < 16	-	-	-	0.00/0	-
	Students with Disabilities	n < 16	-	-	-	0.00/0	-
TOTAL		*	*	*	*	14.75/34	Approaching

ACADEMIC GROWTH

Subject	Student Group	Count	Median Growth Percentile/Rate	Pts Earned/ Eligible	Rating
CMAS - English	All Students	113	37.0	4.00/8	Approaching
Language Arts	Free/Reduced-Price Lunch Eligible	57	30.0	0.25/1	Does Not Meet
	Minority Students	72	40.0	0.50/1	Approaching
	Multilingual Learners	39	46.0	0.50/1	Approaching
	Students with Disabilities	n < 20	-	0.00/0	-
CMAS - Math	All Students	113	42.0	4.00/8	Approaching
	Free/Reduced-Price Lunch Eligible	57	45.0	0.50/1	Approaching
	Minority Students	72	43.5	0.50/1	Approaching
	Multilingual Learners	39	41.0	0.50/1	Approaching
	Students with Disabilities	n < 20	-	0.00/0	-
English Language	English Language Proficiency	20	47.5	1.00/2	Approaching
Proficiency	On Track to EL Proficiency	20	15.0%	1.00/2	Approaching
TOTAL		*	*	12.75/26	Approaching

This page displays the performance indicator data for the middle school level. For the 1-year report, calculations are based on 2024 state assessment results. Multi-year reports include 2022 through 2024 results.

Academic Achievement: mean scale scores represent outcomes for designated subjects and student groups; participation rates included on this page count parent excusals as non-participants. Cut-scores for the CMAS Science metric were re-normed based on 2024 results.

Academic Growth: median student growth percentiles and percentages of students on track to meet targets represent outcomes for designated subjects and student groups.

For additional information regarding Academic Achievement and Academic Growth points, cut-points, and ratings, refer to the scoring guide at the end of this document. Additional resources are available at <a href="http://www.cde.state.co.us/accountability/accou

Multilingual Learners describes students that are Non-English Proficient (NEP), Limited English Proficient (LEP), and Fluent English Proficient (FEP) - Monitor Year 1, Monitor Year 2, Exited Year 1, & Exited Year 2.



High School - (1 Year)

ACADEMIC ACHIEVEMENT

			Participation	Mean Scale	Percentile	Pts Earned/	
Subject	Student Group	Count	Rate	Score	Rank	Eligible	Rating
CO PSAT - Reading	All Students	125	94.8%	405.6	9	2.00/8	Does Not Meet
& Writing	Free/Reduced-Price Lunch Eligible	65	90.5%	382.3	2	0.25/1	Does Not Meet
	Minority Students	93	93.1%	378.9	2	0.25/1	Does Not Meet
	Multilingual Learners	38	92.7%	316.1	1	0.25/1	Does Not Meet
	Students with Disabilities	19	95.2%	296.8	1	0.25/1	Does Not Meet
CO PSAT - Math	All Students	125	95.6%	409.0	31	4.00/8	Approaching
	Free/Reduced-Price Lunch Eligible	65	91.9%	379.5	10	0.25/1	Does Not Meet
	Minority Students	93	94.1%	385.6	13	0.25/1	Does Not Meet
	Multilingual Learners	38	95.1%	335.0	1	0.25/1	Does Not Meet
	Students with Disabilities	19	95.2%	326.8	1	0.25/1	Does Not Meet
CMAS - Science	All Students	70	87.5%	719.1	10	2.00/8	Does Not Meet
	Free/Reduced-Price Lunch Eligible	37	92.5%	713.5	4	0.25/1	Does Not Meet
	Minority Students	49	87.5%	712.0	3	0.25/1	Does Not Meet
	Multilingual Learners	22	91.7%	692.1	1	0.25/1	Does Not Meet
	Students with Disabilities	n < 16	-	-	-	0.00/0	-
TOTAL		*	*	*	*	10.75/35	Does Not Meet

ACADEMIC GROWTH

Cubicat	Chudant Cuaun	Count	Median Growth	Dto Formed / Flimikie	Doting
Subject CO PSAT/SAT -	Student Group All Students	Count 119	Percentile/Rate 38.0	Pts Earned/ Eligible 4.00/8	Rating Approaching
Reading & Writing		65	38.0	/	
	, 5			0.50/1	Approaching
	Minority Students	84	36.0	0.50/1	Approaching
	Multilingual Learners	31	26.0	0.25/1	Does Not Meet
	Students with Disabilities	n < 20	-	0.00/0	-
CO PSAT/SAT -	All Students	168	40.0	4.00/8	Approaching
Math	Free/Reduced-Price Lunch Eligible	95	39.0	0.50/1	Approaching
	Minority Students	120	38.5	0.50/1	Approaching
	Multilingual Learners	52	25.5	0.25/1	Does Not Meet
	Students with Disabilities	28	14.0	0.25/1	Does Not Meet
English Language	English Language Proficiency	55	35.0	1.00/2	Approaching
Proficiency	On Track to EL Proficiency	55	9.1%	0.50/2	Does Not Meet
TOTAL		*	*	12.25/27	Approaching

This page displays the performance indicator data for the high school level. For the 1-year report, calculations are based on 2024 state assessment results. Multi-year reports include 2022 through 2024 results.

Academic Achievement: mean scale scores represent outcomes for designated subjects and student groups; participation rates included on this page count parent excusals as non-participants. Cut-scores for the digital PSAT/SAT and CMAS Science metrics were re-normed based on 2024 results. Academic Growth: median student growth percentiles and percentages of students on track to meet targets represent outcomes for designated subjects and

Academic Growth: median student growth percentiles and percentages of students on track to meet targets represent outcomes for designated subjects and student groups.

For additional information regarding Academic Achievement and Academic Growth points, cut-points, and ratings, refer to the scoring guide at the end of this document. Additional resources are available at <a href="http://www.cde.state.co.us/accountability/accou

Multilingual Learners describes students that are Non-English Proficient (NEP), Limited English Proficient (LEP), and Fluent English Proficient (FEP) - Monitor Year 1, Monitor Year 2, Exited Year 1, & Exited Year 2.



High School - (1 Year)

			Best		Participation	Pts Earned/	
Subject	Student Group	Count	Rate	Rate/Score	Rate	Eligible	Rating
CO SAT - Reading	All Students	67	*	435.1	86.3%	1.00/4	Does Not Meet
& Writing	Free/Reduced-Price Lunch Eligible	37	*	410.8	90.7%	0.25/1	Does Not Meet
	Minority Students	46	*	413.0	83.9%	0.25/1	Does Not Meet
	Multilingual Learners	18	*	333.3	79.2%	0.25/1	Does Not Meet
	Students with Disabilities	n < 16	*	-	-	0.00/0	-
CO SAT - Math	All Students	68	*	422.9	86.3%	1.00/4	Does Not Meet
	Free/Reduced-Price Lunch Eligible	38	*	404.5	90.7%	0.25/1	Does Not Meet
	Minority Students	47	*	405.7	83.9%	0.25/1	Does Not Meet
	Multilingual Learners	19	*	328.9	79.2%	0.25/1	Does Not Meet
	Students with Disabilities	n < 16	*	-	-	0.00/0	-
Dropout Rate	All Students	503	*	2.0%	*	6.00/8	Meets
	Free/Reduced-Price Lunch Eligible	253	*	1.6%	*	1.50/2	Meets
	Minority Students	367	*	1.9%	*	1.50/2	Meets
	Multilingual Learners	144	*	4.2%	*	1.00/2	Approaching
	Students with Disabilities	78	*	3.8%	*	1.00/2	Approaching
Matriculation	All Students	63	*	44.4%	*	1.00/4	Does Not Meet
Rate	2 Year	*	*	1.6%	*	0.00/0	-
	4 Year	*	*	27.0%	*	0.00/0	-
	CTE	*	*	19.0%	*	0.00/0	-
	Military	*	*	0.0%	*	0.00/0	-
	Postsecondary Program	*	*	0.0%	*	0.00/0	-
Graduation Rate	All Students	86	7yr	95.3%	*	8.00/8	Exceeds
	Free/Reduced-Price Lunch Eligible	58	7yr	96.6%	*	2.00/2	Exceeds
	Minority Students	58	7yr	96.6%	*	2.00/2	Exceeds
	Multilingual Learners	26	7yr	96.2%	*	2.00/2	Exceeds
	Students with Disabilities	n < 16	-	-	*	0.00/0	-
TOTAL		*	*	*	*	29.50/48	Approaching

REFERENCE TABLE: DISAGGREGATED GRADUATION RATES

Student Group	4-Year Rate	5-Year Rate	6-Year Rate	7-Year Rate	Best Rate
All Students	75.6%	93.8%	85.5%	95.3%	7yr
Free/Reduced-Price Lunch Eligible	77.0%	92.5%	85.4%	96.6%	7yr
Minority Students	72.1%	92.3%	85.4%	96.6%	7yr
Multilingual Learners	69.7%	-	87.5%	96.2%	7yr
Students with Disabilities	-	-	-	-	-

CO SAT: represent outcomes for designated subjects and student groups; participation rates count parent excusals as non-participants. For the 1-year report, calculations are based on 2024 state assessment results. Multi-year reports include 2022-2024 results. Cut-scores were re-normed based on 2024 results. Dropout Rates: represent percentages of students enrolled in grades 7-12 for districts and 9-12 for schools at any time during the year who left and did not subsequently enroll in another Colorado school. 1-Year calculations are based on the 2023 End of Year (EOY) data submission. Multi-year reports include 2021 through 2023 records.

Matriculation Rates: represent percentages of high school graduates with a qualifying credential, enrollment, or enlistment status in a Career & Technical Education (CTE) program, a 2- or 4-year institute of higher education, a branch of the military, or a postsecondary program. Beginning in 2024, high school graduates who were enrolled in ASCENT, P-TECH, or TREP programs (i.e., Postsecondary Program) during their 5th year of high school count as successes. 1-Year calculations are based on the 2023 graduation cohort. Multi-year reports include 2021 through 2023 records.

Graduation Rates: represent percentages of students graduating high school within designated timeframes. Ratings are based on the best of the 4-, 5-, 6-, and 7-year graduation rates. AYGs designate Anticipated Years of Graduation, which are defined as four years after the year that students initially enroll in 9th grade. Calculations for 1-Year and Multi-Year reports are based on data for students with AYGs between 2020 and 2023.

For additional information about ratings, refer to the scoring guide on the last page of this report. Additional resources are available at http://www.cde.state.co.us/accountability/accountability-resources

Multilingual Learners describes students that are Non-English Proficient (NEP), Limited English Proficient (LEP), and Fluent English Proficient (FEP) - Monitor Year 1, Monitor Year 2, Exited Year 1, & Exited Year 2.

Performance Indicator	Measure/Metric			Rating		Point Value	
	Mean Scale Score was:				All Students	Each Disaggregated Group	ELP On Track Growth
	at or above the 85th percentile			Exceeds	8	1.00	2.0
Academic Achievement	at or above the 50th percentile but below t	he 85th percent	ile	Meets	6	0.75	1.5
&	 at or above the 15th percentile but below t 			Approaching	4 0.50		1.0
ELP On Track Growth	below the 15th percentile			Does Not Meet	2	0.25	0.5
	Students Previously Identified for a READ Plan (b	onus point)					•
	CMAS ELA Mean scale score at or above 72		Expectations cut	-score)		1 bonus point	
	Median Growth Percentile was:				Each Disaggregated All Students Group		ELP
	• at or above 65			Exceeds	8	1.00	2.0
Academic Growth	• at or above 50 but below 65			Meets	6	0.75	1.5
	 at or above 35 but below 50 			Approaching	4	0.50	1.0
	• below 35			Does Not Meet	2	0.25	0.5
	Mean CO SAT Reading and Writing (EBRW) scale	score was**:				5 1 5	
		1-Year	3-Year		All Students Each Disaggre		regated Group
-	at or above	553.1	552.5	Exceeds	4	1	L.00
	below previous cut but at or above	494.6	495.1	Meets	3	().75
	below previous cut but at or above	448.1	452.5	Approaching	2	().50
	• below	448.1	452.5	Does Not Meet	1 0.).25
	Mean CO SAT Math scale score was**:	1-Year	3-Year		All Students Each Disaggr		regated Group
	at or above	527.0	522.5	Exceeds			L.00
	below previous cut but at or above	465.8	466.4	Meets	3	().75
	 below previous cut but at or above 	423.3	424.7	Approaching	2	().50
	• below	423.3	424.7	Does Not Meet	1	().25
	Dropout Rate: The district or school dropout rate	e was (of all scho	ools in 2017):		All Students	Each Disagg	regated Group
Postsecondary and	• at or below 0.5%			Exceeds	8		2.0
Workforce Readiness	• at or below 2.0% but above 0.5%			Meets	6		1.5
	 at or below 5.0% but above 2.0% 			Approaching	4		1.0
	• above 5.0%			Does Not Meet	2		0.5
	Matriculation Rate (of all schools in 2018):					All Students	
	• at or above the 75.8%			Exceeds		4	
	• at or above 61.1% but below 75.8%			Meets		3	
	• at or above 46.8% but below 61.1%			Approaching		2	
	• below 46.8%			Does Not Meet		1	
	Graduation Rate and Disaggregated Graduation	Rate (Best of 4-	, 5-, 6-, or 7-yea	r):	All Students	Each Disagg	regated Group
	• at or above 95.0%			Exceeds	8		2.0
	• at or above 85.0% but below 95.0%			Meets	6		1.5
	• at or above 75.0% but below 85.0%			Approaching	4		1.0
	• below 75.0%			Does Not Meet	2		0.5

Academic Achievement: Mean Scale Score by Percentile Cut-Points

		e Academic Achievement Indicator reflects achievement as measured by the mean scale score on Colorado's standardized assessments. The presented targets for the Achievement									
The Academic Achieven	nent Indicator re	eflects achiev	ement as meas	sured by the m	ean scale score	on Colorado's s	standardized as	ssessments. Th	ne presented t	argets for the <i>l</i>	Achievement
		English Lan	guage Arts &								
	Reading & Writing for CO PSAT			Mathematics			Science				
			CO PSAT	CO PSAT			CO PSAT	CO PSAT			
Percentile	Elementary	Middle	1-Year	3-Year	Elementary	Middle	1-Year	3-Year	Elem	Middle	High
1 010011110	Licification	windule	1-icai	J-rear	Liementary	Iviluale	11001	5 Tear	LICIII	winduic	i iigii
15th percentile	722.3	724.1	415.1	419.1	719.1	716.5	387.4	397.6	717.9	714.2	721.4
	,				,				-		-

Percent of Students On Track for ELP Growth Targets							
	ELP On Track Growth						
Percentile	Elem	Middle	High				
15th percentile	52.1%	13.8%	14.1%				
50th percentile	64.4%	24.2%	22.7%				
85th percentile	76.7%	37.3%	35.1%				

Total Possible	Points by Performance Indicator		
Indicator	Total Possible Points	Elementary/Middle	High/District
Achievement	36 points (8 per subject for all students, 4 per subject by disaggregated group)	40%	30%
Growth	28 total points (8 per subject for all students, 4 per subject by disaggregated group, 2 for ELP growth, 2 for ELP On Track Growth)	60%	40%
Postsecondary Readiness	52 total points (16 for graduation, 4 for matriculation, 16 for dropout, 8 per CO SAT subject)	not applicable	30%

Cut-Points for	Each Performance Indicator	
Achievement;	Cut-Point: The district or school earned.	of points eligible
Growth;	 at or above 87.5% 	Exceeds
Postsecondary	 at or above 62.5% but below 87.5% 	Meets
Readiness	 at or above 37.5% but below 62.5% 	Approaching
Reduitiess	• below 37.5%	Does Not Meet

Cut-Points for Plan/Ca	ategory Type Assignment	t	
	District	School	Accreditation Category/Plan Type
	74.0%	not applicable	Accredited w/Distinction (District only)
Total Framework Points	56.0%	53.0%	Accredited (District) or Performance Plan (School)
Total Framework Points	44.0%	42.0%	Accredited w/Improvement Plan (District) or Improvement Plan (School)
	34.0%	34.0%	Accredited w/Priority Improvement Plan (District) or Priority Improvement (School)
	25.0%	25.0%	Accredited w/Turnaround Plan(District) or Turnaround Plan (School)

* School data used as baseline: 2016 for CMAS & CoAlt ELA & Math (g3-8). 2024 for CO PSAT & CoAlt EBRW/ELA & Math (g9-10). 2024 for CMAS and CoAlt Science (g5, 8, 11). 2024 for ELP On Track to Proficiency Growth as planned prior to the COVID-19 pandemic.

** 2024 school data used as baseline for CO SAT & CoAlt EBRW/ELA & Math (g11).

Lake County School District 328 West 5th Street Leadville, CO 80461 719-486-6800

RESOLUTION NO. 25-09

WHEREAS, Lake County School District has been accredited by the Colorado Department of Education; and

WHEREAS, the local board of education is required to accredit local schools;

THEREFORE, the Board of Education of Lake County School District R-1 accredits Lake County School District as Improvement, Cloud City High School: Improvement; Lake County High School: Improvement; Lake County Intermediate School: Priority Improvement; and Lake County Elementary: Not eligible for review, for the 2024-2025 school year.

Secretary

President

Dated: September 23, 2024



The Center Early Childhood Programs Lake County School District R-1 315 West 6th Street Leadville, CO 80461

Phone 719 486-6928 Fax 719 486-3421

Head Start, Colorado Preschool Program, Tuition-Based Preschool and School Age Programs, Services for Children with Special Needs

Head Start Informational Items for Governing Board

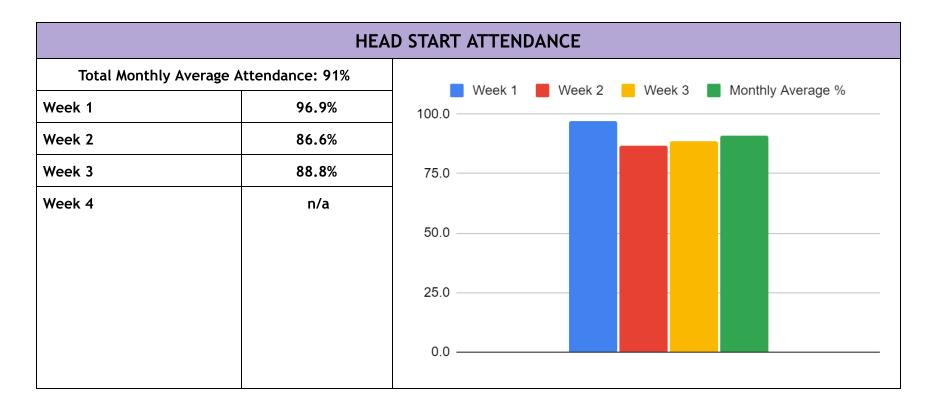
Informational Items:

- 1. August Director's Report
- 2. August Budget Report

The Center at Lake Country Elementary School Lake County School District Early Head Start and Head Start Director's Report August 2024

				PROGRA	M ENRO	LLMENT			
Program	Funde	ed Enrolln	nent		rent Iment		Income Ilment	Waitlist	Children with
	Total	Reg.	Full	Reg	Full	OI	35% OI	3-5 Yrs	Disabilities
Head Start	40	22	18	22	7	4	6 out of 14	0	2
Early Head Start	12	12	x	11	x	1	1 out of 3	0	0
UPP (4 yo IEP)	20	0	20	0	4-	-	-	-	2
UPP (4 yo-non IEP)	80	50	30	9	20				0
UPP (3yo IEP)	-	-	-	5	-	-	-	-	5
UPP (3yo-non IEP)	12	12	-	12	-	-	-	-	0
Tuition									

Comments: Head Start spots must be filled within 30 days of a child dropping. Spaces open less than 30 days at the end of a calendar month are counted as enrolled. UPP payments are based on actual enrollment, not available slots. Many families are still completing the process. This means our numbers and UPP numbers are still being reconciled. 14 total IEPs Total PK enrollment is 69.



	INSTRUCTION/CURRICULUM
TS GOLD	3 years old (Green Color Band) - 28 out of 64 = 44%
	4 years old (Blue Color Band) - 36 out of 64 = 56%
	***Children in the 2 $rac{1}{2}$ classroom are also using the Green Color Band per guidance from Results Matter
Curriculum Update	 Creative Curriculum is used for classroom setup and schedules. CKLA is a supplemental literacy curriculum. Second Step is the social-emotional curriculum. 2 ½ classroom uses Creative Curriculum IT2.

HEALTH

Comments: Screenings and assessments are underway for the new school year. Health plans are being established. Preliminary numbers will be reported for September.

		BUDGET AND IN-KIND		
	Budget		In-Kind	
		Monthly	YTD	% Complete
Head Start Budget	See Attached	\$2,772	\$12,095	Total In Kind YTD FY24: \$12,095 Total amount of In Kind needed for FY24: \$190,905 Left to document: \$178,810
Early Head Start Budget	See Attached			
		MEALS COUNTED		
CACFP-Free/Reduced meal re	imbursement	Head Start portion of clair July : \$0 August : in process	ns:	

Monthly Volunteers: 3Monthly Head Start volunteers: 0YTD: 15
--

Grant	, Program Updates, and Program Monitoring
Grant Updates:	As of 8/9/24, HS Drawdowns - FY24 drawdown = \$40,023 FY24 funds remaining = \$436,844 including COLA supplement

Family Fun Night:	FY25 schedule TBD
Staff:	Listed vacancies are for one Early Childhood Special Education teacher, one lead preschool teacher and substitutes.

Self-Assessm	nent, Program Improvement, and Strategic Planning
Self-Assessment	The new Preschool Director will coordinate with the LCES Principal and the Head Start Specialist in completing the Self-Assessment of the program.
Program Improvement Plan	The PIP will be updated and renewed for the new program year and the application for the new five year Head Start program period.
Strategic Planning	The team will review program data and plan for the upcoming year, as determined by the new director and new principal.

Submitted by:	Date:
Mary Jelf, Business Manager	September 10, 2024

Image:			FERDIADY	MADCH	ADDTI	MAV				A TOUCH	CTONSTONO		NOVEMBER			_									
Image: problem Image:				in the second seco				2	7061	AUSUSI	SEFIEMBER	OCIOBER		DECEMBER	JANUAKY	r Encumbered	1151	g L	FY24 w/COLA						
Image: bio	FY24 Revenue				\$ 54,891.00	*	*											\$ 202.726.00	¢ 608 441 0						
International International<	NURSE SALARY						*		\$ 540.93 \$	\$ 566.23	\$ 566.23	\$ 566.23				21			0.14						
The sector is a sector	NURSE MEDICARE		7.85			*	~		\$ 7.85 \$	1 8.20	\$ 8.20	\$ 8.20	•			20			10						
The sector is a sector	NURSE PERA		115.76	115.76	s	*	*	\$ 115.76	\$ 115.76 \$	1 121.17	\$ 121.17	\$ 121.17	\$	\$ 12		17		-	- 28						
International Internat	NURSE HEALTH		0.24	*	*	~	*	\$ 0.24			\$ 0.24 5	\$ 0.24				24									
1 1	CUSTODIAN SALARY	Custodian Salary	2,478.35			*	1,7		\$ 1,813.68		\$ 1,995.05	\$ 1,995.05	\$ 1.9	\$ 1.9	s 1.9	05		\$ 21.703.37	20.00						
The contract of the co	CUSTODIAN MEDICARE	Custodian Medicare				*	*		\$ 25.41 \$	1 27.95	\$ 27.95	\$ 27.95		•	•	95			30						
Interpretation Interpreation Interpretation Interpre	CUSTODIAN PERA	Custodian PERA	513.18	. \$		~	\$		\$ 375.01 \$	\$ 412.51	412.51	412.51				12		4	0. 0						
Image: biology of the biolog	USTODIAN HEALTH	Custodian Health			\$ 412.00	~	~				453.20	453.20													
Image: biology of the problem in the proble	BUS DR SALARY	Bus Driver Salary	1	-	-		\$ 1				1 787 07	E 1 787 07				10		ľ							
Terretion Terretion <t< td=""><td>US DR MEDICARE</td><td>Bus Driver Medicare</td><td>\$ 25.63</td><td>25.60</td><td></td><td></td><td></td><td></td><td></td><td></td><td>TE DE EN</td><td>16:10/14 6</td><td></td><td></td><td>•</td><td>16.</td><td></td><td></td><td>00'07 -</td></t<>	US DR MEDICARE	Bus Driver Medicare	\$ 25.63	25.60							TE DE EN	16:10/14 6			•	16.			00'07 -						
Interview Interview <t< td=""><td>US DR PERA</td><td>Bus Driver PERA</td><td>378.20</td><td>377 80</td><td></td><td></td><td></td><td></td><td></td><td></td><td>00.02</td><td>00'07</td><td></td><td></td><td></td><td>00</td><td></td><td></td><td>. 30</td></t<>	US DR PERA	Bus Driver PERA	378.20	377 80							00.02	00'07				00			. 30						
Image: marking			210.01	10.110	•	•	*		+		377.80	377.80	~	•	•	.80			2,30						
Market for the formation of the fo	US REALIN	Bud Driver Health	164.93			*	•		\$ 407.18	\$ 163.16	\$ 167.39	\$ 167.39	*	*	•	39		\$ 2,204.04	6,00						
Outcome	DM SALARIES	Administration Salary	1,871.63	1,871.63	**	*	**																		
1 2001 <t< td=""><td>C SALARY</td><td>Child Care Salary</td><td>32,643.78</td><td>33,607.05</td><td>*</td><td>~</td><td>*</td><td>(2,673.97)</td><td>16,282.30</td><td></td><td>\$ 29,828.88</td><td>\$ 29,828.88</td><td></td><td>*</td><td>•</td><td>88</td><td></td><td>m</td><td>391,36</td></t<>	C SALARY	Child Care Salary	32,643.78	33,607.05	*	~	*	(2,673.97)	16,282.30		\$ 29,828.88	\$ 29,828.88		*	•	88		m	391,36						
Interface Interface <t< td=""><td>ANAGER SALARY</td><td></td><td></td><td></td><td></td><td></td><td></td><td></td><td></td><td></td><td></td><td></td><td></td><td></td><td></td><td></td><td></td><td></td><td></td></t<>	ANAGER SALARY																								
Mathematication 1 201 <	PED SALARY																								
Montion	UBSTITUTE SALARY																								
Officiential Control	ADM MEDICARE	Administration Medicare																							
Mathematication	CC MEDICARE	Child Care Medicare							+-		410 04	4 A10 DA	. 410.014			2									
Matrix Matrix<	ANAGER MEDICARE								+			40'6Tt C	0'6Tt C	~	~	5			18,6						
Matrix Matrix<	PED MEDICARE								+	T								•							
Matrix Image: problem Image: problem<	INSTITUTE MEDICARE														+			•	0						
Transmission Transmission<	M DED A	A designment of the second								1								•	•						
Image: constrained by the co	DEDA		400.33	\$C.004		•			-										•						
Test of the formation of the forma		Cuild Care FERM	0/4/.44	16,556,0	5 4,4	*	\$ 3,968.08		-		\$ 6,200.74	\$ 6,200.74	•	•	•	74			44,14						
Matrix for the formation of the fo		Administration Heatin		0.63			~											\$ 414.45							
Market for the formation of the fo	HEALTH	Child Care Health					\$ 2,963.35		+		\$ 4,326.26	\$ 4,326.26	•	•	*	.26		\$ 47,874.11	60,54						
Matrix Solution <	0/ IECH	Professional / lechnical Fees																•							
Market All (1) (2) (2) (2) (2) (2) (2) (2) (2) (2) (2	NCATION	Education (Prof Dev)*				\$			\$ 1,675.00									**	9,08						
Match Market M	PT MACHINE	Copy Machine			\$ 623.92	•		623.94	623.94		-		•	•	•	.29		\$ 6,487.40	5,98						
Matrix Matrix<	U/DENIAL	medical / Dental Fees																•							
Matrix function Matrix fun			05.121	00.622	\$	~	~									\$ 547.7	2		1,50						
Matrix functions Image: state st		otudent Iransportation																•	1,00						
Mathematication 1/12 3 2020 4 20200 <th< td=""><td></td><td>Insurance / Audit</td><td></td><td></td><td></td><td></td><td></td><td></td><td></td><td></td><td></td><td></td><td></td><td></td><td></td><td></td><td></td><td>•</td><td></td></th<>		Insurance / Audit																•							
Total for the formation of the for	EPHONE	Telephone (building and cell)				•	~	\$ 67.14	\$ 67.14 1	\$ 83.93	\$ 83.93	\$ 83.93	•	•	•	.93			1,00						
Martine international constraints 2	SIAGE	Postage							\$ 131.53										. 20						
Optimize 2 - volte 1 - volte 1 </td <td>AVEL/ REGISTINATION</td> <td>Cumples</td> <td></td> <td>27.0.23</td> <td></td> <td></td> <td>~</td> <td></td> <td></td> <td></td> <td>\$ 200.00</td> <td></td> <td></td> <td></td> <td></td> <td></td> <td></td> <td></td> <td>1,29</td>	AVEL/ REGISTINATION	Cumples		27.0.23			~				\$ 200.00								1,29						
Marking Line Solution		Suppres				•		55.91	1,778.24		\$ \$00.00	\$ 500.00	•	~	s	00									
Model Image: model		Unities				•	\$ 1,130.56		-+		\$ 1,534.71	\$ 1,534.71	•	*	•	00									
Molecular Molecular <t< td=""><td>JES/FEES</td><td>Dues / Fees</td><td></td><td></td><td>\$ 526.06</td><td>~</td><td></td><td></td><td>\$ 20.71</td><td></td><td></td><td></td><td></td><td></td><td></td><td></td><td></td><td>\$ 650.77</td><td></td></t<>	JES/FEES	Dues / Fees			\$ 526.06	~			\$ 20.71									\$ 650.77							
Multicity Solution		Equipment																•							
Multication 5 5601364 5 4537364 5 4537316 5 3537364 5 4537316 5 3334666 5 (168000) 5 551354 5 503342 5 4038415 <	HILLES	Vehicles																							
Notice Solution <	rections/adjustments														-			•							
5 55,61134 5 5,532,504	CASH					*	\$ 33,346.88	(1,680.05)	\$ 36,135.14		49,598.16		*	*	**	*	*	*	\$ 608,440.00						
0 5 5 5 10 0	3					*	÷	\$ (1,680.05)											\$ 35,194.05						
5 5561124 57.064/71 5 23.07356 5 5.0132.44 5 3.01326 5 3.01326 5 3.01326 5 3.01326 5 3.01326 5 3.01326 5 3.01326 5 3.01326 5 3.01326 5 3.01326 5 3.01326 5 3.01326 5 3.01326 5 3.01326 5 3.01326 5 3.01326 5 3.01326 5 3.01326	mulative total				**	*	\$	\$ 234,392.74		83,373.56			44	**	49 \$ 331,494.	.94									
R11,73:26 S.61.12 S.66.126 S.66.128 S.66.128 <th< td=""><td>o total</td><td></td><td></td><td></td><td>••</td><td>*</td><td>**</td><td>\$ 259,212.69</td><td>\$ 36,135.14 \$</td><td>\$ 83,373.56</td><td></td><td></td><td></td><td></td><td></td><td></td><td></td><td></td><td></td></th<>	o total				••	*	**	\$ 259,212.69	\$ 36,135.14 \$	\$ 83,373.56															
Nome S 5,612,61 S,513,561 S,613,64 S,614,64 S,613,64 S,613,64 S,613,64 S,613,64 S,613,64 S,613,64 S,613,64 S,613,64 S,614,64	IS Total		\$11,579.29	\$5,611.22					\$0.00																
4 55.61.14 5 55.61.14 5 55.71.84 5 57.716.3 5 57.716.3 5 57.716.3 5 57.716.3 5 57.716.3 5 57.716.3 5 57.716.3 5 57.716.3 5 57.716.3 5 57.716.3 5 57.716.3 5 57.716.3 5 <th< td=""><td></td><td></td><td></td><td></td><td></td><td></td><td></td><td>N</td><td></td><td></td><td></td><td></td><td></td><td></td><td></td><td></td><td></td><td></td><td></td></th<>								N																	
Demo \$11,579,19 \$5,611,20 \$11,694,70 \$5,87,25 \$(440,14) \$5,105,90 \$12,727,00 \$10,727,00	S CASH			\$ 55,235,94			\$ 33.346.88	< (1.680.05)	36 175 14																
Month 567/19313 519.04.10 62.010.0.50 50.00 <td>ts cash</td> <td></td> <td>\$11.579.79</td> <td>\$5.611.37</td> <td>1.1</td> <td>+</td> <td>25 9A7 75</td> <td>141 02430</td> <td>46 110 50</td> <td></td> <td></td> <td></td> <td></td> <td></td> <td></td> <td></td> <td>T</td> <td></td> <td></td>	ts cash		\$11.579.79	\$5.611.37	1.1	+	25 9A7 75	141 02430	46 110 50								T								
Services Severation Severatio	DTAL CASH				an out the	1		(LTINCLE)	ccorrint	\$14,727.00							-	\$ 69,087.81							
Dots 55,51.00 5,480,02.01 5,867,73.15 5,866,73.06 5,886,869 Non 55,51.00 5,809,100 45,82.00 3,347.00 5,864,73.06 5,886,869 Non 55,51.00 5,489.100 45,82.00 3,347.00 3,344.00 3,344.00 5,886,869 Non 5,55.100 5,489.100 6,540.00 5,847.00 5,840.00			CT'CCT'INC	01./ to/not	CO'00//70¢	-	-	(61'011'76)		\$99,905.42	\$0.00	\$0.00				00	_	\$386,854.11	_						
35,511.00 5,212.00 5,313.100 <th 5"5"5"5"5,313.100<="" colspan="6" td="" th<=""><td>umulative CASH</td><td></td><td>\$0/,195.15</td><td>\$128,040.29</td><td>\$190,747.14</td><td></td><td></td><td>284,642.96</td><td></td><td></td><td></td><td></td><td></td><td></td><td></td><td></td><td></td><td></td><td></td></th>	<td>umulative CASH</td> <td></td> <td>\$0/,195.15</td> <td>\$128,040.29</td> <td>\$190,747.14</td> <td></td> <td></td> <td>284,642.96</td> <td></td>						umulative CASH		\$0/,195.15	\$128,040.29	\$190,747.14			284,642.96											
Device 55,51,00 5,49,1,00 5,30,2,00 4,5,32,1,00 3,1,4,1,00 3,1,4,1,00 3,1,4,1,00 5,3,4,1,1,00 5,3,4,1,1,00 5,3,4,1,1,00 5,3,4,1,1,00 5,3,4,1,1,00 5,3,4,1,1,00 5,3,4,1,1,00 5,3,4,1,1,00 5,3,4,1,1,00 5,3,4,1,1,00 5,3,4,1,1,00 5,3,4,1,1,00 5,3,4,1,1,00 5,3,4,1,1,00 5,3,4,1,1,00 5,3,4,1,1,1,1,1,1,1,1,1,1,1,1,1,1,1,1,1,1							\$158,712.86	L																	
Downs 55,53,100 54,89,100 6,538,200 6,538,200 5,333,700 3,3,347,00 3,4,340,00 3,4,340,00 3,4,340,00 3,3,347,00 4,3,320,00 4,5,320,00 4,5,320,00 5,3,347,00																									
Dums 5,92,00 1,1,339,00 5,40,00 1,40,200 5,49,100 <th< td=""><td>raw Downs - HS</td><td></td><td>55,551.00</td><td>54,891.00</td><td>45,902.00</td><td></td><td>-</td><td></td><td>34,343.00</td><td></td><td></td><td></td><td></td><td></td><td></td><td></td><td></td><td></td><td>\$ 608,441.00</td></th<>	raw Downs - HS		55,551.00	54,891.00	45,902.00		-		34,343.00										\$ 608,441.00						
66/940.00 66/940.00 53/364.00 63/32.00 90.00 0.00 0.00 0.00 0.00 5 326/75.00 5 66/940.00 127/62.00 137/56.00 24753.00 266/75.00 266/75.00 26775.00 5 26775.00 5 2 <td>raw Downs - EHS</td> <td></td> <td>11,389.00</td> <td>5,801.00</td> <td>11,602.00</td> <td></td> <td></td> <td></td> <td>5,680.00</td> <td></td> <td></td> <td></td> <td></td> <td></td> <td></td> <td></td> <td></td> <td></td> <td>\$ 155,179.00</td>	raw Downs - EHS		11,389.00	5,801.00	11,602.00				5,680.00										\$ 155,179.00						
66.940.00 127,552.00 185,136.00 246,753.00 286,753.00 236,755.00 286,753.00 236,776.00 165,100	otal monthlyDraw Downs		66,940.00	60,692.00	57,504.00			0.00	40,023.00	0.00	0.00	0.00				00									
	mulative drawdowns		66.940.00	127.632.00	185.136.00			286 753 00	176 DO							2									

FY24 w COLA		155,179	1,470	2,030	25	30	175	250	6	0	7	2,400	2,900	36	44	376	17	334	0	0	c		0 000 7	4,800	•	31,500	43 500	onr/rt	5	0	0	0	475	655			•	1,008	0	3,623	5 003			D	ŝ	0	2.730	3 770	0110	10,800	23,200	1,424	1,424	420	580	210	060		074	280	2,074	3,334	1,370	2,000	0	0	0		161,169	38.301		
ΥTD		\$44,833.00	\$2,239.66	\$1,352.35	\$32.50	\$19.60	\$479.30	\$289.40	\$1.04	¢0.65	C0.0¢										\$0.00	\$2 807 43	04 47 4 40	6L.171,24-	\$0.00	\$31.521.12	\$22 155 DT	10.001 1444	00.04	\$40.70	-\$31.48	\$0.00	\$424.79	\$293.94	80.00	\$500.70	\$00.10	-\$464.63	\$0.00	\$6,620.36	\$4 688 09	00.03	00.00	\$0.88	-\$1.56	\$0.00	\$4.136.74	\$3 465 36	¢ 31 010 00	\$21,910.00	\$2.110,8¢	00.180,26	\$260.50	\$440.70	\$415.94	\$624.16	\$320.43	60.00	11 0004	\$552.41	\$407.04	\$2,502.39	\$1,604.17	\$3,910.58	\$0.00	\$40.00	\$0.00	\$0.00	\$122,8			
ADJ																																																																					00'0	00.0		
Encumbered											Ī																		Ī																																								00'0	00'0		
JANUARY			283.12		4.11		60.59		0.13																	4599,98		Ì					61.89							955.87							614.75		00 3000	00.6226	0607 ED	NC. 10C2		56.12		67.53		000	200		67,84		169.70						12,754,13	00.0	¢12 754	LC LITE
DECEMBER			283.12		4.11		60.59		0.13																	4599,98							61.89				1			955.87				1			614.75		3375 00	00.6226				56.12		67.53		000	2010		67,84		169.70						10,166,63	00'0	¢10 167	101'01¢
NOVEMBER			283.12		4.11		60.59		0.13																	4599,98							61.89							955.87							614.75		2236 00	00.6226				56.12		67.53		000	200		67.84		169.70						10,166,63	0.00	e10.167	int'nte
OCTOBER			283.12		4.11		60.59		0.13																	4599,98							61.89				1			955.87							614.75		3375 00	00.6246	T			56.12		67,53		000	-		67.84		169.70						10,166.63	00'0	¢10 166 63	00.00 F/014
SEPTEMBER			283.12		4.11		60.59		0.13																	4599,98							61.89							955.87							614.75		2335.00	00.6246				56.12		67.53		000			67.84		169,70						10,166,63	0,00	\$10.167	invine+
AUGUST			283.12		4.11		60.59		0.13																	4599.98							61.89							955.87							614.75		5785 00	00.00/0				56.12		67.53		000	-		67.84		169.70						12,726,63	0.00	\$12.727	
JULY			270.47		3.92		57.88		0.13																	3209.74							43.21							685.93							440,44					100	24,00	103.98		109.49	0.00					198.10	585.97	377.33					5,511,16	599,43	¢6 110 59	COLOREIGA
13			270.47		3.92		57,88		0.13														01 1715	61.1/12-		711.50					-31.48		10.24					-464.63		199.21					-1.56		7.80					00 10	24,00		103.98	109.49						198.10		542.00					-1,298,22	868.08	-6430.14	a management of
JUNE		16041.00		270.47		3.92		57.88		0.13	CT'D						T										20.02.02							39.10							624.21							440.44									109.47		75.00	00.00		950.92		395.69					00'0	5,847.25	\$5 847 25	the state of the s
MAY		11602.00		270.47		3.92		57.88		0.13	CT'0																3091.87							41.27							660.91							467.12		E70E DD	00.00/0				103.98		50.73					49.94		511.48					00'0	11,094.70	\$11.095	
APRIL		5801.00		270.47		3.92		57.88		0.13	CT10							T				0.00	2010	Ì			6967.10		000	0.00				90.36		000	200				1479.51		000	00'0				1356.22		3736 36	C7'077C				104.00		50.73		09 09	00.00		1105.33		1727.40		40.00			00'0	16,547.90	\$16.548	
MARCH		11,389.00		270.47		3.92		57.88		0.13	0110											935.81					2681.52			13.5/				37,16		200.26					553.73		10.0	10.0				220.85				217 ED	06.212		103.98		109.50		10 011	10.022				340.70					0.00	5,971.16	5 971 16	over a sta
FEBRUARY				270.47		3.92		57.88		0.13	CT-0											1871.62					6494.56			51.13		-		86,05		400.52	47.001				1369.73		0.67	10.0				980.73																15,98					0.00	11,579.29	\$11.579.29	
						T				-	T	T					T	T	T				T	T	_			- -	T	T	- -				Г	1 T	T	T					T	т	T				- -	T	T	T	T						T	T	T	T		- -								
	REVENUE 01	REVENUE 02	NUKSE SALARY	NUKSE SALAKT	NUKSE MEDICARE	NUNSE FIEDLANE	NUKSE PEKA	NURSE PERA	NURSE HEALTH	NURSE HEALTH	1 RIS DRIVED SALADY	DOU DATIVEN SALANI	2 BUS DRIVER SALARY	1 BUS DRIVER MED	2 BUS DRIVER MED	1 BUS DRIVER PERA	2 RUS DETVER DERA		I DOJ DALVEN REALIN	2 BUS DRIVER HEALTH	ADM SALARJES	ADM SALARJES	HV SALARY	Int cat and	HV SALARY	CC SALARY	CC SALARY	ADM MEDICARE	ADM MEDICADE		HV MEDICARE	HV MEDICARE	CC MEDICARE	CC MEDICARE	ADM PERA	ADM PERA	UV DED A	TA PERG	HV PEKA	CC PERA	CC PERA	ADM HEALTH	ADM HEALTH	HV HEAT TH		HV HEALTH	CC HEALTH	CC HEALTH	PROF/TECH	PROF/TECH	EDUCATION	EDUCATION	CODV MACUTATE	COFT MACHINE	COPY MACHINE	TELEPHONE	TELEPHONE	TRAVEL/REGISTRATION	TRAVEL/REGISTRATION	SIIDDI TEC	CIDBITEC	SUFFLES	UTILITES		DUES & FEES	DUES & FEES			01 TOTAL	02 TOTAL	MONTHLY TOTAL	
EHS FY23			009800.233.0110.0212.10.116.12	2/.3/1.02.2130.0110.233.008600	2/.3/1.01.2130.0221.233.006000	00000010211220001212111111111	UN8800.233.0220.0212.10.1.2.12	27.971.02.2130.0230.233.008600	27.971.01.2130.0250.233.008600	27.971.02.2130.0250.233.008600											27.971.01.3330.0110.104.008600	27.971.02.3330.0110.104.008600	27.971.01.3330.0110.400.008600	003000 001 0110 0222 C0 120 EC	2/.9/1.02.3330.0110.400.008600	27.971.01.3330.0110.403.008600	27.971.02.3330.0110.403.008600	27.971.01.3330.0221.104.008600	00800 101 1000 0225 CO 170 7C		27.971.01.3330.0221.400.008600	27.971.02.3330.0221.400.008600	27.971.01.3330.0221.403.008600	27.971.02.3330.0221.403.008600	27.971.01.3330.0230.104.008600	27.971.02.3330.0230.104.008600	37 871 81 3338 6336 408 668666	000000 007 0000 0000 0000 00 10 10 10 10 10	2/.9/1.02.3330.0230.400.008600	27.971.01.3330.0230.403.008600	27.971.02.3330.0230.403.008600	27.971.01.3330.0250.104.008600	27.971.02.3330.0250.104.008600	27 874 04 3330 0250 400 008600	00000000000000000000000000000000000000	27.971.02.3330.0250.400.008600	27.971.01.3330.0250.403.008600	27.971.02.3330.0250.403.008600	27.971.01.3330.0300.000.008600	27.971.02.3330.0300.000.008600	27.971.01.3330.0320.000.008600	27.971.02.3330.0320.000.008600		000000,000,0000,0000,10,176,12	27.971.02.3330.0330.000.008600	27.971.01.3330.0531.000.008600	27.971.02.3330.0531.000.008600	27.971.01.3330.0580.000.008600	27.971.02.3330.0580.000.008600	27 971 01 3330 0610 000 008600	009800 000 091 00 3330 0610 000 008600	000000 000 000 000 10 12 12	27.971.01.3330.0620.000.008600	27.971.02.3330.0620.000.008600	27.971.01.3330.0810.000.008600	27.971.01.3330.0810.000.008600						